

Product datasheet for RG231579

OriGene Technologies, Inc.

9620 Medical Center Drive, Ste 200 Rockville, MD 20850, US Phone: +1-888-267-4436 https://www.origene.com techsupport@origene.com EU: info-de@origene.com CN: techsupport@origene.cn

C10orf57 (TMEM254) (NM_001270373) Human Tagged ORF Clone

Product data:

Product Type: Expression Plasmids

Product Name: C10orf57 (TMEM254) (NM_001270373) Human Tagged ORF Clone

Tag: TurboGFP Symbol: C10orf57

Synonyms: bA369J21.6; C10orf57

Mammalian Cell Neomycin

Selection:

Vector: pCMV6-AC-GFP (PS100010)

E. coli Selection: Ampicillin (100 ug/mL)

ORF Nucleotide >RG231579 representing NM_001270373
Sequence: Red=Cloning site Blue=ORF Green=Tags(s)

TTTTGTAATACGACTCACTATAGGGCGGCCGGGAATTCGTCGACTGGATCCGGTACCGAGGAGATCTGCC

GCCGCGATCGCC

ATTCATGTGGGAGAGTCCTTGTATGCCATAGTATTGTGCAAA

ACGCGTACGCGGCCGCTCGAG - GFP Tag - GTTTAA

Protein Sequence: >RG231579 representing NM_001270373

Red=Cloning site Green=Tags(s)

MATAAGATYFQRGSLFWFTVITLSFGYYTWVVFWPQSIPYQNLGPLGPFTQYLVDHHHTLLCNGYWLAWL

IHVGESLYAIVLCK

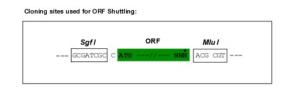
TRTRPLE - GFP Tag - V

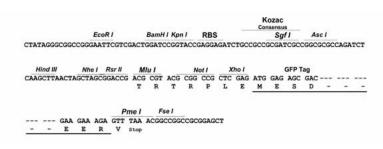
Restriction Sites: Sgfl-Mlul





Cloning Scheme:





ACCN: NM_001270373

ORF Size: 252 bp

OTI Disclaimer: The molecular sequence of this clone aligns with the gene accession number as a point of

reference only. However, individual transcript sequences of the same gene can differ through naturally occurring variations (e.g. polymorphisms), each with its own valid existence. This clone is substantially in agreement with the reference, but a complete review of all prevailing

variants is recommended prior to use. More info

OTI Annotation: This clone was engineered to express the complete ORF with an expression tag. Expression

varies depending on the nature of the gene.

Components: The ORF clone is ion-exchange column purified and shipped in a 2D barcoded Matrix tube

containing 10ug of transfection-ready, dried plasmid DNA (reconstitute with 100 ul of water).

Reconstitution Method: 1. Centrifuge at 5,000xg for 5min.

2. Carefully open the tube and add 100ul of sterile water to dissolve the DNA.

3. Close the tube and incubate for 10 minutes at room temperature.

4. Briefly vortex the tube and then do a quick spin (less than 5000xg) to concentrate the liquid

at the bottom.

5. Store the suspended plasmid at -20°C. The DNA is stable for at least one year from date of

shipping when stored at -20°C.

RefSeq: <u>NM 001270373.1, NP 001257302.1</u>

RefSeq Size: 2131 bp



 RefSeq ORF:
 255 bp

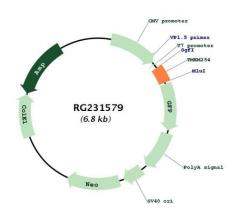
 Locus ID:
 80195

 UniProt ID:
 Q8TBM7

 Cytogenetics:
 10q22.3

Protein Families: Druggable Genome, Transmembrane

Product images:



Circular map for RG231579