

Product datasheet for RG229611

BEX2 (NM 001168400) Human Tagged ORF Clone

Product data:

Product Type: Expression Plasmids

Product Name: BEX2 (NM_001168400) Human Tagged ORF Clone

Tag: TurboGFP

Symbol: BEX2

Synonyms: BEX1; DJ79P11.1

Mammalian Cell Neomycin

Selection:

Vector: pCMV6-AC-GFP (PS100010)

E. coli Selection: Ampicillin (100 ug/mL)

ORF Nucleotide >RG229611 representing NM_001168400 Sequence: Red=Cloning site Blue=ORF Green=Tags(s)

TTTTGTAATACGACTCACTATAGGGCGGCCGGGAATTCGTCGACTGGATCCGGTACCGAGGAGATCTGCC

GCCGCGATCGCC

ACGCGTACGCGGCCGCTCGAG - GFP Tag - GTTTAA

Protein Sequence: >RG229611 representing NM_001168400

Red=Cloning site Green=Tags(s)

MQKMVCGAKCCGDAPHVENREEETARIGPGVMESKEERALNNLIVENVNQENDEKDEKEQVANKGEPLAL PLNVSEYCVPRGNRRRFRVRQPILQYRWDIMHRLGEPQARMREENMERIGEEVRQLMEKLREKQLSHSLR

AVSTDPPHHDHHDEFCLMP

TRTRPLE - GFP Tag - V

Restriction Sites: Sgfl-Mlul



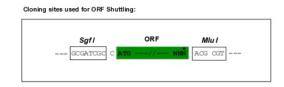
OriGene Technologies, Inc. 9620 Medical Center Drive, Ste 200

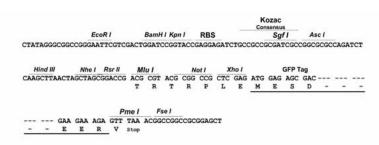
CN: techsupport@origene.cn

Rockville, MD 20850, US Phone: +1-888-267-4436 https://www.origene.com techsupport@origene.com EU: info-de@origene.com

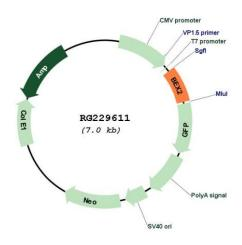


Cloning Scheme:





Plasmid Map:



ACCN: NM 001168400

ORF Size: 477 bp

OTI Disclaimer: The molecular sequence of this clone aligns with the gene accession number as a point of

reference only. However, individual transcript sequences of the same gene can differ through naturally occurring variations (e.g. polymorphisms), each with its own valid existence. This clone is substantially in agreement with the reference, but a complete review of all prevailing

variants is recommended prior to use. More info

OTI Annotation: This clone was engineered to express the complete ORF with an expression tag. Expression

varies depending on the nature of the gene.

BEX2 (NM_001168400) Human Tagged ORF Clone - RG229611

Components: The ORF clone is ion-exchange column purified and shipped in a 2D barcoded Matrix tube

containing 10ug of transfection-ready, dried plasmid DNA (reconstitute with 100 ul of water).

Reconstitution Method: 1. Centrifuge at 5,000xg for 5min.

2. Carefully open the tube and add 100ul of sterile water to dissolve the DNA.

3. Close the tube and incubate for 10 minutes at room temperature.

4. Briefly vortex the tube and then do a quick spin (less than 5000xg) to concentrate the liquid

at the bottom.

5. Store the suspended plasmid at -20°C. The DNA is stable for at least one year from date of

shipping when stored at -20°C.

RefSeq: <u>NM 001168400.2</u>

RefSeq Size: 1097 bp
RefSeq ORF: 480 bp
Locus ID: 84707
UniProt ID: Q9BXY8
Cytogenetics: Xq22.2

Gene Summary: This gene belongs to the brain expressed X-linked gene family. The encoded protein interacts

with the transcription factor LIM domain only 2 in a DNA-binding complex that recognizes the

E-box element and promotes transcription. This gene has been found to be a tumor suppressor that is silenced in human glioma. In breast cancer cells, this gene product modulates apoptosis in response to estrogen and tamoxifen, and enhances the anti-

proliferative effect of tamoxifen. Multiple transcript variants encoding different isoforms have

been found for this gene. [provided by RefSeq, Dec 2009]