

Product datasheet for RG229565

EU: info-de@origene.com CN: techsupport@origene.cn

OriGene Technologies, Inc. 9620 Medical Center Drive, Ste 200

Rockville, MD 20850, US Phone: +1-888-267-4436 https://www.origene.com techsupport@origene.com

Product data:

Product Type: Expression Plasmids

Product Name: PAFAH1B2 (NM 001184748) Human Tagged ORF Clone

PAFAH1B2 (NM 001184748) Human Tagged ORF Clone

Tag: TurboGFP

Symbol: PAFAH1B2

Synonyms: HEL-S-303

Mammalian Cell Neomycin

Selection:

Vector: pCMV6-AC-GFP (PS100010)

E. coli Selection: Ampicillin (100 ug/mL)

ORF Nucleotide >RG229565 representing NM_001184748
Sequence: Red=Cloning site Blue=ORF Green=Tags(s)

TTTTGTAATACGACTCACTATAGGGCGGCCGGGAATTCGTCGACTGGATCCGGTACCGAGGAGATCTGCC

GCCGCGATCGCC

ATGAGCCAAGGAGACTCAAACCCAGCAGCTATTCCGCATGCAGCAGAAGATATTCAAGGAGATGACCGATGATGTCTCAGCACACAACAGATTTGTTTTGGACTGTAAAGACAAAGAGCCTGATGTACTGTTCGTGGGAGACTCCATGGTGCAGTTAATGCAGCAATATGAGATATGGCGAGAGCTTTTTTCCCCACTTCATGCACTGAATTTTGGAATTGGGGGAGATACAACAAGACATGTTTTGTGGAGACTAAAGAATGGAGAACTGGAGAATATTAAGCCTAAGGTCATTGTTGTCTGGGTAGGAACAAATAACCACGAAAATACAGCAGAAGAAGTAGCAGGTGG

GATCGAGGCCATTGTACAACTTATCAACACAAGGCAGCCACAGGCG

ACGCGTACGCGGCCGCTCGAG - GFP Tag - GTTTAA

Protein Sequence: >RG229565 representing NM_001184748

Red=Cloning site Green=Tags(s)

MSQGDSNPAAIPHAAEDIQGDDRWMSQHNRFVLDCKDKEPDVLFVGDSMVQLMQQYEIWRELFSPLHALN

FGIGGDTTRHVLWRLKNGELENIKPKVIVVWVGTNNHENTAEEVAGGIEAIVQLINTRQPQA

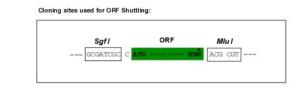
TRTRPLE - GFP Tag - V

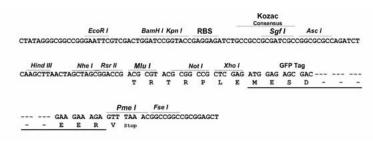
Restriction Sites: Sgfl-Mlul



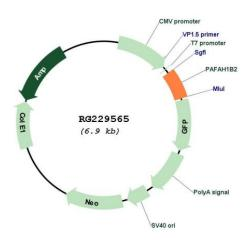


Cloning Scheme:





Plasmid Map:



ACCN: NM_001184748

ORF Size: 396 bp

OTI Disclaimer: The molecular sequence of this clone aligns with the gene accession number as a point of

reference only. However, individual transcript sequences of the same gene can differ through naturally occurring variations (e.g. polymorphisms), each with its own valid existence. This clone is substantially in agreement with the reference, but a complete review of all prevailing

variants is recommended prior to use. More info



PAFAH1B2 (NM_001184748) Human Tagged ORF Clone - RG229565

OTI Annotation: This clone was engineered to express the complete ORF with an expression tag. Expression

varies depending on the nature of the gene.

Components: The ORF clone is ion-exchange column purified and shipped in a 2D barcoded Matrix tube

containing 10ug of transfection-ready, dried plasmid DNA (reconstitute with 100 ul of water).

Reconstitution Method: 1. Centrifuge at 5,000xg for 5min.

2. Carefully open the tube and add 100ul of sterile water to dissolve the DNA.

3. Close the tube and incubate for 10 minutes at room temperature.

4. Briefly vortex the tube and then do a quick spin (less than 5000xg) to concentrate the liquid

at the bottom.

5. Store the suspended plasmid at -20°C. The DNA is stable for at least one year from date of

shipping when stored at -20°C.

RefSeq: <u>NM 001184748.1</u>, <u>NP 001171677.1</u>

 RefSeq Size:
 2537 bp

 RefSeq ORF:
 399 bp

 Locus ID:
 5049

 UniProt ID:
 P68402

 Cytogenetics:
 11q23.3

Protein Pathways: Ether lipid metabolism, Metabolic pathways

Gene Summary: Platelet-activating factor acetylhydrolase (PAFAH) inactivates platelet-activating factor (PAF)

into acetate and LYSO-PAF. This gene encodes the beta subunit of PAFAH, the other subunits are alpha and gamma. Multiple alternatively spliced transcript variants have been described

for this gene. [provided by RefSeq, Jan 2014]