

Product datasheet for RG229540

CDK1 (NM 001170406) Human Tagged ORF Clone

Product data:

Product Type: Expression Plasmids

Product Name: CDK1 (NM_001170406) Human Tagged ORF Clone

Tag: TurboGFP

Symbol: CDK1

Synonyms: CDC2; CDC28A; P34CDC2

Mammalian Cell Neomycin

Selection:

Vector: pCMV6-AC-GFP (PS100010)

E. coli Selection: Ampicillin (100 ug/mL)

ORF Nucleotide >RG229540 representing NM_001170406
Sequence: Red=Cloning site Blue=ORF Green=Tags(s)

TTTTGTAATACGACTCACTATAGGGCGGCCGGGAATTCGTCGACTGGATCCGGTACCGAGGAGATCTGCC

GCCGCGATCGCC

TCCCTCCTGGTCAGTACATGGATTCTTCACTTGTTAAGGTAAAAGCT

ACGCGTACGCGGCCGCTCGAG - GFP Tag - GTTTAA

Protein Sequence: >RG229540 representing NM_001170406

Red=Cloning site Green=Tags(s)

MEDYTKIEKIGEGTYGVVYKGRHKTTGQVVAMKKIRLESEEEGVPSTAIREISLLKELRHPNIVSLQDVL

MQDSRLYLIFEFLSMDLKKYLDSIPPGQYMDSSLVKVKA

TRTRPLE - GFP Tag - V

Restriction Sites: Sgfl-Mlul



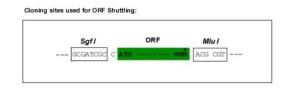
OriGene Technologies, Inc. 9620 Medical Center Drive, Ste 200

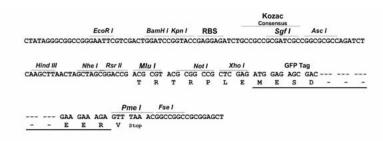
CN: techsupport@origene.cn

Rockville, MD 20850, US Phone: +1-888-267-4436 https://www.origene.com techsupport@origene.com EU: info-de@origene.com

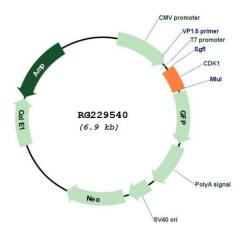


Cloning Scheme:





Plasmid Map:



ACCN: NM_001170406

ORF Size: 327 bp

OTI Disclaimer: The molecular sequence of this clone aligns with the gene accession number as a point of

reference only. However, individual transcript sequences of the same gene can differ through naturally occurring variations (e.g. polymorphisms), each with its own valid existence. This clone is substantially in agreement with the reference, but a complete review of all prevailing

variants is recommended prior to use. More info

CDK1 (NM_001170406) Human Tagged ORF Clone - RG229540

OTI Annotation: This clone was engineered to express the complete ORF with an expression tag. Expression

varies depending on the nature of the gene.

Components: The ORF clone is ion-exchange column purified and shipped in a 2D barcoded Matrix tube

containing 10ug of transfection-ready, dried plasmid DNA (reconstitute with 100 ul of water).

Reconstitution Method: 1. Centrifuge at 5,000xg for 5min.

2. Carefully open the tube and add 100ul of sterile water to dissolve the DNA.

3. Close the tube and incubate for 10 minutes at room temperature.

4. Briefly vortex the tube and then do a quick spin (less than 5000xg) to concentrate the liquid

at the bottom.

5. Store the suspended plasmid at -20°C. The DNA is stable for at least one year from date of

shipping when stored at -20°C.

RefSeq: <u>NM 001170406.1</u>, <u>NP 001163877.1</u>

RefSeq Size:1754 bpRefSeq ORF:330 bpLocus ID:983

Cytogenetics: 10q21.2

Protein Families: Druggable Genome, Protein Kinase, Stem cell - Pluripotency

Protein Pathways: Cell cycle, Gap junction, Oocyte meiosis, p53 signaling pathway, Progesterone-mediated

oocyte maturation

Gene Summary: The protein encoded by this gene is a member of the Ser/Thr protein kinase family. This

protein is a catalytic subunit of the highly conserved protein kinase complex known as M-phase promoting factor (MPF), which is essential for G1/S and G2/M phase transitions of eukaryotic cell cycle. Mitotic cyclins stably associate with this protein and function as regulatory subunits. The kinase activity of this protein is controlled by cyclin accumulation and destruction through the cell cycle. The phosphorylation and dephosphorylation of this protein also play important regulatory roles in cell cycle control. Alternatively spliced

transcript variants encoding different isoforms have been found for this gene. [provided by

RefSeg, Mar 2009]