

Product datasheet for RG229535

FNDC5 (NM 001171940) Human Tagged ORF Clone

Product data:

Product Type: Expression Plasmids

Product Name: FNDC5 (NM 001171940) Human Tagged ORF Clone

Tag: TurboGFP

Symbol: FNDC5

Synonyms: FRCP2; irisin

Mammalian Cell Neomycin

Selection:

Vector: pCMV6-AC-GFP (PS100010)

E. coli Selection: Ampicillin (100 ug/mL)

ORF Nucleotide >RG229535 representing NM_001171940
Sequence: Red=Cloning site Blue=ORF Green=Tags(s)

TTTTGTAATACGACTCACTATAGGGCGGCCGGGAATTCGTCGACTGGATCCGGTACCGAGGAGATCTGCC

GCCGCGATCGCC

TTGCCCTCTTCTGCCGCCAGTATGACATCATTGAAGCG

ACGCGTACGCGGCCGCTCGAG - GFP Tag - GTTTAA

Protein Sequence: >RG229535 representing NM_001171940

Red=Cloning site Green=Tags(s)

MLRFIQEVNTTTRSCALWDLEEDTEYIVHVQAISIQGQSPASEPVLFKTPREAEKMASKNKDEVTMKEMG

RNQQLRTGEVLIIVVVLFMWAGVIALFCRQYDIIEA

TRTRPLE - GFP Tag - V

Restriction Sites: Sgfl-Mlul



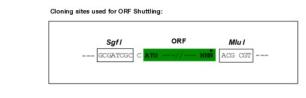
OriGene Technologies, Inc. 9620 Medical Center Drive, Ste 200

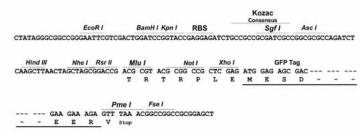
CN: techsupport@origene.cn

Rockville, MD 20850, US Phone: +1-888-267-4436 https://www.origene.com techsupport@origene.com EU: info-de@origene.com

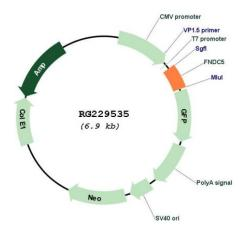


Cloning Scheme:





Plasmid Map:



ACCN: NM_001171940

ORF Size: 543 bp

OTI Disclaimer: The molecular sequence of this clone aligns with the gene accession number as a point of

reference only. However, individual transcript sequences of the same gene can differ through naturally occurring variations (e.g. polymorphisms), each with its own valid existence. This clone is substantially in agreement with the reference, but a complete review of all prevailing

variants is recommended prior to use. More info



FNDC5 (NM_001171940) Human Tagged ORF Clone - RG229535

OTI Annotation: This clone was engineered to express the complete ORF with an expression tag. Expression

varies depending on the nature of the gene.

Components: The ORF clone is ion-exchange column purified and shipped in a 2D barcoded Matrix tube

containing 10ug of transfection-ready, dried plasmid DNA (reconstitute with 100 ul of water).

Reconstitution Method: 1. Centrifuge at 5,000xg for 5min.

2. Carefully open the tube and add 100ul of sterile water to dissolve the DNA.

3. Close the tube and incubate for 10 minutes at room temperature.

4. Briefly vortex the tube and then do a quick spin (less than 5000xg) to concentrate the liquid

at the bottom.

5. Store the suspended plasmid at -20°C. The DNA is stable for at least one year from date of

shipping when stored at -20°C.

RefSeq: <u>NM 001171940.1</u>, <u>NP 001165411.2</u>

RefSeq Size: 2099 bp
RefSeq ORF: 546 bp
Locus ID: 252995
UniProt ID: Q8NAU1
Cytogenetics: 1p35.1

Protein Families: Transmembrane

Gene Summary: This gene encodes a secreted protein that is released from muscle cells during exercise. The

encoded protein may participate in the development of brown fat. Translation of the

precursor protein initiates at a non-AUG start codon at a position that is conserved as an AUG start codon in other organisms. Alternative splicing results in multiple transcript variants.

[provided by RefSeq, Jun 2013]