

Product datasheet for RG228749

OriGene Technologies, Inc.

9620 Medical Center Drive, Ste 200 Rockville, MD 20850, US Phone: +1-888-267-4436 https://www.origene.com techsupport@origene.com EU: info-de@origene.com CN: techsupport@origene.cn

ARP10 (APOBEC3H) (NM_001166002) Human Tagged ORF Clone

Product data:

Product Type: Expression Plasmids

Product Name: ARP10 (APOBEC3H) (NM_001166002) Human Tagged ORF Clone

Tag: TurboGFP Symbol: APOBEC3H

Synonyms: A3H; ARP-10; ARP10

Mammalian Cell

Selection:

Neomycin

Vector: pCMV6-AC-GFP (PS100010)

E. coli Selection: Ampicillin (100 ug/mL)

ORF Nucleotide >RG228749 representing NM_001166002
Sequence: Red=Cloning site Blue=ORF Green=Tags(s)

TTTTGTAATACGACTCACTATAGGGCGGCCGGGAATTCGTCGACTGGATCCGGTACCGAGGAGATCTGCC

GCCGCGATCGCC

ATGGCTCTGTTAACAGCCGAAACATTCCGCTTACAGTTTAACAACAAGCGCCCCCTCAGAAGGCCTTACT
ACCCGAGGAAGGCCCTCTTGTGTTACCAGCTGACGCCGCAGAATGGCTCCACGCCCACGAGAGGCTACTT
TGAAAACAAGAAAAAAGTGCCATGCAGAAAATTTGCTTTATTAACGAGATCAAGTCCATGGGACTGGACGAA
ACGCAGTGCTACCAAGTCACCTGTTACCTCACGTGGAGCCCCTGCTCCTCTGTGCCTGGGAGCTGGTTG
ACTTCATCAAGGCTCACGACCATCTGAACCTGGGCATCTTCGCCTCCGCCTGTACTACCACTGGTGCAA
GCCCCAGCAGAAGGGGCTGCGGCTTCTGTTGTGGATCCCAGGTCCCGGTTGAGCTTCCCAGAG
TTTGCTGACTGCTGGGAAAACTTTGTGGACCACGAGAAACCGCTTTCCTTCAACCCCTATAAGATGTTAG

AGGAGCTAGATAAAAACAGTCGAGCCATAAAGCGACGGCTTGAGAGGATAAAGTCC

ACGCGTACGCGGCCGCTCGAG - GFP Tag - GTTTAA

Protein Sequence: >RG228749 representing NM_001166002

Red=Cloning site Green=Tags(s)

MALLTAETFRLQFNNKRRLRRPYYPRKALLCYQLTPQNGSTPTRGYFENKKKCHAEICFINEIKSMGLDE TQCYQVTCYLTWSPCSSCAWELVDFIKAHDHLNLGIFASRLYYHWCKPQQKGLRLLCGSQVPVEVMGFPE

 ${\tt FADCWENFVDHEKPLSFNPYKMLEELDKNSRAIKRRLERIKS}$

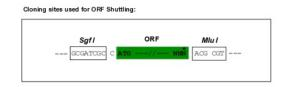
TRTRPLE - GFP Tag - V

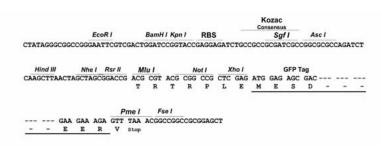
Restriction Sites: Sgfl-Mlul



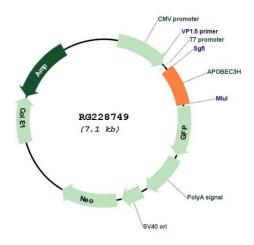


Cloning Scheme:





Plasmid Map:



ACCN: NM_001166002

ORF Size: 546 bp

OTI Disclaimer: The molecular sequence of this clone aligns with the gene accession number as a point of

reference only. However, individual transcript sequences of the same gene can differ through naturally occurring variations (e.g. polymorphisms), each with its own valid existence. This clone is substantially in agreement with the reference, but a complete review of all prevailing

variants is recommended prior to use. More info

OTI Annotation: This clone was engineered to express the complete ORF with an expression tag. Expression

varies depending on the nature of the gene.



ARP10 (APOBEC3H) (NM_001166002) Human Tagged ORF Clone - RG228749

Components: The ORF clone is ion-exchange column purified and shipped in a 2D barcoded Matrix tube

containing 10ug of transfection-ready, dried plasmid DNA (reconstitute with 100 ul of water).

Reconstitution Method: 1. Centrifuge at 5,000xg for 5min.

2. Carefully open the tube and add 100ul of sterile water to dissolve the DNA.

3. Close the tube and incubate for 10 minutes at room temperature.

4. Briefly vortex the tube and then do a quick spin (less than 5000xg) to concentrate the liquid

at the bottom.

5. Store the suspended plasmid at -20°C. The DNA is stable for at least one year from date of

shipping when stored at -20°C.

RefSeq: <u>NM 001166002.3</u>

RefSeq Size: 1067 bp
RefSeq ORF: 549 bp
Locus ID: 164668
UniProt ID: Q6NTF7
Cytogenetics: 22q13.1

Gene Summary: This gene encodes a member of the apolipoprotein B mRNA-editing enzyme catalytic

polypeptide 3 family of proteins. The encoded protein is a cytidine deaminase that has antiretroviral activity by generating lethal hypermutations in viral genomes. Polymorphisms and alternative splicing in this gene influence its antiretroviral activity and are associated with

increased resistence to human immunodeficiency virus type 1 infection in certain

populations. Alternative splicing results in multiple transcript variants. [provided by RefSeq,

Oct 2009]