

Product datasheet for RG228093

SCOC (NM 001153484) Human Tagged ORF Clone

Product data:

Product Type: Expression Plasmids

Product Name: SCOC (NM_001153484) Human Tagged ORF Clone

Tag: TurboGFP

Symbol: SCOC

Synonyms: HRIHFB2072; SCOCO; UNC-69

Mammalian Cell Neomycin

Selection:

Vector: pCMV6-AC-GFP (PS100010)

E. coli Selection: Ampicillin (100 ug/mL)

ORF Nucleotide >RG228093 representing NM_001153484
Sequence: Red=Cloning site Blue=ORF Green=Tags(s)

TTTTGTAATACGACTCACTATAGGGCGGCCGGGAATTCGTCGACTGGATCCGGTACCGAGGAGATCTGCC

GCCGCGATCGCC

ACGCGTACGCGGCCGCTCGAG - GFP Tag - GTTTAA

Protein Sequence: >RG228093 representing NM_001153484

Red=Cloning site Green=Tags(s)

MRRRVFSSQDWRASGWDGMGFFSRRTFCGRSGRSCRGQLVQVSRPEVSAGSLLLPAPQAEDHSSRILYPR PKSLLPKMMNADMDAVDAENQVELEEKTRLINQVLELQHTLEDLSARVDAVKEENLKLKSENQVLGQYIE

NLMSASSVFQTTDTKSKRK

TRTRPLE - GFP Tag - V

Restriction Sites: Sgfl-Mlul



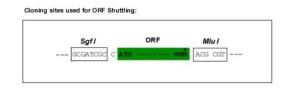
OriGene Technologies, Inc. 9620 Medical Center Drive, Ste 200

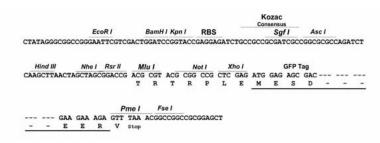
CN: techsupport@origene.cn

Rockville, MD 20850, US Phone: +1-888-267-4436 https://www.origene.com techsupport@origene.com EU: info-de@origene.com

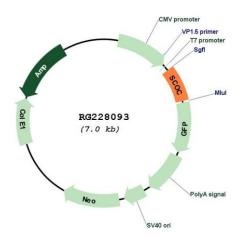


Cloning Scheme:





Plasmid Map:



ACCN: NM 001153484

ORF Size: 477 bp

OTI Disclaimer: The molecular sequence of this clone aligns with the gene accession number as a point of

reference only. However, individual transcript sequences of the same gene can differ through naturally occurring variations (e.g. polymorphisms), each with its own valid existence. This clone is substantially in agreement with the reference, but a complete review of all prevailing

variants is recommended prior to use. More info

OTI Annotation: This clone was engineered to express the complete ORF with an expression tag. Expression

varies depending on the nature of the gene.

SCOC (NM_001153484) Human Tagged ORF Clone - RG228093

Components: The ORF clone is ion-exchange column purified and shipped in a 2D barcoded Matrix tube

containing 10ug of transfection-ready, dried plasmid DNA (reconstitute with 100 ul of water).

Reconstitution Method: 1. Centrifuge at 5,000xg for 5min.

2. Carefully open the tube and add 100ul of sterile water to dissolve the DNA.

3. Close the tube and incubate for 10 minutes at room temperature.

4. Briefly vortex the tube and then do a quick spin (less than 5000xg) to concentrate the liquid

at the bottom.

5. Store the suspended plasmid at -20°C. The DNA is stable for at least one year from date of

shipping when stored at -20°C.

RefSeq: <u>NM 001153484.1</u>, <u>NP 001146956.1</u>

RefSeq Size: 1969 bp
RefSeq ORF: 249 bp
Locus ID: 60592
UniProt ID: Q9UIL1
Cytogenetics: 4q31.1

Gene Summary: This gene encodes a short coiled-coiled domain-containing protein that localizes to the Golgi

apparatus. The encoded protein interacts with ADP-ribosylation factor-like proteins.

Pseudogenes of this gene are found on chromosomes 1 and 14. Alternative splicing results in

multiple transcript variants. [provided by RefSeq, Apr 2009]