

Product datasheet for RG227235

9620 Medical Center Drive, Ste 200 Rockville, MD 20850, US Phone: +1-888-267-4436 https://www.origene.com techsupport@origene.com EU: info-de@origene.com CN: techsupport@origene.cn

OriGene Technologies, Inc.

FXYD3 (NM 001136011) Human Tagged ORF Clone

Product data:

Product Type: Expression Plasmids

Product Name: FXYD3 (NM_001136011) Human Tagged ORF Clone

Tag: TurboGFP

Symbol: FXYD3

Synonyms: MAT8; PLML

Mammalian Cell

Selection:

Vector:

pCMV6-AC-GFP (PS100010)

E. coli Selection: Ampicillin (100 ug/mL)

ORF Nucleotide >RG227235 representing NM_001136011
Sequence: Red=Cloning site Blue=ORF Green=Tags(s)

Neomycin

TTTTGTAATACGACTCACTATAGGGCGGCCGGGAATTCGTCGACTGGATCCGGTACCGAGGAGATCTGCC

GCCGCGATCGCC

ATGCAGAAGGTGACCCTGGGCCTGCTTGTGTTCCTGGCAGGCTTTCCTGTCCTGGACGCCAATGACCTAG
AAGATAAAAACAGTCCTTTCTACTATGACTGGCACAGCCTCCAGGTTGGCGGGCTCATCTGCGCTGGGGT
TCTGTGCGCCATGGGCATCATCATCATCATGAGTGCAAAATGCAAATGCAAGTTTGGCCAGAAGTCCGGT

CACCATCCAGGGGAGACTCCACCTCTCATCACCCCAGGCTCAGCCCAAAGC

ACGCGTACGCGGCCGCTCGAG - GFP Tag - GTTTAA

Protein Sequence: >RG227235 representing NM_001136011

Red=Cloning site Green=Tags(s)

MQKVTLGLLVFLAGFPVLDANDLEDKNSPFYYDWHSLQVGGLICAGVLCAMGIIIVMSAKCKCKFGQKSG

HHPGETPPLITPGSAQS

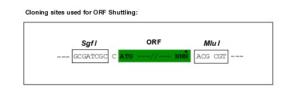
TRTRPLE - GFP Tag - V

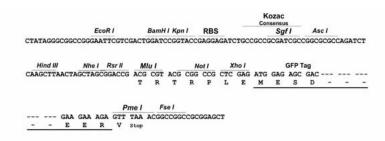
Restriction Sites: Sgfl-Mlul



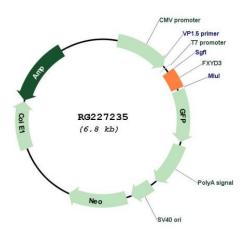


Cloning Scheme:





Plasmid Map:



ACCN: NM_001136011

ORF Size: 261 bp

OTI Disclaimer: The molecular sequence of this clone aligns with the gene accession number as a point of

reference only. However, individual transcript sequences of the same gene can differ through naturally occurring variations (e.g. polymorphisms), each with its own valid existence. This clone is substantially in agreement with the reference, but a complete review of all prevailing

variants is recommended prior to use. More info



FXYD3 (NM_001136011) Human Tagged ORF Clone - RG227235

OTI Annotation: This clone was engineered to express the complete ORF with an expression tag. Expression

varies depending on the nature of the gene.

Components: The ORF clone is ion-exchange column purified and shipped in a 2D barcoded Matrix tube

containing 10ug of transfection-ready, dried plasmid DNA (reconstitute with 100 ul of water).

Reconstitution Method: 1. Centrifuge at 5,000xg for 5min.

2. Carefully open the tube and add 100ul of sterile water to dissolve the DNA.

3. Close the tube and incubate for 10 minutes at room temperature.

4. Briefly vortex the tube and then do a quick spin (less than 5000xg) to concentrate the liquid

at the bottom.

5. Store the suspended plasmid at -20°C. The DNA is stable for at least one year from date of

shipping when stored at -20°C.

RefSeq: <u>NM 001136011.2</u>

 RefSeq Size:
 1466 bp

 RefSeq ORF:
 264 bp

 Locus ID:
 5349

 UniProt ID:
 Q14802

 Cytogenetics:
 19q13.12

Protein Families: Ion Channels: Other, Transmembrane

Gene Summary: This gene belongs to a small family of FXYD-domain containing regulators of Na+/K+ ATPases

which share a 35-amino acid signature sequence domain, beginning with the sequence PFXYD, and containing 7 invariant and 6 highly conserved amino acids. This gene encodes a cell membrane protein that may regulate the function of ion-pumps and ion-channels. This gene may also play a role in tumor progression. Alternative splicing results in multiple transcript

variants encoding distinct isoforms.[provided by RefSeq, Oct 2008]