

Product datasheet for RG226407

NFAT5 (NM_001113178) Human Tagged ORF Clone

Product data:

Product Type: Expression Plasmids

Product Name: NFAT5 (NM_001113178) Human Tagged ORF Clone

Tag: TurboGFP

Symbol: NFAT5

Synonyms: NF-AT5; NFATL1; NFATZ; OREBP; TONEBP

Mammalian Cell

Selection:

Neomycin


Vector: pCMV6-AC-GFP (PS100010)

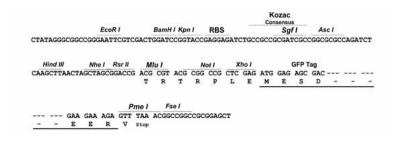
E. coli Selection: Ampicillin (100 ug/mL)

Restriction Sites: Sgfl-Mlul

Cloning Scheme:

Cloning sites used for ORF Shuttling:





ACCN: NM_001113178

ORF Size: 4644 bp



OriGene Technologies, Inc. 9620 Medical Center Drive, Ste 200

CN: techsupport@origene.cn

Rockville, MD 20850, US Phone: +1-888-267-4436 https://www.origene.com techsupport@origene.com EU: info-de@origene.com

NFAT5 (NM_001113178) Human Tagged ORF Clone - RG226407

OTI Disclaimer: The molecular sequence of this clone aligns with the gene accession number as a point of

reference only. However, individual transcript sequences of the same gene can differ through naturally occurring variations (e.g. polymorphisms), each with its own valid existence. This clone is substantially in agreement with the reference, but a complete review of all prevailing

variants is recommended prior to use. More info

OTI Annotation: This clone was engineered to express the complete ORF with an expression tag. Expression

varies depending on the nature of the gene.

Components: The ORF clone is ion-exchange column purified and shipped in a 2D barcoded Matrix tube

containing 10ug of transfection-ready, dried plasmid DNA (reconstitute with 100 ul of water).

Reconstitution Method: 1. Centrifuge at 5,000xg for 5min.

2. Carefully open the tube and add 100ul of sterile water to dissolve the DNA.

3. Close the tube and incubate for 10 minutes at room temperature.

4. Briefly vortex the tube and then do a quick spin (less than 5000xg) to concentrate the liquid

at the bottom.

5. Store the suspended plasmid at -20°C. The DNA is stable for at least one year from date of

shipping when stored at -20°C.

RefSeq: <u>NM 001113178.3</u>

 RefSeq Size:
 14174 bp

 RefSeq ORF:
 4647 bp

 Locus ID:
 10725

 UniProt ID:
 094916

Cytogenetics:

Protein Families: Druggable Genome, Transcription Factors

16q22.1

Protein Pathways: Axon guidance, B cell receptor signaling pathway, Natural killer cell mediated cytotoxicity, T

cell receptor signaling pathway, VEGF signaling pathway, Wnt signaling pathway

Gene Summary: The product of this gene is a member of the nuclear factors of activated T cells family of

transcription factors. Proteins belonging to this family play a central role in inducible gene transcription during the immune response. This protein regulates gene expression induced by osmotic stress in mammalian cells. Unlike monomeric members of this protein family, this

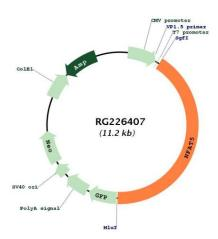
protein exists as a homodimer and forms stable dimers with DNA elements. Multiple

transcript variants encoding different isoforms have been found for this gene. [provided by

RefSeq, Jul 2008]



Product images:



Circular map for RG226407