

Product datasheet for RG225377

CISH (NM_013324) Human Tagged ORF Clone

Product data:

Product Type: Expression Plasmids

Product Name: CISH (NM_013324) Human Tagged ORF Clone

Tag: TurboGFP

Symbol: CISH

Synonyms: BACTS2; CIS; CIS-1; G18; SOCS

Neomycin

Mammalian Cell

Selection:

Vector:


pCMV6-AC-GFP (PS100010)

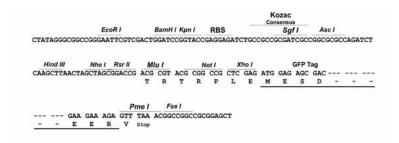
E. coli Selection: Ampicillin (100 ug/mL)

Restriction Sites: Sgfl-Mlul

Cloning Scheme:

Cloning sites used for ORF Shuttling:





ACCN: NM_013324

ORF Size: 825 bp



OriGene Technologies, Inc. 9620 Medical Center Drive, Ste 200

CN: techsupport@origene.cn

Rockville, MD 20850, US Phone: +1-888-267-4436 https://www.origene.com techsupport@origene.com EU: info-de@origene.com

CISH (NM_013324) Human Tagged ORF Clone - RG225377

OTI Disclaimer: The molecular sequence of this clone aligns with the gene accession number as a point of

reference only. However, individual transcript sequences of the same gene can differ through naturally occurring variations (e.g. polymorphisms), each with its own valid existence. This clone is substantially in agreement with the reference, but a complete review of all prevailing

variants is recommended prior to use. More info

OTI Annotation: This clone was engineered to express the complete ORF with an expression tag. Expression

varies depending on the nature of the gene.

Components: The ORF clone is ion-exchange column purified and shipped in a 2D barcoded Matrix tube

containing 10ug of transfection-ready, dried plasmid DNA (reconstitute with 100 ul of water).

Reconstitution Method: 1. Centrifuge at 5,000xg for 5min.

2. Carefully open the tube and add 100ul of sterile water to dissolve the DNA.

3. Close the tube and incubate for 10 minutes at room temperature.

4. Briefly vortex the tube and then do a quick spin (less than 5000xg) to concentrate the liquid

at the bottom.

5. Store the suspended plasmid at -20°C. The DNA is stable for at least one year from date of

shipping when stored at -20°C.

RefSeq: <u>NM 013324.5, NP 037456.5</u>

RefSeq Size:2285 bpRefSeq ORF:828 bpLocus ID:1154

UniProt ID:Q9NSE2Cytogenetics:3p21.2

Domains: SH2, SOCS

Protein Families: Druggable Genome

Protein Pathways: Jak-STAT signaling pathway

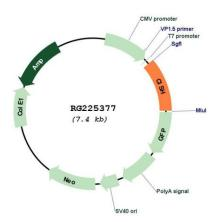
Gene Summary: The protein encoded by this gene contains a SH2 domain and a SOCS box domain. The

protein thus belongs to the cytokine-induced STAT inhibitor (CIS), also known as suppressor of cytokine signaling (SOCS) or STAT-induced STAT inhibitor (SSI), protein family. CIS family members are known to be cytokine-inducible negative regulators of cytokine signaling. The expression of this gene can be induced by IL2, IL3, GM-CSF and EPO in hematopoietic cells. Proteasome-mediated degradation of this protein has been shown to be involved in the inactivation of the erythropoietin receptor. Multiple transcript variants encoding different

isoforms have been found for this gene. [provided by RefSeq, Aug 2008]



Product images:



Circular map for RG225377