

Product datasheet for RG225346

Froduct datasifeet for Rd225540

GJB6 (NM 001110220) Human Tagged ORF Clone

Product data:

Product Type: Expression Plasmids

Product Name: GJB6 (NM_001110220) Human Tagged ORF Clone

Tag: TurboGFP

Symbol: GJB6

Synonyms: CX30; DFNA3; DFNA3B; DFNB1B; ECTD2; ED2; EDH; HED; HED2

Mammalian Cell

Selection:

Neomycin

Vector: pCMV6-AC-GFP (PS100010)

E. coli Selection: Ampicillin (100 ug/mL)

ORF Nucleotide >RG225346 representing NM_001110220
Sequence: Red=Cloning site Blue=ORF Green=Tags(s)

TTTTGTAATACGACTCACTATAGGGCGGCCGGGAATTCGTCGACTGGATCCGGTACCGAGGAGATCTGCC

GCCGCGATCGCC

AGGTTTCCCAAGC

ACGCGTACGCGGCCGCTCGAG - GFP Tag - GTTTAA



OriGene Technologies, Inc. 9620 Medical Center Drive, Ste 200

CN: techsupport@origene.cn

Rockville, MD 20850, US Phone: +1-888-267-4436 https://www.origene.com techsupport@origene.com EU: info-de@origene.com



Protein Sequence: >RG225346 representing NM_001110220

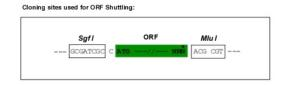
Red=Cloning site Green=Tags(s)

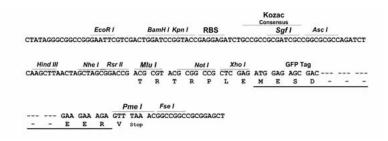
MDWGTLHTFIGGVNKHSTSIGKVWITVIFIFRVMILVVAAQEVWGDEQEDFVCNTLQPGCKNVCYDHFFP VSHIRLWALQLIFVSTPALLVAMHVAYYRHETTRKFRRGEKRNDFKDIEDIKKQKVRIEGSLWWTYTSSI FFRIIFEAAFMYVFYFLYNGYHLPWVLKCGIDPCPNLVDCFISRPTEKTVFTIFMISASVICMLLNVAEL CYLLLKVCFRRSKRAQTQKNHPNHALKESKQNEMNELISDSGQNAITGFPS

Restriction Sites:

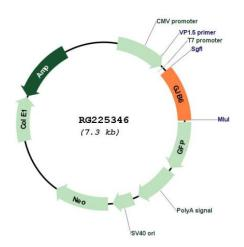
Sgfl-Mlul

Cloning Scheme:





Plasmid Map:



ACCN: NM_001110220

ORF Size: 783 bp

GJB6 (NM_001110220) Human Tagged ORF Clone - RG225346

OTI Disclaimer: The molecular sequence of this clone aligns with the gene accession number as a point of

> reference only. However, individual transcript sequences of the same gene can differ through naturally occurring variations (e.g. polymorphisms), each with its own valid existence. This clone is substantially in agreement with the reference, but a complete review of all prevailing

variants is recommended prior to use. More info

OTI Annotation: This clone was engineered to express the complete ORF with an expression tag. Expression

varies depending on the nature of the gene.

Components: The ORF clone is ion-exchange column purified and shipped in a 2D barcoded Matrix tube

containing 10ug of transfection-ready, dried plasmid DNA (reconstitute with 100 ul of water).

Reconstitution Method: 1. Centrifuge at 5,000xg for 5min.

2. Carefully open the tube and add 100ul of sterile water to dissolve the DNA.

3. Close the tube and incubate for 10 minutes at room temperature.

4. Briefly vortex the tube and then do a quick spin (less than 5000xg) to concentrate the liquid

at the bottom.

5. Store the suspended plasmid at -20°C. The DNA is stable for at least one year from date of

shipping when stored at -20°C.

NM 001110220.2, NP 001103690.1 RefSeq:

RefSeq Size: 2068 bp RefSeq ORF: 786 bp Locus ID: 10804 **UniProt ID:** 095452

Cytogenetics:

13q12.11 **Protein Families:** Druggable Genome, Transmembrane

Gap junctions allow the transport of ions and metabolites between the cytoplasm of adjacent **Gene Summary:**

> cells. They are formed by two hemichannels, made up of six connexin proteins assembled in groups. Each connexin protein has four transmembrane segments, two extracellular loops, a cytoplasmic loop formed between the two inner transmembrane segments, and the N- and Cterminus both being in the cytoplasm. The specificity of the gap junction is determined by which connexin proteins comprise the hemichannel. In the past, connexin protein names were based on their molecular weight, however the new nomenclature uses sequential numbers based on which form (alpha or beta) of the gap junction is present. This gene

> encodes one of the connexin proteins. Mutations in this gene have been found in some forms of deafness and in some families with hidrotic ectodermal dysplasia. [provided by RefSeq, Jul

2008]