

Product datasheet for RG225107

SAP30L (NM 001131063) Human Tagged ORF Clone

Product data:

Product Type: Expression Plasmids

Product Name: SAP30L (NM_001131063) Human Tagged ORF Clone

Tag: TurboGFP Symbol: SAP30L

Synonyms: NS4ATP2

Mammalian Cell Neomycin

Selection:

Vector: pCMV6-AC-GFP (PS100010)

E. coli Selection: Ampicillin (100 ug/mL)

ORF Nucleotide >RG225107 representing NM_001131063
Sequence: Red=Cloning site Blue=ORF Green=Tags(s)

TTTTGTAATACGACTCACTATAGGGCGGCCGGGAATTCGTCGACTGGATCCGGTACCGAGGAGATCTGCC

GCCGCGATCGCC

ACGCGTACGCGGCCGCTCGAG - GFP Tag - GTTTAA

Protein Sequence: >RG225107 representing NM_001131063

Red=Cloning site Green=Tags(s)

MNGFSTEEDSREGPPAAPAAAAPGYGQSCCLIEDGERCVRPAGNASFSKRVQKSISQKKLKLDIDKSLQV NTLRRYKRHYKLQTRPGFNKAQLAETVSRHFRNIPVNEKETLAYFIYMVKSNKSRLDQKSEGGKQLE

TRTRPLE - GFP Tag - V

Restriction Sites: Sgfl-Mlul




OriGene Technologies, Inc. 9620 Medical Center Drive, Ste 200

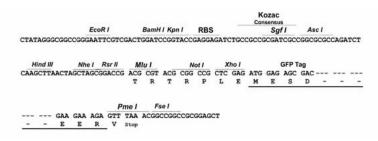
CN: techsupport@origene.cn

Rockville, MD 20850, US Phone: +1-888-267-4436 https://www.origene.com techsupport@origene.com EU: info-de@origene.com

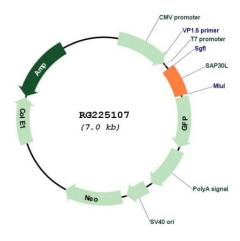


Cloning Scheme:





Plasmid Map:



ACCN: NM_001131063

ORF Size: 411 bp

OTI Disclaimer: The molecular sequence of this clone aligns with the gene accession number as a point of

reference only. However, individual transcript sequences of the same gene can differ through naturally occurring variations (e.g. polymorphisms), each with its own valid existence. This clone is substantially in agreement with the reference, but a complete review of all prevailing

variants is recommended prior to use. More info



SAP30L (NM_001131063) Human Tagged ORF Clone - RG225107

OTI Annotation: This clone was engineered to express the complete ORF with an expression tag. Expression

varies depending on the nature of the gene.

Components: The ORF clone is ion-exchange column purified and shipped in a 2D barcoded Matrix tube

containing 10ug of transfection-ready, dried plasmid DNA (reconstitute with 100 ul of water).

Reconstitution Method: 1. Centrifuge at 5,000xg for 5min.

2. Carefully open the tube and add 100ul of sterile water to dissolve the DNA.

3. Close the tube and incubate for 10 minutes at room temperature.

4. Briefly vortex the tube and then do a quick spin (less than 5000xg) to concentrate the liquid

at the bottom.

5. Store the suspended plasmid at -20°C. The DNA is stable for at least one year from date of

shipping when stored at -20°C.

RefSeq: <u>NM 001131063.2</u>

RefSeq Size: 6105 bp
RefSeq ORF: 414 bp
Locus ID: 79685
UniProt ID: Q9HAJ7
Cytogenetics: 5q33.2

Gene Summary: Isoform 1: Functions as transcription repressor, probably via its interaction with histone

deacetylase complexes (PubMed:16820529, PubMed:18070604). Involved in the functional

recruitment of the class 1 Sin3-histone deacetylase complex (HDAC) to the nucleolus (PubMed:16820529). Binds DNA, apparently without sequence-specificity, and bends bound

double-stranded DNA (PubMed:19015240). Binds phosphoinositol phosphates

(phosphoinositol 3-phosphate, phosphoinositol 4-phosphate and phosphoinositol 5-

phosphate) via the same basic sequence motif that mediates DNA binding and nuclear import

(PubMed:19015240, PubMed:26609676).[UniProtKB/Swiss-Prot Function]