

Product datasheet for RG225054

IGFL2 (NM 001135113) Human Tagged ORF Clone

Product data:

Product Type: Expression Plasmids

Product Name: IGFL2 (NM_001135113) Human Tagged ORF Clone

Tag: TurboGFP

Symbol: IGFL2

Synonyms: UNQ645; VPRI645

Mammalian Cell Neomycin

Selection:

Vector: pCMV6-AC-GFP (PS100010)

E. coli Selection: Ampicillin (100 ug/mL)

ORF Nucleotide >RG225054 representing NM_001135113
Sequence: Red=Cloning site Blue=ORF Green=Tags(s)

TTTTGTAATACGACTCACTATAGGGCGGCCGGGAATTCGTCGACTGGATCCGGTACCGAGGAGATCTGCC

GCCGCGATCGCC

TTTTCCC

ACGCGTACGCGGCCGCTCGAG - GFP Tag - GTTTAA

Protein Sequence: >RG225054 representing NM_001135113

Red=Cloning site Green=Tags(s)

MVPRIFAPAYVSVCLLLLCPREVIAPAGSEPWLCQPAPRCGDKIYNPLEQCCYNDAIVSLSETRQCGPPC

TFWPCFELCCLDSFGLTNDFVVKLKVQGVNSQCHSSPISSKCESRRRFP

TRTRPLE - GFP Tag - V

Restriction Sites: Sgfl-Mlul



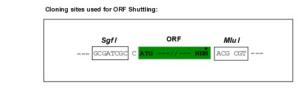
OriGene Technologies, Inc. 9620 Medical Center Drive, Ste 200

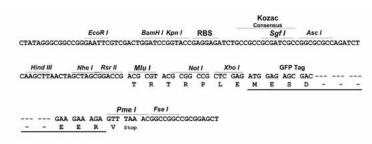
CN: techsupport@origene.cn

Rockville, MD 20850, US Phone: +1-888-267-4436 https://www.origene.com techsupport@origene.com EU: info-de@origene.com

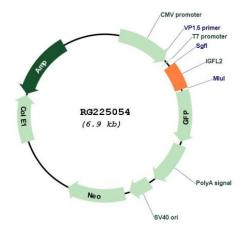


Cloning Scheme:





Plasmid Map:



ACCN: NM_001135113

ORF Size: 357 bp

OTI Disclaimer: The molecular sequence of this clone aligns with the gene accession number as a point of

reference only. However, individual transcript sequences of the same gene can differ through naturally occurring variations (e.g. polymorphisms), each with its own valid existence. This clone is substantially in agreement with the reference, but a complete review of all prevailing

variants is recommended prior to use. More info



IGFL2 (NM_001135113) Human Tagged ORF Clone - RG225054

OTI Annotation: This clone was engineered to express the complete ORF with an expression tag. Expression

varies depending on the nature of the gene.

Components: The ORF clone is ion-exchange column purified and shipped in a 2D barcoded Matrix tube

containing 10ug of transfection-ready, dried plasmid DNA (reconstitute with 100 ul of water).

Reconstitution Method: 1. Centrifuge at 5,000xg for 5min.

2. Carefully open the tube and add 100ul of sterile water to dissolve the DNA.

3. Close the tube and incubate for 10 minutes at room temperature.

4. Briefly vortex the tube and then do a quick spin (less than 5000xg) to concentrate the liquid

at the bottom.

5. Store the suspended plasmid at -20°C. The DNA is stable for at least one year from date of

shipping when stored at -20°C.

RefSeq: <u>NM 001135113.2</u>

 RefSeq Size:
 618 bp

 RefSeq ORF:
 360 bp

 Locus ID:
 147920

 UniProt ID:
 Q6UWQ7

 Cytogenetics:
 19q13.32

Protein Families: Secreted Protein

Gene Summary: IGFL2 belongs to the insulin-like growth factor (IGF; see MIM 147440) family of signaling

molecules that play critical roles in cellular energy metabolism and in growth and

development, especially prenatal growth (Emtage et al., 2006 [PubMed 16890402]).[supplied

by OMIM, Mar 2008]