

Product datasheet for RG224985

LSM5 (NM 001130710) Human Tagged ORF Clone

Product data:

Product Type: Expression Plasmids

Product Name: LSM5 (NM_001130710) Human Tagged ORF Clone

Tag: TurboGFP

Symbol: LSM5

Synonyms: YER146W

Mammalian Cell Selection:

Neomycin

Vector: pCMV6-AC-GFP (PS100010)

E. coli Selection: Ampicillin (100 ug/mL)

ORF Nucleotide >RG224985 representing NM_001130710
Sequence: Red=Cloning site Blue=ORF Green=Tags(s)

TTTTGTAATACGACTCACTATAGGGCGGCCGGGAATTCGTCGACTGGATCCGGTACCGAGGAGATCTGCC

GCCGCGATCGCC

ACGCGTACGCGGCCGCTCGAG - GFP Tag - GTTTAA

Protein Sequence: >RG224985 representing NM_001130710

Red=Cloning site Green=Tags(s)

 ${\tt MAANATTNPSQLLPLELVDKCIGSRIHIVMKSDKEIVGTLLGFDDFVNMVLEDVTEFEITPEGRRITKLD}$

QILLNGNNITMLVPGGEGPEV

TRTRPLE - GFP Tag - V

Restriction Sites: Sgfl-Mlul



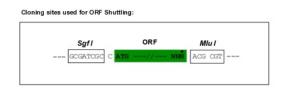
OriGene Technologies, Inc. 9620 Medical Center Drive, Ste 200

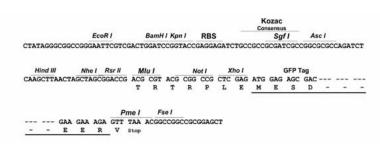
CN: techsupport@origene.cn

Rockville, MD 20850, US Phone: +1-888-267-4436 https://www.origene.com techsupport@origene.com EU: info-de@origene.com

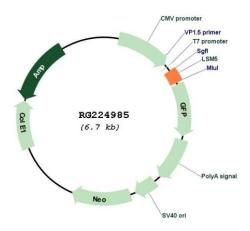


Cloning Scheme:





Plasmid Map:



ACCN: NM_001130710

ORF Size: 276 bp

OTI Disclaimer: The molecular sequence of this clone aligns with the gene accession number as a point of

reference only. However, individual transcript sequences of the same gene can differ through naturally occurring variations (e.g. polymorphisms), each with its own valid existence. This clone is substantially in agreement with the reference, but a complete review of all prevailing

variants is recommended prior to use. More info



LSM5 (NM_001130710) Human Tagged ORF Clone - RG224985

OTI Annotation: This clone was engineered to express the complete ORF with an expression tag. Expression

varies depending on the nature of the gene.

Components: The ORF clone is ion-exchange column purified and shipped in a 2D barcoded Matrix tube

containing 10ug of transfection-ready, dried plasmid DNA (reconstitute with 100 ul of water).

Reconstitution Method: 1. Centrifuge at 5,000xg for 5min.

2. Carefully open the tube and add 100ul of sterile water to dissolve the DNA.

3. Close the tube and incubate for 10 minutes at room temperature.

4. Briefly vortex the tube and then do a quick spin (less than 5000xg) to concentrate the liquid

at the bottom.

5. Store the suspended plasmid at -20°C. The DNA is stable for at least one year from date of

shipping when stored at -20°C.

RefSeq: <u>NM 001130710.1</u>, <u>NP 001124182.1</u>

 RefSeq Size:
 2212 bp

 RefSeq ORF:
 189 bp

 Locus ID:
 23658

 UniProt ID:
 Q9Y4Y9

 Cytogenetics:
 7p14.3

Protein Families: Stem cell - Pluripotency

Protein Pathways: RNA degradation, Spliceosome

Gene Summary: Sm-like proteins were identified in a variety of organisms based on sequence homology with

the Sm protein family (see SNRPD2; MIM 601061). Sm-like proteins contain the Sm sequence motif, which consists of 2 regions separated by a linker of variable length that folds as a loop. The Sm-like proteins are thought to form a stable heteromer present in tri-snRNP particles,

which are important for pre-mRNA splicing.[supplied by OMIM, Apr 2004]