

### **Product datasheet for RG224767**

#### OriGene Technologies, Inc.

9620 Medical Center Drive, Ste 200 Rockville, MD 20850, US Phone: +1-888-267-4436 https://www.origene.com techsupport@origene.com EU: info-de@origene.com CN: techsupport@origene.cn

## Neurogenin3 (NEUROG3) (NM\_020999) Human Tagged ORF Clone

#### **Product data:**

**Product Type:** Expression Plasmids

Product Name: Neurogenin3 (NEUROG3) (NM\_020999) Human Tagged ORF Clone

Tag: TurboGFP

Symbol: Neurogenin3

Synonyms: Atoh5; bHLHa7; Math4B; NGN-3; ngn3

Mammalian Cell

Selection:

Neomycin

**Vector:** pCMV6-AC-GFP (PS100010)

E. coli Selection: Ampicillin (100 ug/mL)

ORF Nucleotide >RG224767 representing NM\_020999

Sequence: Red=Cloning site Blue=ORF Green=Tags(s)

TTTTGTAATACGACTCACTATAGGGCGGCCGGGAATTCGTCGACTGGATCCGGTACCGAGGAGATCTGCC

GCCGCGATCGCC

**TCAGATTTTCTG** 

ACGCGTACGCGGCCGCTCGAG - GFP Tag - GTTTAA





**Protein Sequence:** >RG224767 representing NM\_020999

Red=Cloning site Green=Tags(s)

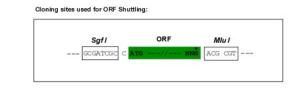
MTPQPSGAPTVQVTRETERSFPRASEDEVTCPTSAPPSPTRTRGNCAEAEEGGCRGAPRKLRARRGGRSR PKSELALSKQRRSRRKKANDRERNRMHNLNSALDALRGVLPTFPDDAKLTKIETLRFAHNYIWALTQTLR IADHSLYALEPPAPHCGELGSPGGSPGDWGSLYSPVSQAGSLSPAASLEERPGLLGATSSACLSPGSLAF SDFL


TRTRPLE - GFP Tag - V

**Restriction Sites:** 

Sgfl-Mlul

**Cloning Scheme:** 





**ACCN:** NM\_020999

ORF Size: 642 bp

**OTI Disclaimer:** Due to the inherent nature of this plasmid, standard methods to replicate additional amounts

of DNA in E. coli are highly likely to result in mutations and/or rearrangements. Therefore, OriGene does not guarantee the capability to replicate this plasmid DNA. Additional amounts of DNA can be purchased from OriGene with batch-specific, full-sequence verification at a reduced cost. Please contact our customer care team at <a href="mailto:customercom">customercom</a> or by

calling 301.340.3188 option 3 for pricing and delivery.

The molecular sequence of this clone aligns with the gene accession number as a point of reference only. However, individual transcript sequences of the same gene can differ through naturally occurring variations (e.g. polymorphisms), each with its own valid existence. This clone is substantially in agreement with the reference, but a complete review of all prevailing variants is recommended prior to use. More info

**OTI Annotation:** This clone was engineered to express the complete ORF with an expression tag. Expression

varies depending on the nature of the gene.



**Components:** The ORF clone is ion-exchange column purified and shipped in a 2D barcoded Matrix tube

containing 10ug of transfection-ready, dried plasmid DNA (reconstitute with 100 ul of water).

**Reconstitution Method:** 1. Centrifuge at 5,000xg for 5min.

2. Carefully open the tube and add 100ul of sterile water to dissolve the DNA.

3. Close the tube and incubate for 10 minutes at room temperature.

4. Briefly vortex the tube and then do a quick spin (less than 5000xg) to concentrate the liquid

at the bottom.

5. Store the suspended plasmid at -20°C. The DNA is stable for at least one year from date of

shipping when stored at -20°C.

RefSeq: <u>NM 020999.2</u>, <u>NP 066279.2</u>

 RefSeq Size:
 1167 bp

 RefSeq ORF:
 645 bp

 Locus ID:
 50674

 UniProt ID:
 Q9Y4Z2

 Cytogenetics:
 10q22.1

**Protein Families:** ES Cell Differentiation/IPS

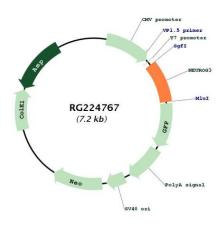
**Protein Pathways:** Maturity onset diabetes of the young

**Gene Summary:** The protein encoded by this gene is a basic helix-loop-helix (bHLH) transcription factor

involved in neurogenesis. The encoded protein likely acts as a heterodimer with another bHLH protein. Defects in this gene are a cause of congenital malabsorptive diarrhea 4

(DIAR4).[provided by RefSeq, May 2010]

# **Product images:**



Circular map for RG224767