

## **Product datasheet for RG224429**

# ZSCAN2 (NM 017894) Human Tagged ORF Clone

**Product data:** 

**Product Type:** Expression Plasmids

**Product Name:** ZSCAN2 (NM\_017894) Human Tagged ORF Clone

Tag: TurboGFP Symbol: ZSCAN2

Synonyms: ZFP29; ZNF854

Mammalian Cell Neomycin

Selection:

**Vector:** pCMV6-AC-GFP (PS100010)

E. coli Selection: Ampicillin (100 ug/mL)

ORF Nucleotide >RG224429 representing NM\_017894

Sequence: Red=Cloning site Blue=ORF Green=Tags(s)

TTTTGTAATACGACTCACTATAGGGCGGCCGGGAATTCGTCGACTGGATCCGGTACCGAGGAGATCTGCC

GCCGCGATCGCC

GCTTCCCTTCCGGTGGAGGTGACCAGTTTG

ACGCGTACGCGGCCGCTCGAG - GFP Tag - GTTTAA

Protein Sequence: >RG224429 representing NM\_017894

Red=Cloning site Green=Tags(s)

MMAADIPRVTTPLSSLVQVPQEEDRQEEEVTTMILEDDSWVQEAVLQEDGPESEPFPQSAGKGGPQEEVTRGPQGALGRLRELCRRWLRPEVHTKEQMLTMLPKEIQAWLQEHRPESSEEAAALVEDLTQTLQDSAVAVV

ASLPVEVTSL

TRTRPLE - GFP Tag - V

Restriction Sites: Sgfl-Mlul



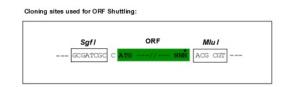
**OriGene Technologies, Inc.** 9620 Medical Center Drive, Ste 200

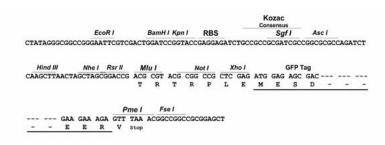
CN: techsupport@origene.cn

Rockville, MD 20850, US Phone: +1-888-267-4436 https://www.origene.com techsupport@origene.com EU: info-de@origene.com

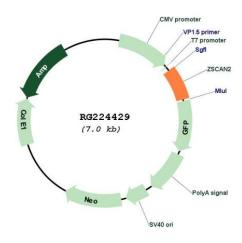


#### **Cloning Scheme:**





#### Plasmid Map:



**ACCN:** NM 017894

ORF Size: 450 bp

**OTI Disclaimer:** The molecular sequence of this clone aligns with the gene accession number as a point of

reference only. However, individual transcript sequences of the same gene can differ through naturally occurring variations (e.g. polymorphisms), each with its own valid existence. This clone is substantially in agreement with the reference, but a complete review of all prevailing

variants is recommended prior to use. More info

**OTI Annotation:** This clone was engineered to express the complete ORF with an expression tag. Expression

varies depending on the nature of the gene.

### ZSCAN2 (NM\_017894) Human Tagged ORF Clone - RG224429

**Components:** The ORF clone is ion-exchange column purified and shipped in a 2D barcoded Matrix tube

containing 10ug of transfection-ready, dried plasmid DNA (reconstitute with 100 ul of water).

**Reconstitution Method:** 1. Centrifuge at 5,000xg for 5min.

2. Carefully open the tube and add 100ul of sterile water to dissolve the DNA.

3. Close the tube and incubate for 10 minutes at room temperature.

4. Briefly vortex the tube and then do a quick spin (less than 5000xg) to concentrate the liquid

at the bottom.

5. Store the suspended plasmid at -20°C. The DNA is stable for at least one year from date of

shipping when stored at -20°C.

**RefSeq:** <u>NM 017894.6</u>

RefSeq Size: 1010 bp
RefSeq ORF: 453 bp
Locus ID: 54993
UniProt ID: Q7Z7L9
Cytogenetics: 15q25.2
Domains: LER

**Protein Families:** Transcription Factors

**Gene Summary:** The protein encoded by this gene contains several copies of zinc finger motif, which is

commonly found in transcriptional regulatory proteins. Studies in mice show that this gene is

expressed during embryonic development, and specifically in the testis in adult mice,

suggesting that it may play a role in regulating genes in germ cells. Alternative splicing of this gene results in several transcript variants encoding different isoforms. [provided by RefSeq,

Jul 2008]