

Product datasheet for RG224377

9620 Medical Center Drive, Ste 200 Rockville, MD 20850, US Phone: +1-888-267-4436 https://www.origene.com techsupport@origene.com EU: info-de@origene.com

CN: techsupport@origene.cn

OriGene Technologies, Inc.

CHCHD7 (NM_001011667) Human Tagged ORF Clone

Product data:

Product Type: Expression Plasmids

Product Name: CHCHD7 (NM 001011667) Human Tagged ORF Clone

Tag: TurboGFP

Symbol: CHCHD7

Synonyms: COX23

Mammalian Cell Neomycin

Selection:

Vector: pCMV6-AC-GFP (PS100010)

E. coli Selection: Ampicillin (100 ug/mL)

ORF Nucleotide >RG224377 representing NM_001011667 Sequence: Red=Cloning site Blue=ORF Green=Tags(s)

TTTTGTAATACGACTCACTATAGGGCGGCCGGGAATTCGTCGACTGGATCCGGTACCGAGGAGATCTGCC

GCCGCGATCGCC

ACTATGACAGGGAAAGGTGTTCCACTTACTTCT

ACGCGTACGCGGCCGCTCGAG - GFP Tag - GTTTAA

Protein Sequence: >RG224377 representing NM_001011667

Red=Cloning site Green=Tags(s)

MKCEETHAPNSNWVYVMLPSKKTVRMPSVTQRLRDPDINPCLSILFYLLNDASLISVRNLMLPPDVWMKI

TMTGKGVPLTS


TRTRPLE - GFP Tag - V

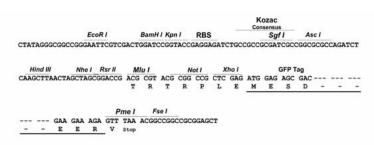
Restriction Sites: Sgfl-Mlul



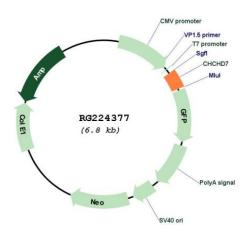


Cloning Scheme:





Plasmid Map:



ACCN: NM_001011667

ORF Size: 243 bp

OTI Disclaimer: The molecular sequence of this clone aligns with the gene accession number as a point of

reference only. However, individual transcript sequences of the same gene can differ through naturally occurring variations (e.g. polymorphisms), each with its own valid existence. This clone is substantially in agreement with the reference, but a complete review of all prevailing

variants is recommended prior to use. More info



CHCHD7 (NM_001011667) Human Tagged ORF Clone - RG224377

OTI Annotation: This clone was engineered to express the complete ORF with an expression tag. Expression

varies depending on the nature of the gene.

Components: The ORF clone is ion-exchange column purified and shipped in a 2D barcoded Matrix tube

containing 10ug of transfection-ready, dried plasmid DNA (reconstitute with 100 ul of water).

Reconstitution Method: 1. Centrifuge at 5,000xg for 5min.

8q12.1

2. Carefully open the tube and add 100ul of sterile water to dissolve the DNA.

3. Close the tube and incubate for 10 minutes at room temperature.

4. Briefly vortex the tube and then do a quick spin (less than 5000xg) to concentrate the liquid

at the bottom.

5. Store the suspended plasmid at -20°C. The DNA is stable for at least one year from date of

shipping when stored at -20°C.

RefSeq: <u>NM 001011667.2</u>

 RefSeq Size:
 1767 bp

 RefSeq ORF:
 246 bp

 Locus ID:
 79145

 UniProt ID:
 Q9BUK0

Cytogenetics: