

Product datasheet for RG223745

Rad6 (UBE2A) (NM 181777) Human Tagged ORF Clone

Product data:

Product Type: Expression Plasmids

Product Name: Rad6 (UBE2A) (NM_181777) Human Tagged ORF Clone

Tag: TurboGFP Symbol: UBE2A

Synonyms: HHR6A; MRXS30; MRXSN; RAD6A; UBC2

Mammalian Cell Neomycin

Selection:

Vector: pCMV6-AC-GFP (PS100010)

E. coli Selection: Ampicillin (100 ug/mL)

ORF Nucleotide >RG223745 representing NM_181777

Sequence: Red=Cloning site Blue=ORF Green=Tags(s)

TTTTGTAATACGACTCACTATAGGGCCGGCCGGGAATTCGTCGACTGGATCCGGTACCGAGGAGATCTGCC

GCCGCGATCGCC

ATGTTCCATCCAAATGTCTATGCAGATGGTAGTATATGTCTGGACATACTTCAGAACCGTTGGAGTCCAA CCTATGATGTGTCTTCCATTCTAACATCCATACAGTCTCTGTTGGATGAACCCAATCCCAATAGTCCAGC AAACAGCCAGGCTGCTCAGCTGTACCAGGAGAACAAACGGGAATATGAAAAGCGTGTTTCTGCAATAGTA

GAACAAAGCTGGCGTGATTGT

ACGCGTACGCGGCCGCTCGAG - GFP Tag - GTTTAA

Protein Sequence: >RG223745 representing NM_181777

Red=Cloning site Green=Tags(s)

MFHPNVYADGSICLDILQNRWSPTYDVSSILTSIQSLLDEPNPNSPANSQAAQLYQENKREYEKRVSAIV

EQSWRDC

TRTRPLE - GFP Tag - V

Restriction Sites: Sgfl-Mlul




OriGene Technologies, Inc. 9620 Medical Center Drive, Ste 200

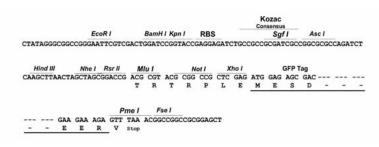
CN: techsupport@origene.cn

Rockville, MD 20850, US Phone: +1-888-267-4436 https://www.origene.com techsupport@origene.com EU: info-de@origene.com

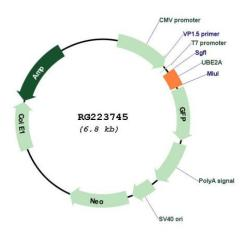


Cloning Scheme:





Plasmid Map:



ACCN: NM_181777

ORF Size: 231 bp

OTI Disclaimer: The molecular sequence of this clone aligns with the gene accession number as a point of

reference only. However, individual transcript sequences of the same gene can differ through naturally occurring variations (e.g. polymorphisms), each with its own valid existence. This clone is substantially in agreement with the reference, but a complete review of all prevailing

variants is recommended prior to use. More info



Rad6 (UBE2A) (NM_181777) Human Tagged ORF Clone - RG223745

OTI Annotation: This clone was engineered to express the complete ORF with an expression tag. Expression

varies depending on the nature of the gene.

Components: The ORF clone is ion-exchange column purified and shipped in a 2D barcoded Matrix tube

containing 10ug of transfection-ready, dried plasmid DNA (reconstitute with 100 ul of water).

Reconstitution Method: 1. Centrifuge at 5,000xg for 5min.

2. Carefully open the tube and add 100ul of sterile water to dissolve the DNA.

3. Close the tube and incubate for 10 minutes at room temperature.

4. Briefly vortex the tube and then do a quick spin (less than 5000xg) to concentrate the liquid

at the bottom.

5. Store the suspended plasmid at -20°C. The DNA is stable for at least one year from date of

shipping when stored at -20°C.

RefSeq: <u>NM 181777.1</u>, <u>NP 861442.1</u>

RefSeq Size: 2678 bp
RefSeq ORF: 233 bp
Locus ID: 7319
Cytogenetics: Xq24

Protein Families: Druggable Genome

Protein Pathways: Ubiquitin mediated proteolysis

Gene Summary: The modification of proteins with ubiquitin is an important cellular mechanism for targeting

abnormal or short-lived proteins for degradation. Ubiquitination involves at least three classes of enzymes: ubiquitin-activating enzymes, ubiquitin-conjugating enzymes, and ubiquitin-protein ligases. This gene encodes a member of the E2 ubiquitin-conjugating

enzyme family. This enzyme is required for post-replicative DNA damage repair, and may play a role in transcriptional regulation. Mutations in this gene are associated with cognitive

disability. Alternative splicing results in multiple transcript variants. [provided by RefSeq, Aug

2013]