

Product datasheet for RG223645

OriGene Technologies, Inc.

9620 Medical Center Drive, Ste 200 Rockville, MD 20850, US Phone: +1-888-267-4436 https://www.origene.com techsupport@origene.com EU: info-de@origene.com CN: techsupport@origene.cn

Ribosomal protein S11 (RPS11) (NM_001015) Human Tagged ORF Clone

Product data:

Product Type: Expression Plasmids

Product Name: Ribosomal protein S11 (RPS11) (NM_001015) Human Tagged ORF Clone

Tag: TurboGFP

Symbol: Ribosomal protein S11

Synonyms: S11

Mammalian Cell Neomycin

Selection:

Vector:

pCMV6-AC-GFP (PS100010)

E. coli Selection: Ampicillin (100 ug/mL)

ORF Nucleotide >RG223645 representing NM_001015

Sequence: Red=Cloning site Blue=ORF Green=Tags(s)

TTTTGTAATACGACTCACTATAGGGCGGCCGGGAATTCGTCGACTGGATCCGGTACCGAGGAGATCTGCC

GCCGCGATCGCC

ATGGCGGACATTCAGACTGAGCGTGCCTACCAAAAGCAGCCGACCATCTTTCAAAACAAGAAGAGGGTCC TGCTGGGAGAAACTGGCAAGGAGAAGCTCCCGCGGTACTACAAGAACATCGGTCTGGGCTTCAAGACACC CAAGGAGGCTATTGAGGGCACCTACATTGACAAGAAATGCCCCTTCACTGGTAATGTGTCCATTCGAGGG CGGATCCTCTCTGGCGTGGTGACCAAGATGAAGATGCAGAGGACCATTGTCATCCGCCGAGACTATCTGC ACTACATCCGCAAGTACAACCGCTTCGAGAAGCGCCACAAGAACATGTCTGTACACCTGTCCCCTGCTT CAGGGACCGTCCAGATCGGTGACATCGTCACAGTGGGCGAGTGCCGGCCTCTGAGCAAGACAGTCGCTTC

AACGTGCTCAAGGTCACCAAGGCTGCCGGCACCAAGAAGCAGTTCCAGAAGTTC

ACGCGTACGCGGCCGCTCGAG - GFP Tag - GTTTAA

Protein Sequence: >RG223645 representing NM_001015

Red=Cloning site Green=Tags(s)

MADIQTERAYQKQPTIFQNKKRVLLGETGKEKLPRYYKNIGLGFKTPKEAIEGTYIDKKCPFTGNVSIRG RILSGVVTKMKMQRTIVIRRDYLHYIRKYNRFEKRHKNMSVHLSPCFRDVQIGDIVTVGECRPLSKTVRF

NVLKVTKAAGTKKQFQKF

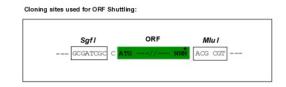
TRTRPLE - GFP Tag - V

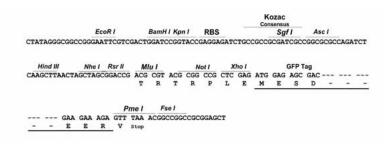
Restriction Sites: Sgfl-Mlul





Cloning Scheme:





ACCN: NM_001015

ORF Size: 474 bp

OTI Disclaimer: The molecular sequence of this clone aligns with the gene accession number as a point of

reference only. However, individual transcript sequences of the same gene can differ through naturally occurring variations (e.g. polymorphisms), each with its own valid existence. This clone is substantially in agreement with the reference, but a complete review of all prevailing

variants is recommended prior to use. More info

OTI Annotation: This clone was engineered to express the complete ORF with an expression tag. Expression

varies depending on the nature of the gene.

Components: The ORF clone is ion-exchange column purified and shipped in a 2D barcoded Matrix tube

containing 10ug of transfection-ready, dried plasmid DNA (reconstitute with 100 ul of water).

Reconstitution Method: 1. Centrifuge at 5,000xg for 5min.

2. Carefully open the tube and add 100ul of sterile water to dissolve the DNA.

3. Close the tube and incubate for 10 minutes at room temperature.

4. Briefly vortex the tube and then do a quick spin (less than 5000xg) to concentrate the liquid

at the bottom.

5. Store the suspended plasmid at -20°C. The DNA is stable for at least one year from date of

shipping when stored at -20°C.

RefSeq: <u>NM 001015.5</u>

 RefSeq Size:
 641 bp

 RefSeq ORF:
 477 bp

 Locus ID:
 6205

 UniProt ID:
 P62280



Cytogenetics: 19q13.33

Domains: Ribosomal_S17

Protein Pathways: Ribosome

Gene Summary: Ribosomes, the organelles that catalyze protein synthesis, consist of a small 40S subunit and

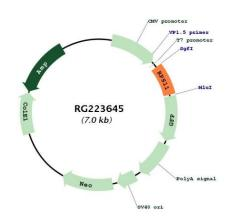
a large 60S subunit. Together these subunits are composed of 4 RNA species and

approximately 80 structurally distinct proteins. This gene encodes a member of the S17P family of ribosomal proteins that is a component of the 40S subunit. This gene is co-

transcribed with the small nucleolar RNA gene U35B, which is located in the third intron. As is typical for genes encoding ribosomal proteins, there are multiple processed pseudogenes of

this gene dispersed throughout the genome. [provided by RefSeq, Jul 2012]

Product images:



Circular map for RG223645