

# **Product datasheet for RG222957**

## THAP1 (NM 199003) Human Tagged ORF Clone

**Product data:** 

**Product Type:** Expression Plasmids

Product Name: THAP1 (NM\_199003) Human Tagged ORF Clone

Tag: TurboGFP

Symbol: THAP1

Synonyms: DYT6

Mammalian Cell Neomycin

Selection:

**Vector:** pCMV6-AC-GFP (PS100010)

E. coli Selection: Ampicillin (100 ug/mL)

ORF Nucleotide >RG222957 representing NM\_199003

Sequence: Red=Cloning site Blue=ORF Green=Tags(s)

TTTTGTAATACGACTCACTATAGGGCCGGCCGGGAATTCGTCGACTGGATCCGGTACCGAGGAGATCTGCC

GCCGCGATCGCC

GATGCTGCTATTGGATTAC

ACGCGTACGCGGCCGCTCGAG - GFP Tag - GTTTAA

Protein Sequence: >RG222957 representing NM\_199003

Red=Cloning site Green=Tags(s)

MVQSCSAYGCKNRYDKDKPVSFHKKKIFWSHRNSFPHLLYRLLFPRLMLLLDY

TRTRPLE - GFP Tag - V

**Restriction Sites:** Sgfl-Mlul



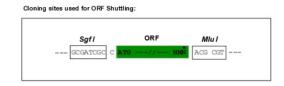
**OriGene Technologies, Inc.** 9620 Medical Center Drive, Ste 200

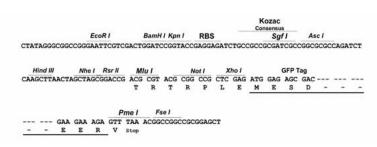
CN: techsupport@origene.cn

Rockville, MD 20850, US Phone: +1-888-267-4436 https://www.origene.com techsupport@origene.com EU: info-de@origene.com

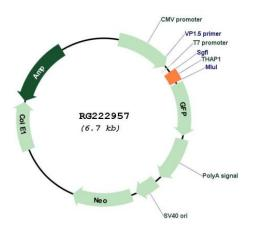


### **Cloning Scheme:**





#### Plasmid Map:



**ACCN:** NM\_199003

ORF Size: 159 bp

#### THAP1 (NM\_199003) Human Tagged ORF Clone - RG222957

**OTI Disclaimer:** The molecular sequence of this clone aligns with the gene accession number as a point of

reference only. However, individual transcript sequences of the same gene can differ through naturally occurring variations (e.g. polymorphisms), each with its own valid existence. This clone is substantially in agreement with the reference, but a complete review of all prevailing

variants is recommended prior to use. More info

**OTI Annotation:** This clone was engineered to express the complete ORF with an expression tag. Expression

varies depending on the nature of the gene.

**Components:** The ORF clone is ion-exchange column purified and shipped in a 2D barcoded Matrix tube

containing 10ug of transfection-ready, dried plasmid DNA (reconstitute with 100 ul of water).

**Reconstitution Method:** 1. Centrifuge at 5,000xg for 5min.

2. Carefully open the tube and add 100ul of sterile water to dissolve the DNA.

3. Close the tube and incubate for 10 minutes at room temperature.

4. Briefly vortex the tube and then do a quick spin (less than 5000xg) to concentrate the liquid

at the bottom.

5. Store the suspended plasmid at -20°C. The DNA is stable for at least one year from date of

shipping when stored at -20°C.

RefSeq: <u>NM 199003.1</u>, <u>NP 945354.1</u>

 RefSeq Size:
 1993 bp

 RefSeq ORF:
 162 bp

 Locus ID:
 55145

 UniProt ID:
 Q9NVV9

 Cytogenetics:
 8p11.21

Gene Summary: The protein encoded by this gene contains a THAP domain, a conserved DNA-binding

domain. This protein colocalizes with the apoptosis response protein PAWR/PAR-4 in promyelocytic leukemia (PML) nuclear bodies, and functions as a proapoptotic factor that links PAWR to PML nuclear bodies. Alternatively spliced transcript variants encoding distinct

isoforms have been observed. [provided by RefSeq, Jul 2008]