

Product datasheet for RG221502

9620 Medical Center Drive, Ste 200 Rockville, MD 20850, US Phone: +1-888-267-4436 https://www.origene.com techsupport@origene.com EU: info-de@origene.com CN: techsupport@origene.cn

OriGene Technologies, Inc.

DEFB105B (NM 001040703) Human Tagged ORF Clone

Product data:

Product Type: Expression Plasmids

Product Name: DEFB105B (NM_001040703) Human Tagged ORF Clone

Tag: TurboGFP

Symbol: DEFB105B

Synonyms: BD-5; DEFB-5

Mammalian Cell

Selection:

Neomycin

Vector: pCMV6-AC-GFP (PS100010)

E. coli Selection: Ampicillin (100 ug/mL)

ORF Nucleotide >RG221502 representing NM_001040703
Sequence: Red=Cloning site Blue=ORF Green=Tags(s)

TTTTGTAATACGACTCACTATAGGGCGGCCGGGAATTCGTCGACTGGATCCGGTACCGAGGAGATCTGCC

GCCGCGATCGCC

TTTCTCTGCTGCAGACAGAGGATC

ACGCGTACGCGGCCGCTCGAG - GFP Tag - GTTTAA

Protein Sequence: >RG221502 representing NM_001040703

Red=Cloning site Green=Tags(s)

 ${\tt MALIRKTFYFLFAMFFILVQLPSGCQAGLDFSQPFPSGEFAVCESCKLGRGKCRKECLENEKPDGNCRLN}$

FLCCRQRI

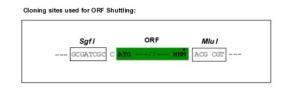
TRTRPLE - GFP Tag - V

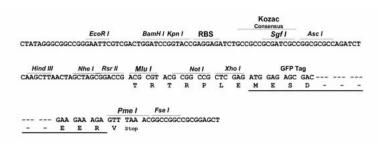
Restriction Sites: Sgfl-Mlul





Cloning Scheme:





ACCN: NM_001040703

ORF Size: 234 bp

OTI Disclaimer: The molecular sequence of this clone aligns with the gene accession number as a point of

reference only. However, individual transcript sequences of the same gene can differ through naturally occurring variations (e.g. polymorphisms), each with its own valid existence. This clone is substantially in agreement with the reference, but a complete review of all prevailing

variants is recommended prior to use. More info

OTI Annotation: This clone was engineered to express the complete ORF with an expression tag. Expression

varies depending on the nature of the gene.

Components: The ORF clone is ion-exchange column purified and shipped in a 2D barcoded Matrix tube

containing 10ug of transfection-ready, dried plasmid DNA (reconstitute with 100 ul of water).

Reconstitution Method: 1. Centrifuge at 5,000xg for 5min.

2. Carefully open the tube and add 100ul of sterile water to dissolve the DNA.

3. Close the tube and incubate for 10 minutes at room temperature.

4. Briefly vortex the tube and then do a quick spin (less than 5000xg) to concentrate the liquid

at the bottom.

5. Store the suspended plasmid at -20°C. The DNA is stable for at least one year from date of

shipping when stored at -20°C.

RefSeq: <u>NM 001040703.3</u>

RefSeq Size: 237 bp



 RefSeq ORF:
 237 bp

 Locus ID:
 504180

 UniProt ID:
 Q8NG35

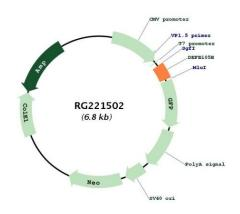
 Cytogenetics:
 8p23.1

Protein Families: Transmembrane

Gene Summary: Defensins form a family of antimicrobial and cytotoxic peptides made by neutrophils.

Defensins are short, processed peptide molecules that are classified by structure into three groups: alpha-defensins, beta-defensins and theta-defensins. All beta-defensin genes are densely clustered in four to five syntenic chromosomal regions. Chromosome 8p23 contains at least two copies of the duplicated beta-defensin cluster. This duplication results in two identical copies of defensin, beta 105, DEFB105A and DEFB105B, in tail-to-tail orientation. This gene, DEFB105B, represents the more telomeric copy. [provided by RefSeq, Oct 2014]

Product images:



Circular map for RG221502