

Product datasheet for RG221484

9620 Medical Center Drive, Ste 200 Rockville, MD 20850, US Phone: +1-888-267-4436 https://www.origene.com techsupport@origene.com EU: info-de@origene.com CN: techsupport@origene.cn

OriGene Technologies, Inc.

GDNF (NM 199234) Human Tagged ORF Clone

Product data:

Product Type: Expression Plasmids

Product Name: GDNF (NM_199234) Human Tagged ORF Clone

Tag: TurboGFP

Symbol: GDNF

Synonyms: astrocyte-derived trophic factor; ATF1; ATF2; glial cell derived neurotrophic factor; glial cell line

derived neurotrophic factor; glial derived neurotrophic factor; HFB1-GDNF

Mammalian Cell

Selection:

Neomycin

Vector: pCMV6-AC-GFP (PS100010)

E. coli Selection: Ampicillin (100 ug/mL)

ORF Nucleotide >RG221484 representing NM_199234

Sequence: Red=Cloning site Blue=ORF Green=Tags(s)

TTTTGTAATACGACTCACTATAGGGCGGCCGGGAATTCGTCGACTGGATCCGGTACCGAGGAGATCTGCC

GCCGCGATCGCC

ATGGGATGTCGTGGCTGTCTGCCTGGTGCTCCACACCGCGTCCGCCTTCCCGCTGCCAACCCAGAGA ATTCCAGAGGAAAAGGTCGGAGAGGCCAGAGGGGCAAAAACCGGGGTTGTGTCTTAACTGCAATACATTT AAATGTCACTGACTTGGGTCTGGGCTATGAAACCAAGGAGGAACTGATTTTAGGTACTGCAGCGGCTCT TGCGATGCAGCTGAGACAAACGTACGACAAAATATTGAAAAACTTATCCAGAAATAGAAGGCTGGTGAGTG ACAAAGTAGGGCAGCCATGTCGCCTTTTGATGACCTGTCGTTTTTTAGATGATAACCT

GGTTTACCATATTCTAAGAAAGCATTCCGCTAAAAGGTGTGGATGTATC

ACGCGTACGCGGCCGCTCGAG - GFP Tag - GTTTAA

Protein Sequence: >RG221484 representing NM_199234

Red=Cloning site Green=Tags(s)

MGCRGCLPGAAPHRVRLPAANPENSRGKGRRGQRGKNRGCVLTAIHLNVTDLGLGYETKEELIFRYCSGS

CDAAETTYDKILKNLSRNRRLVSDKVGQACCRPIAFDDDLSFLDDNLVYHILRKHSAKRCGCI

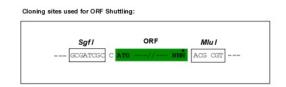
TRTRPLE - GFP Tag - V

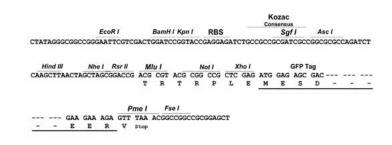
Restriction Sites: Sgfl-Mlul





Cloning Scheme:





ACCN: NM_199234

ORF Size: 399 bp

OTI Disclaimer: The molecular sequence of this clone aligns with the gene accession number as a point of

reference only. However, individual transcript sequences of the same gene can differ through naturally occurring variations (e.g. polymorphisms), each with its own valid existence. This clone is substantially in agreement with the reference, but a complete review of all prevailing

variants is recommended prior to use. More info

OTI Annotation: This clone was engineered to express the complete ORF with an expression tag. Expression

varies depending on the nature of the gene.

Components: The ORF clone is ion-exchange column purified and shipped in a 2D barcoded Matrix tube

containing 10ug of transfection-ready, dried plasmid DNA (reconstitute with 100 ul of water).

Reconstitution Method: 1. Centrifuge at 5,000xg for 5min.

2. Carefully open the tube and add 100ul of sterile water to dissolve the DNA.

3. Close the tube and incubate for 10 minutes at room temperature.

4. Briefly vortex the tube and then do a quick spin (less than 5000xg) to concentrate the liquid

at the bottom.

5. Store the suspended plasmid at -20°C. The DNA is stable for at least one year from date of

shipping when stored at -20°C.

RefSeq: <u>NM 199234.1</u>, <u>NP 954704.1</u>

RefSeq Size: 410 bp
RefSeq ORF: 401 bp
Locus ID: 2668



Cytogenetics:

5p13.2

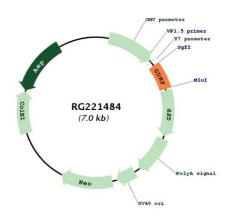
Protein Families:

Druggable Genome, Secreted Protein, Transmembrane

Gene Summary:

This gene encodes a secreted ligand of the TGF-beta (transforming growth factor-beta) superfamily of proteins. Ligands of this family bind various TGF-beta receptors leading to recruitment and activation of SMAD family transcription factors that regulate gene expression. The encoded preproprotein is proteolytically processed to generate each subunit of the disulfide-linked homodimer. The recombinant form of this protein, a highly conserved neurotrophic factor, was shown to promote the survival and differentiation of dopaminergic neurons in culture, and was able to prevent apoptosis of motor neurons induced by axotomy. This protein is a ligand for the product of the RET (rearranged during transfection) protooncogene. Mutations in this gene may be associated with Hirschsprung disease and Tourette syndrome. This gene encodes multiple protein isoforms that may undergo similar proteolytic processing. [provided by RefSeq, Aug 2016]

Product images:



Circular map for RG221484