

Product datasheet for RG221463

NGF (NM_002506) Human Tagged ORF Clone

Product data:

Product Type: Expression Plasmids

Product Name: NGF (NM_002506) Human Tagged ORF Clone

Tag: TurboGFP

Symbol: NGF

Synonyms: Beta-NGF; HSAN5; NGFB

Mammalian Cell Neomycin


Selection:


Vector: pCMV6-AC-GFP (PS100010)

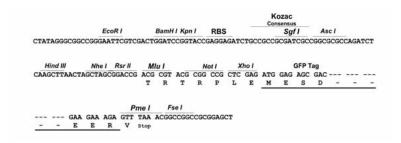
E. coli Selection: Ampicillin (100 ug/mL)

Restriction Sites: Sgfl-Rsrll

Cloning Scheme:







ACCN: NM_002506

ORF Size: 723 bp



OriGene Technologies, Inc. 9620 Medical Center Drive, Ste 200

CN: techsupport@origene.cn

Rockville, MD 20850, US Phone: +1-888-267-4436 https://www.origene.com techsupport@origene.com EU: info-de@origene.com



OTI Disclaimer:

Due to the inherent nature of this plasmid, standard methods to replicate additional amounts of DNA in E. coli are highly likely to result in mutations and/or rearrangements. Therefore, OriGene does not guarantee the capability to replicate this plasmid DNA. Additional amounts of DNA can be purchased from OriGene with batch-specific, full-sequence verification at a reduced cost. Please contact our customer care team at custsupport@origene.com or by calling 301.340.3188 option 3 for pricing and delivery.

The molecular sequence of this clone aligns with the gene accession number as a point of reference only. However, individual transcript sequences of the same gene can differ through naturally occurring variations (e.g. polymorphisms), each with its own valid existence. This clone is substantially in agreement with the reference, but a complete review of all prevailing variants is recommended prior to use. <u>More info</u>

OTI Annotation:

This clone was engineered to express the complete ORF with an expression tag. Expression varies depending on the nature of the gene.

Components:

The ORF clone is ion-exchange column purified and shipped in a 2D barcoded Matrix tube containing 10ug of transfection-ready, dried plasmid DNA (reconstitute with 100 ul of water).

Reconstitution Method:

- 1. Centrifuge at 5,000xg for 5min.
- 2. Carefully open the tube and add 100ul of sterile water to dissolve the DNA.
- 3. Close the tube and incubate for 10 minutes at room temperature.
- 4. Briefly vortex the tube and then do a quick spin (less than 5000xg) to concentrate the liquid

at the bottom.

5. Store the suspended plasmid at -20°C. The DNA is stable for at least one year from date of

shipping when stored at -20°C.

RefSeq: <u>NM 002506.3</u>

 RefSeq Size:
 1052 bp

 RefSeq ORF:
 726 bp

 Locus ID:
 4803

 UniProt ID:
 P01138

 Cytogenetics:
 1p13.2

Protein Families: Druggable Genome, Secreted Protein

Protein Pathways: Apoptosis, MAPK signaling pathway, Neurotrophin signaling pathway

Gene Summary: This gene is a member of the NGF-beta family and encodes a secreted protein which

homodimerizes and is incorporated into a larger complex. This protein has nerve growth

stimulating activity and the complex is involved in the regulation of growth and the

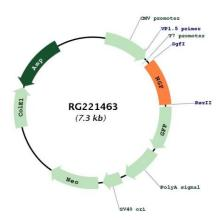
differentiation of sympathetic and certain sensory neurons. Mutations in this gene have been

associated with hereditary sensory and autonomic neuropathy, type 5 (HSAN5), and dysregulation of this gene's expression is associated with allergic rhinitis. [provided by

RefSeq, Jul 2008]



Product images:



Circular map for RG221463