

Product datasheet for RG221130

Rockville, MD 20850, US Phone: +1-888-267-4436 https://www.origene.com techsupport@origene.com EU: info-de@origene.com CN: techsupport@origene.cn

OriGene Technologies, Inc. 9620 Medical Center Drive, Ste 200

UBE2W (NM 001001481) Human Tagged ORF Clone

Product data:

Product Type: Expression Plasmids

Product Name: UBE2W (NM_001001481) Human Tagged ORF Clone

Tag: TurboGFP
Symbol: UBE2W

Synonyms: UBC-16; UBC16

Mammalian Cell Neomycin

Selection:

Vector: pCMV6-AC-GFP (PS100010)

E. coli Selection: Ampicillin (100 ug/mL)

ORF Nucleotide >RG221130 representing NM_001001481
Sequence: Red=Cloning site Blue=ORF Green=Tags(s)

TTTTGTAATACGACTCACTATAGGGCGGCCGGGAATTCGTCGACTGGATCCGGTACCGAGGAGATCTGCC

GCCGCGATCGCC

ACGCGTACGCGGCCGCTCGAG - GFP Tag - GTTTAA

Protein Sequence: >RG221130 representing NM_001001481

Red=Cloning site Green=Tags(s)

MASMQTTGRRVEVWFPKRLQKELLALQNDPPPGMTLNEKSVQNSITQWIVDMEGAPGTLYEGEKFQLLFK FSSRYPFDSPOVMFTGENIPVHPHVYSNGHICLSILTEDWSPALSVQSVCLSIISMLSSCKEKRRPPDNS

FYVRTCNKNPKKTKWWYHDDTC

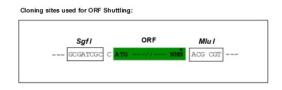
TRTRPLE - GFP Tag - V

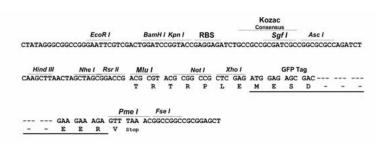
Restriction Sites: Sgfl-Mlul



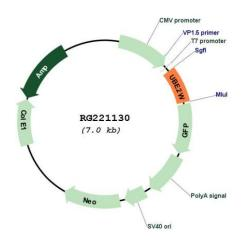


Cloning Scheme:





Plasmid Map:



ACCN: NM 001001481

ORF Size: 486 bp

OTI Disclaimer: The molecular sequence of this clone aligns with the gene accession number as a point of

reference only. However, individual transcript sequences of the same gene can differ through naturally occurring variations (e.g. polymorphisms), each with its own valid existence. This clone is substantially in agreement with the reference, but a complete review of all prevailing

variants is recommended prior to use. More info

OTI Annotation: This clone was engineered to express the complete ORF with an expression tag. Expression

varies depending on the nature of the gene.



UBE2W (NM_001001481) Human Tagged ORF Clone - RG221130

Components: The ORF clone is ion-exchange column purified and shipped in a 2D barcoded Matrix tube

containing 10ug of transfection-ready, dried plasmid DNA (reconstitute with 100 ul of water).

Reconstitution Method: 1. Centrifuge at 5,000xg for 5min.

2. Carefully open the tube and add 100ul of sterile water to dissolve the DNA.

3. Close the tube and incubate for 10 minutes at room temperature.

4. Briefly vortex the tube and then do a quick spin (less than 5000xg) to concentrate the liquid

at the bottom.

5. Store the suspended plasmid at -20°C. The DNA is stable for at least one year from date of

shipping when stored at -20°C.

RefSeq: NM 001001481.4

 RefSeq Size:
 4057 bp

 RefSeq ORF:
 489 bp

 Locus ID:
 55284

 UniProt ID:
 Q96B02

 Cytogenetics:
 8q21.11

Protein Families: Transcription Factors

Protein Pathways: Ubiquitin mediated proteolysis

Gene Summary: This gene encodes a nuclear-localized ubiquitin-conjugating enzyme (E2) that, along with

ubiquitin-activating (E1) and ligating (E3) enzymes, coordinates the addition of a ubiquitin moiety to existing proteins. The encoded protein promotes the ubiquitination of Fanconi anemia complementation group proteins and may be important in the repair of DNA

damage. There is a pseudogene for this gene on chromosome 1. Alternative splicing results in

multiple transcript variants. [provided by RefSeq, Aug 2012]