

Product datasheet for RG219337

9620 Medical Center Drive, Ste 200 Rockville, MD 20850, US Phone: +1-888-267-4436 https://www.origene.com techsupport@origene.com EU: info-de@origene.com CN: techsupport@origene.cn

OriGene Technologies, Inc.

CCDC46 (CEP112) (NM_001037325) Human Tagged ORF Clone

Product data:

Product Type: Expression Plasmids

Product Name: CCDC46 (CEP112) (NM_001037325) Human Tagged ORF Clone

Tag: TurboGFP Symbol: CCDC46

Synonyms: CCDC46; MACOCO; SPGF44

Mammalian Cell Neomycin

Selection:


Vector: pCMV6-AC-GFP (PS100010)

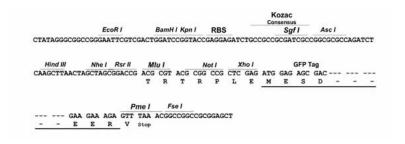
E. coli Selection: Ampicillin (100 ug/mL)

Restriction Sites: Sgfl-Mlul

Cloning Scheme:

Cloning sites used for ORF Shuttling:





ACCN: NM_001037325

ORF Size: 633 bp





CCDC46 (CEP112) (NM_001037325) Human Tagged ORF Clone - RG219337

OTI Disclaimer: The molecular sequence of this clone aligns with the gene accession number as a point of

reference only. However, individual transcript sequences of the same gene can differ through naturally occurring variations (e.g. polymorphisms), each with its own valid existence. This clone is substantially in agreement with the reference, but a complete review of all prevailing

variants is recommended prior to use. More info

OTI Annotation: This clone was engineered to express the complete ORF with an expression tag. Expression

varies depending on the nature of the gene.

Components: The ORF clone is ion-exchange column purified and shipped in a 2D barcoded Matrix tube

containing 10ug of transfection-ready, dried plasmid DNA (reconstitute with 100 ul of water).

Reconstitution Method: 1. Centrifuge at 5,000xg for 5min.

2. Carefully open the tube and add 100ul of sterile water to dissolve the DNA.

3. Close the tube and incubate for 10 minutes at room temperature.

4. Briefly vortex the tube and then do a quick spin (less than 5000xg) to concentrate the liquid

at the bottom.

5. Store the suspended plasmid at -20°C. The DNA is stable for at least one year from date of

shipping when stored at -20°C.

RefSeq: <u>NM 001037325.1</u>, <u>NP 001032402.1</u>

17q24.1

 RefSeq Size:
 1258 bp

 RefSeq ORF:
 636 bp

 Locus ID:
 201134

 UniProt ID:
 Q8N8E3

Cytogenetics:

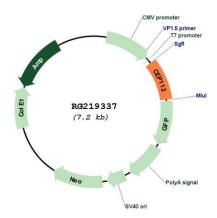
Gene Summary: This gene encodes a coiled-coil domain containing protein that belongs to the cell division

control protein 42 effector protein family. In neurons, it localizes to the cytoplasm of dendrites and is also enriched in the nucleus where it interacts with the RNA polymerase III transcriptional repressor Maf1 to regulate gamma-aminobutyric acid A receptor surface expression. In addition, the protein has been identified as a component of the human centrosome. Alternative splicing results in multiple transcript variants. [provided by RefSeq,

Nov 2014]



Product images:



Circular map for RG219337