

Product datasheet for RG218804

DUSP13 (NM 001007271) Human Tagged ORF Clone

Product data:

Product Type: Expression Plasmids

Product Name: DUSP13 (NM_001007271) Human Tagged ORF Clone

Tag: TurboGFP Symbol: DUSP13

Synonyms: BEDP; DUSP13A; DUSP13B; MDSP; SKRP4; TMDP

Mammalian Cell

Selection:

Neomycin

Vector: pCMV6-AC-GFP (PS100010)

E. coli Selection: Ampicillin (100 ug/mL)

ORF Nucleotide >RG218804 representing NM_001007271
Sequence: Red=Cloning site Blue=ORF Green=Tags(s)

TTTTGTAATACGACTCACTATAGGGCGGCCGGGAATTCGTCGACTGGATCCGGTACCGAGGAGATCTGCC

GCCGCGATCGCC

GAGC

ACGCGTACGCGGCCGCTCGAG - GFP Tag - GTTTAA

Protein Sequence: >RG218804 representing NM_001007271

Red=Cloning site Green=Tags(s)

MAETSLPELGGEDKATPCPSILELEELLRAGKSSCSRVDEVWPNLFIGDAATANNRFELWKLGITHVLNA AHKGLYCQGGPDFYGSSVSYLGVPAHDLPDFDISAYFSSAADFIHRALNTPGAKVLVHCVVGVSRSATLV

LAYLMLHQRLSLRQAVITVRQHRWVFPNRGFLHQLCRLDQQLRGAGQS

TRTRPLE - GFP Tag - V

Restriction Sites: Sgfl-Mlul



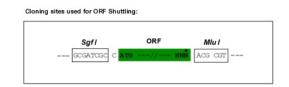
OriGene Technologies, Inc. 9620 Medical Center Drive, Ste 200

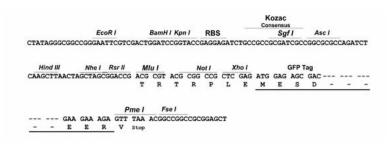
CN: techsupport@origene.cn

Rockville, MD 20850, US Phone: +1-888-267-4436 https://www.origene.com techsupport@origene.com EU: info-de@origene.com



Cloning Scheme:





ACCN: NM_001007271

ORF Size: 564 bp

OTI Disclaimer: Due to the inherent nature of this plasmid, standard methods to replicate additional amounts

of DNA in E. coli are highly likely to result in mutations and/or rearrangements. Therefore, OriGene does not guarantee the capability to replicate this plasmid DNA. Additional amounts of DNA can be purchased from OriGene with batch-specific, full-sequence verification at a reduced cost. Please contact our customer care team at customercom or by

calling 301.340.3188 option 3 for pricing and delivery.

The molecular sequence of this clone aligns with the gene accession number as a point of reference only. However, individual transcript sequences of the same gene can differ through naturally occurring variations (e.g. polymorphisms), each with its own valid existence. This clone is substantially in agreement with the reference, but a complete review of all prevailing

variants is recommended prior to use. More info

OTI Annotation: This clone was engineered to express the complete ORF with an expression tag. Expression

varies depending on the nature of the gene.

Components: The ORF clone is ion-exchange column purified and shipped in a 2D barcoded Matrix tube

containing 10ug of transfection-ready, dried plasmid DNA (reconstitute with 100 ul of water).

Reconstitution Method: 1. Centrifuge at 5,000xg for 5min.

2. Carefully open the tube and add 100ul of sterile water to dissolve the DNA.

3. Close the tube and incubate for 10 minutes at room temperature.

4. Briefly vortex the tube and then do a quick spin (less than 5000xg) to concentrate the liquid

at the bottom.

5. Store the suspended plasmid at -20°C. The DNA is stable for at least one year from date of

shipping when stored at -20°C.

RefSeq: <u>NM 001007271.2</u>



RefSeq Size: 1788 bp

RefSeq ORF: 567 bp Locus ID: 51207 **UniProt ID:** Q6B8I1 10q22.2 Cytogenetics:

Protein Families: Druggable Genome, Phosphatase

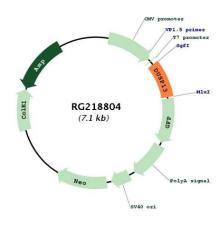
Gene Summary: Members of the protein-tyrosine phosphatase superfamily cooperate with protein kinases to

regulate cell proliferation and differentiation. This superfamily is separated into two families

based on the substrate that is dephosphorylated. One family, the dual specificity

phosphatases (DSPs) acts on both phosphotyrosine and phosphoserine/threonine residues. This gene encodes different but related DSP proteins through the use of non-overlapping open reading frames, alternate splicing, and presumed different transcription promoters. Expression of the distinct proteins from this gene has been found to be tissue specific and the proteins may be involved in postnatal development of specific tissues. A protein encoded by the upstream ORF was found in skeletal muscle, whereas the encoded protein from the downstream ORF was found only in testis. In mouse, a similar pattern of expression was found. Multiple alternatively spliced transcript variants were described, but the full-length sequence of only some were determined. [provided by RefSeq, Jul 2008]

Product images:



Circular map for RG218804