

Product datasheet for RG218700

9620 Medical Center Drive, Ste 200 Rockville, MD 20850, US Phone: +1-888-267-4436 https://www.origene.com techsupport@origene.com EU: info-de@origene.com CN: techsupport@origene.cn

OriGene Technologies, Inc.

DYNLL1 (NM 001037495) Human Tagged ORF Clone

Product data:

Product Type: Expression Plasmids

Product Name: DYNLL1 (NM_001037495) Human Tagged ORF Clone

Tag: TurboGFP Symbol: DYNLL1

Synonyms: DLC1; DLC8; DNCL1; DNCLC1; hdlc1; LC8; LC8a; PIN

Mammalian Cell Neomycin

Selection:

Vector: pCMV6-AC-GFP (PS100010)

E. coli Selection: Ampicillin (100 ug/mL)

ORF Nucleotide >RG218700 representing NM_001037495
Sequence: Red=Cloning site Blue=ORF Green=Tags(s)

TTTTGTAATACGACTCACTATAGGGCGGCCGGGAATTCGTCGACTGGATCCGGTACCGAGGAGATCTGCC

GCCGCGATCGCC

ATGTGCGACCGAAAGGCCGTGATCAAAAATGCGGACATGTCGGAAGAGAGTGCAACAGGACTCGGTGGAGTGCGCTACTCAGGCGCTCGAGAAATACAACATAGAGAAGGACATTGCGGCTCATATCAAGAAGGAATTTGACAAGAAGTACAATCCCACCTGGCATTGCATCGTGGGGAGGAACTTCGGTAGTTATGTGACACATGAAACC

AAACACTTCATCTACTTCTACCTGGGCCAAGTGGCCATTCTTCTGTTCAAATCTGGT

ACGCGTACGCGGCCGCTCGAG - GFP Tag - GTTTAA

Protein Sequence: >RG218700 representing NM_001037495

Red=Cloning site Green=Tags(s)

MCDRKAVIKNADMSEEMQQDSVECATQALEKYNIEKDIAAHIKKEFDKKYNPTWHCIVGRNFGSYVTHET

KHFIYFYLGQVAILLFKSG

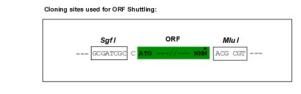
TRTRPLE - GFP Tag - V

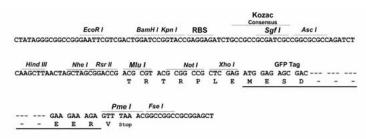
Restriction Sites: Sgfl-Mlul



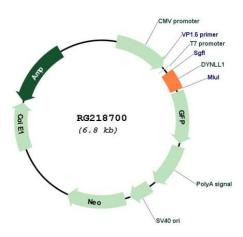


Cloning Scheme:





Plasmid Map:



ACCN: NM_001037495

ORF Size: 267 bp

OTI Disclaimer: The molecular sequence of this clone aligns with the gene accession number as a point of

reference only. However, individual transcript sequences of the same gene can differ through naturally occurring variations (e.g. polymorphisms), each with its own valid existence. This clone is substantially in agreement with the reference, but a complete review of all prevailing

variants is recommended prior to use. More info



DYNLL1 (NM_001037495) Human Tagged ORF Clone - RG218700

OTI Annotation: This clone was engineered to express the complete ORF with an expression tag. Expression

varies depending on the nature of the gene.

Components: The ORF clone is ion-exchange column purified and shipped in a 2D barcoded Matrix tube

containing 10ug of transfection-ready, dried plasmid DNA (reconstitute with 100 ul of water).

Reconstitution Method: 1. Centrifuge at 5,000xg for 5min.

2. Carefully open the tube and add 100ul of sterile water to dissolve the DNA.

3. Close the tube and incubate for 10 minutes at room temperature.

4. Briefly vortex the tube and then do a quick spin (less than 5000xg) to concentrate the liquid

at the bottom.

5. Store the suspended plasmid at -20°C. The DNA is stable for at least one year from date of

shipping when stored at -20°C.

RefSeq: <u>NM 001037495.2</u>

 RefSeq Size:
 747 bp

 RefSeq ORF:
 270 bp

 Locus ID:
 8655

 UniProt ID:
 P63167

 Cytogenetics:
 12q24.31

Gene Summary: Cytoplasmic dyneins are large enzyme complexes with a molecular mass of about 1,200 kD.

They contain two force-producing heads formed primarily from dynein heavy chains, and stalks linking the heads to a basal domain, which contains a varying number of accessory intermediate chains. The complex is involved in intracellular transport and motility. The protein described in this record is a light chain and exists as part of this complex but also physically interacts with and inhibits the activity of neuronal nitric oxide synthase. Binding of this protein destabilizes the neuronal nitric oxide synthase dimer, a conformation necessary for activity, and it may regulate numerous biologic processes through its effects on nitric oxide synthase activity. Alternate transcriptional splice variants have been characterized.

[provided by RefSeq, Jul 2008]