

Product datasheet for RG218646

MARCHF2 (NM 001005416) Human Tagged ORF Clone

Product data:

Product Type: Expression Plasmids

Product Name: MARCHF2 (NM_001005416) Human Tagged ORF Clone

Tag: TurboGFP Symbol: MARCHF2

Synonyms: HSPC240; MARCH-II; MARCH2; RNF172

Mammalian Cell Neomycin

Selection:

Vector: pCMV6-AC-GFP (PS100010)

E. coli Selection: Ampicillin (100 ug/mL)

ORF Nucleotide >RG218646 representing NM_001005416
Sequence: Red=Cloning site Blue=ORF Green=Tags(s)

TTTTGTAATACGACTCACTATAGGGCGGCCGGGAATTCGTCGACTGGATCCGGTACCGAGGAGATCTGCC

GCCGCGATCGCC

ATGACGACGGGTGACTGCTGCCACCTCCCGGGCTCCCTGTGTGACTGCTCCGGCAGCCCTGCCTTCTCCA
AGGTCGTGGAGGCTACGGGCCTCGGACCGCCCCAGTATGTGGCACAGGTGACTTCAAGGGATGGCCGGCT
CCTCTCCACCGTCATCCGTGCCTTGGACACACCGAGTGATGGTCCTTTCTGCCGGATCTGCCATGAGGGA
GCGAACGGGGAGTGCTTGCTGTCCCCGTGTGGCTGCACCGGCACGCTGGGTGCCGTGCATAAGAGCTGTC
TGGAGAAGTGGCTTTCCTCATCTAACACCAGCTACTGCGAGCTGTGCCACACGGAGTTTGCAGTGGAGAA
ACGGCCTCGACCCCTCACAGAGGTCTCCTTCCGCTACCACTGCCAGCTGTACTCCGAGTGGAGAAAGACC
AACCAGAAAGTTCGCCTGAAGATCCGGGAGGGCCGCCCAGCATTCTCCACTGGCAG

CTGGACTCCTGAAGAAGGTGGCAGAGGAGACACCAGTA

ACGCGTACGCGGCCGCTCGAG - GFP Tag - GTTTAA

Protein Sequence: >RG218646 representing NM_001005416

Red=Cloning site Green=Tags(s)

NQKVRLKIREADSPEGPQHSPLAAGLLKKVAEETPV

TRTRPLE - GFP Tag - V

Restriction Sites: Sgfl-Mlul



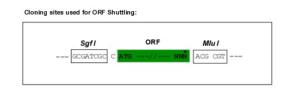
OriGene Technologies, Inc. 9620 Medical Center Drive, Ste 200

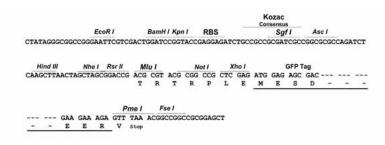
CN: techsupport@origene.cn

Rockville, MD 20850, US Phone: +1-888-267-4436 https://www.origene.com techsupport@origene.com EU: info-de@origene.com



Cloning Scheme:





ACCN: NM_001005416

ORF Size: 528 bp

OTI Disclaimer: Due to the inherent nature of this plasmid, standard methods to replicate additional amounts

of DNA in E. coli are highly likely to result in mutations and/or rearrangements. Therefore, OriGene does not guarantee the capability to replicate this plasmid DNA. Additional amounts of DNA can be purchased from OriGene with batch-specific, full-sequence verification at a reduced cost. Please contact our customer care team at customercom or by

calling 301.340.3188 option 3 for pricing and delivery.

The molecular sequence of this clone aligns with the gene accession number as a point of reference only. However, individual transcript sequences of the same gene can differ through naturally occurring variations (e.g. polymorphisms), each with its own valid existence. This clone is substantially in agreement with the reference, but a complete review of all prevailing variants is recommended prior to use. <u>More info</u>

OTI Annotation: This clone was engineered to express the complete ORF with an expression tag. Expression

varies depending on the nature of the gene.

Components: The ORF clone is ion-exchange column purified and shipped in a 2D barcoded Matrix tube

containing 10ug of transfection-ready, dried plasmid DNA (reconstitute with 100 ul of water).

Reconstitution Method: 1. Centrifuge at 5,000xg for 5min.

- 2. Carefully open the tube and add 100ul of sterile water to dissolve the DNA.
- 3. Close the tube and incubate for 10 minutes at room temperature.
- 4. Briefly vortex the tube and then do a quick spin (less than 5000xg) to concentrate the liquid at the bottom.
- 5. Store the suspended plasmid at -20°C. The DNA is stable for at least one year from date of shipping when stored at -20°C.



RefSeq: <u>NM 001005416.2</u>

RefSeq Size: 1224 bp
RefSeq ORF: 531 bp
Locus ID: 51257
UniProt ID: Q9P0N8
Cytogenetics: 19p13.2

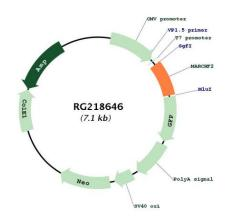
Protein Families: Druggable Genome, Transmembrane

Gene Summary: MARCH2 is a member of the MARCH family of membrane-bound E3 ubiquitin ligases (EC

6.3.2.19). MARCH enzymes add ubiquitin (see MIM 191339) to target lysines in substrate proteins, thereby signaling their vesicular transport between membrane compartments. MARCH2 reduces surface accumulation of several glycoproteins and appears to regulate early endosome-to-trans-Golgi network (TGN) trafficking (Bartee et al., 2004 [PubMed 14722266];

Nakamura et al., 2005 [PubMed 15689499]).[supplied by OMIM, Mar 2010]

Product images:



Circular map for RG218646