

Product datasheet for RG218560

KRTAP8-1 (NM 175857) Human Tagged ORF Clone

Product data:

Product Type: Expression Plasmids

Product Name: KRTAP8-1 (NM_175857) Human Tagged ORF Clone

Tag: TurboGFP
Symbol: KRTAP8-1
Synonyms: KAP8.1

Mammalian Cell Neomycin

Selection:

Vector: pCMV6-AC-GFP (PS100010)

E. coli Selection: Ampicillin (100 ug/mL)

ORF Nucleotide >RG218560 representing NM_175857

Sequence: Red=Cloning site Blue=ORF Green=Tags(s)

TTTTGTAATACGACTCACTATAGGGCGGCCGGGAATTCGTCGACTGGATCCGGTACCGAGGAGATCTGCC

GCCGCGATCGCC

ATGCTCTGCGACAACTTCCCCGGGGCTGTCTTCCCAGGATGCTACTGGGGCAGCTATGGCTACCCGCTGGGATATAGCGTTGGCTGTGGCTATGGCAGCACCTACTCTCCAGTGGGCTATGGCTATGGCTACAGCTACAA

CGGCTGTGGGGCTTTCGGCTACAGGAGATACTCGCCATTTGCTCTCTAC

ACGCGTACGCGGCCGCTCGAG - GFP Tag - GTTTAA

Protein Sequence: >RG218560 representing NM_175857

Red=Cloning site Green=Tags(s)

MLCDNFPGAVFPGCYWGSYGYPLGYSVGCGYGSTYSPVGYGFGYGYNGCGAFGYRRYSPFALY

TRTRPLE - GFP Tag - V

Restriction Sites: Sgfl-Mlul



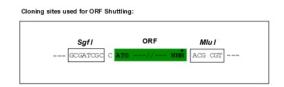
OriGene Technologies, Inc. 9620 Medical Center Drive, Ste 200

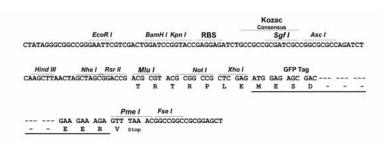
CN: techsupport@origene.cn

Rockville, MD 20850, US Phone: +1-888-267-4436 https://www.origene.com techsupport@origene.com EU: info-de@origene.com



Cloning Scheme:





ACCN: NM_175857

ORF Size: 189 bp

OTI Disclaimer: The molecular sequence of this clone aligns with the gene accession number as a point of

reference only. However, individual transcript sequences of the same gene can differ through naturally occurring variations (e.g. polymorphisms), each with its own valid existence. This clone is substantially in agreement with the reference, but a complete review of all prevailing

variants is recommended prior to use. More info

OTI Annotation: This clone was engineered to express the complete ORF with an expression tag. Expression

varies depending on the nature of the gene.

Components: The ORF clone is ion-exchange column purified and shipped in a 2D barcoded Matrix tube

containing 10ug of transfection-ready, dried plasmid DNA (reconstitute with 100 ul of water).

Reconstitution Method: 1. Centrifuge at 5,000xg for 5min.

2. Carefully open the tube and add 100ul of sterile water to dissolve the DNA.

3. Close the tube and incubate for 10 minutes at room temperature.

4. Briefly vortex the tube and then do a quick spin (less than 5000xg) to concentrate the liquid

at the bottom.

5. Store the suspended plasmid at -20°C. The DNA is stable for at least one year from date of

shipping when stored at -20°C.



Note: Plasmids are not sterile. For experiments where strict sterility is required, filtration with

0.22um filter is required.

RefSeq: <u>NM 175857.4</u>

 RefSeq Size:
 573 bp

 RefSeq ORF:
 192 bp

 Locus ID:
 337879

 UniProt ID:
 Q8IUC2

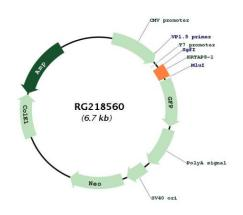
 Cytogenetics:
 21q22.11

Gene Summary: In the hair cortex, hair keratin intermediate filaments are embedded in an interfilamentous

matrix, consisting of hair keratin-associated proteins (KRTAP), which are essential for the formation of a rigid and resistant hair shaft through their extensive disulfide bond cross-linking with abundant cysteine residues of hair keratins. The matrix proteins include the high-

sulfur and high-glycine-tyrosine keratins.[UniProtKB/Swiss-Prot Function]

Product images:



Circular map for RG218560