

Product datasheet for RG218371

9620 Medical Center Drive, Ste 200 Rockville, MD 20850, US Phone: +1-888-267-4436 https://www.origene.com techsupport@origene.com EU: info-de@origene.com

CN: techsupport@origene.cn

OriGene Technologies, Inc.

Decorin (DCN) (NM_133507) Human Tagged ORF Clone

Product data:

Product Type: Expression Plasmids

Product Name: Decorin (DCN) (NM 133507) Human Tagged ORF Clone

Tag: TurboGFP Symbol: Decorin

Synonyms: CSCD; DSPG2; PG40; PGII; PGS2; SLRR1B

Mammalian Cell Neomycin

Selection:

Vector: pCMV6-AC-GFP (PS100010)

E. coli Selection: Ampicillin (100 ug/mL)

ORF Nucleotide >RG218371 representing NM_133507

Sequence: Red=Cloning site Blue=ORF Green=Tags(s)

TTTTGTAATACGACTCACTATAGGGCGGCCGGGAATTCGTCGACTGGATCCGGTACCGAGGAGATCTGCC

GCCGCGATCGCC

ATGAAGGCCACTATCATCCTCCTTCTGCTTGCACAAGTTTCCTGGGCTGGACCGTTTCAACAGAGAGGCT
TATTTGACTTTATGCTAGAAGATGAGGCTTCTGGGATAGGCCCAGAAGTTCCTGATGACCGCGACTTCGA
GCCCTCCCTAGGCCCAGTGTGCCCCTTCCGCTGTCAATGCCATCTTCGAGTGGTCCAGTGTTCTGATTTG

GGTTGTCTACCTTCA

ACGCGTACGCGGCCGCTCGAG - GFP Tag - GTTTAA

Protein Sequence: >RG218371 representing NM_133507

Red=Cloning site Green=Tags(s)

MKATIILLLAQVSWAGPFQQRGLFDFMLEDEASGIGPEVPDDRDFEPSLGPVCPFRCQCHLRVVQCSDL

GCLPS

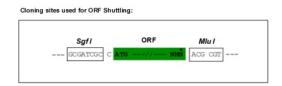
TRTRPLE - GFP Tag - V

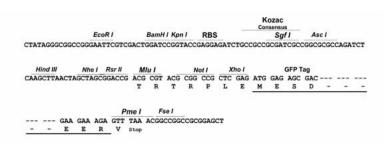
Restriction Sites: Sgfl-Mlul





Cloning Scheme:





ACCN: NM_133507

ORF Size: 225 bp

OTI Disclaimer: The molecular sequence of this clone aligns with the gene accession number as a point of

reference only. However, individual transcript sequences of the same gene can differ through naturally occurring variations (e.g. polymorphisms), each with its own valid existence. This clone is substantially in agreement with the reference, but a complete review of all prevailing

variants is recommended prior to use. More info

OTI Annotation: This clone was engineered to express the complete ORF with an expression tag. Expression

varies depending on the nature of the gene.

Components: The ORF clone is ion-exchange column purified and shipped in a 2D barcoded Matrix tube

containing 10ug of transfection-ready, dried plasmid DNA (reconstitute with 100 ul of water).

Reconstitution Method: 1. Centrifuge at 5,000xg for 5min.

2. Carefully open the tube and add 100ul of sterile water to dissolve the DNA.

3. Close the tube and incubate for 10 minutes at room temperature.

4. Briefly vortex the tube and then do a quick spin (less than 5000xg) to concentrate the liquid

at the bottom.

5. Store the suspended plasmid at -20°C. The DNA is stable for at least one year from date of

shipping when stored at -20°C.

RefSeq: <u>NM 133507.3</u>

RefSeq Size: 1223 bp



 RefSeq ORF:
 228 bp

 Locus ID:
 1634

 UniProt ID:
 P07585

 Cytogenetics:
 12q21.33

Protein Families: Druggable Genome, Secreted Protein

Protein Pathways: TGF-beta signaling pathway

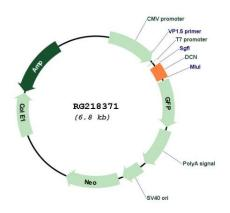
Gene Summary: This gene encodes a member of the small leucine-rich proteoglycan family of proteins.

Alternative splicing results in multiple transcript variants, at least one of which encodes a preproprotein that is proteolytically processed to generate the mature protein. This protein plays a role in collagen fibril assembly. Binding of this protein to multiple cell surface receptors mediates its role in tumor suppression, including a stimulatory effect on autophagy and inflammation and an inhibitory effect on angiogenesis and tumorigenesis. This gene and

the related gene biglycan are thought to be the result of a gene duplication. Mutations in this gene are associated with congenital stromal corneal dystrophy in human patients. [provided

by RefSeq, Nov 2015]

Product images:



Circular map for RG218371