

Product datasheet for RG218239

9620 Medical Center Drive, Ste 200 Rockville, MD 20850, US Phone: +1-888-267-4436 https://www.origene.com techsupport@origene.com EU: info-de@origene.com CN: techsupport@origene.cn

OriGene Technologies, Inc.

ARPP21 (NM 001025068) Human Tagged ORF Clone

Product data:

Product Type: Expression Plasmids

Product Name: ARPP21 (NM_001025068) Human Tagged ORF Clone

Tag: TurboGFP Symbol: ARPP21

Synonyms: ARPP-21; R3HDM3; RCS; TARPP

Mammalian Cell Neomycin

Selection:

Vector: pCMV6-AC-GFP (PS100010)

E. coli Selection: Ampicillin (100 ug/mL)

ORF Nucleotide >RG218239 representing NM_001025068
Sequence: Red=Cloning site Blue=ORF Green=Tags(s)

TTTTGTAATACGACTCACTATAGGGCGGCCGGGAATTCGTCGACTGGATCCGGTACCGAGGAGATCTGCC

GCCGCGATCGCC

GTCTGTGAGGAATCTTCTGCCAGACCAGGAGGTGAAAGTCTTCAGGATCAGACTCTC

ACGCGTACGCGGCCGCTCGAG - GFP Tag - GTTTAA

Protein Sequence: >RG218239 representing NM_001025068

Red=Cloning site Green=Tags(s)

MSEQGDLNQAIAEEGGTEQETATPENGIVKSESLDEEEKLELQRRLEAQNQERRKSKSGAGKGKLTRSLA

VCEESSARPGGESLQDQTL

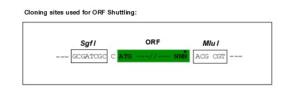
TRTRPLE - GFP Tag - V

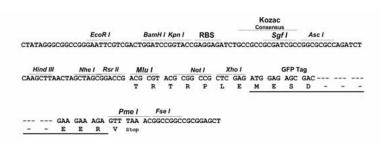
Restriction Sites: Sgfl-Mlul



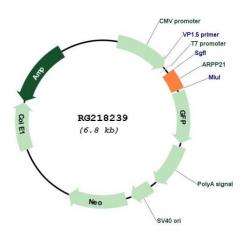


Cloning Scheme:





Plasmid Map:



ACCN: NM_001025068

ORF Size: 267 bp

OTI Disclaimer: The molecular sequence of this clone aligns with the gene accession number as a point of

reference only. However, individual transcript sequences of the same gene can differ through naturally occurring variations (e.g. polymorphisms), each with its own valid existence. This clone is substantially in agreement with the reference, but a complete review of all prevailing

variants is recommended prior to use. More info



ARPP21 (NM_001025068) Human Tagged ORF Clone - RG218239

OTI Annotation: This clone was engineered to express the complete ORF with an expression tag. Expression

varies depending on the nature of the gene.

Components: The ORF clone is ion-exchange column purified and shipped in a 2D barcoded Matrix tube

containing 10ug of transfection-ready, dried plasmid DNA (reconstitute with 100 ul of water).

Reconstitution Method: 1. Centrifuge at 5,000xg for 5min.

2. Carefully open the tube and add 100ul of sterile water to dissolve the DNA.

3. Close the tube and incubate for 10 minutes at room temperature.

4. Briefly vortex the tube and then do a quick spin (less than 5000xg) to concentrate the liquid

at the bottom.

5. Store the suspended plasmid at -20°C. The DNA is stable for at least one year from date of

shipping when stored at -20°C.

RefSeq: <u>NM 001025068.1</u>, <u>NP 001020239.1</u>

RefSeq Size: 2409 bp
RefSeq ORF: 270 bp
Locus ID: 10777
UniProt ID: Q9UBL0
Cytogenetics: 3p22.3

Gene Summary: This gene encodes a cAMP-regulated phosphoprotein. The encoded protein is enriched in the

caudate nucleus and cerebellar cortex. A similar protein in mouse may be involved in

regulating the effects of dopamine in the basal ganglia. Alternate splicing results in multiple

transcript variants. [provided by RefSeq, Jun 2012]