

Product datasheet for RG218124

FCHO2 (NM_138782) Human Tagged ORF Clone

Product data:

Product Type: Expression Plasmids

Product Name: FCHO2 (NM_138782) Human Tagged ORF Clone

Tag: TurboGFP

Symbol: FCHO2

Mammalian Cell Neomycin

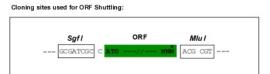
Selection:

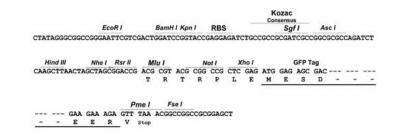
Vector: pCMV6-AC-GFP (PS100010)

E. coli Selection: Ampicillin (100 ug/mL)

Restriction Sites: Sgfl-Mlul

Cloning Scheme:





ACCN: NM_138782

ORF Size: 2430 bp



OriGene Technologies, Inc. 9620 Medical Center Drive, Ste 200

CN: techsupport@origene.cn

Rockville, MD 20850, US Phone: +1-888-267-4436 https://www.origene.com techsupport@origene.com EU: info-de@origene.com

FCHO2 (NM_138782) Human Tagged ORF Clone - RG218124

OTI Disclaimer: The molecular sequence of this clone aligns with the gene accession number as a point of

reference only. However, individual transcript sequences of the same gene can differ through naturally occurring variations (e.g. polymorphisms), each with its own valid existence. This clone is substantially in agreement with the reference, but a complete review of all prevailing

variants is recommended prior to use. More info

OTI Annotation: This clone was engineered to express the complete ORF with an expression tag. Expression

varies depending on the nature of the gene.

Components: The ORF clone is ion-exchange column purified and shipped in a 2D barcoded Matrix tube

containing 10ug of transfection-ready, dried plasmid DNA (reconstitute with 100 ul of water).

Reconstitution Method: 1. Centrifuge at 5,000xg for 5min.

2. Carefully open the tube and add 100ul of sterile water to dissolve the DNA.

3. Close the tube and incubate for 10 minutes at room temperature.

4. Briefly vortex the tube and then do a quick spin (less than 5000xg) to concentrate the liquid

at the bottom.

5. Store the suspended plasmid at -20°C. The DNA is stable for at least one year from date of

shipping when stored at -20°C.

Note: Plasmids are not sterile. For experiments where strict sterility is required, filtration with

0.22um filter is required.

RefSeq: <u>NM 138782.1</u>, <u>NP 620137.1</u>

5q13.2

 RefSeq Size:
 4909 bp

 RefSeq ORF:
 2433 bp

 Locus ID:
 115548

 UniProt ID:
 Q0]RZ9

Cytogenetics:

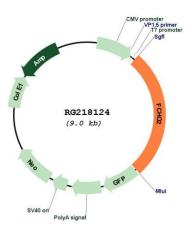
Gene Summary: Functions in an early step of clathrin-mediated endocytosis. Has both a membrane

binding/bending activity and the ability to recruit proteins essential to the formation of functional clathrin-coated pits. Has a lipid-binding activity with a preference for membranes enriched in phosphatidylserine and phosphoinositides (Pi(4,5) biphosphate) like the plasma membrane. Its membrane-bending activity might be important for the subsequent action of clathrin and adaptors in the formation of clathrin-coated vesicles. Involved in adaptor protein complex AP-2-dependent endocytosis of the transferrin receptor, it also functions in the AP-2-

independent endocytosis of the LDL receptor.[UniProtKB/Swiss-Prot Function]



Product images:



Circular map for RG218124