

## **Product datasheet for RG217972**

# DEFB136 (NM 001033018) Human Tagged ORF Clone

**Product data:** 

**Product Type:** Expression Plasmids

**Product Name:** DEFB136 (NM\_001033018) Human Tagged ORF Clone

Tag: TurboGFP

Symbol: DEFB136

Synonyms: DEFB137

Mammalian Cell Neomycin

Selection:

Vector: pCMV6-AC-GFP (PS100010)

E. coli Selection: Ampicillin (100 ug/mL)

ORF Nucleotide >RG217972 representing NM\_001033018
Sequence: Red=Cloning site Blue=ORF Green=Tags(s)

TTTTGTAATACGACTCACTATAGGGCGGCCGGGAATTCGTCGACTGGATCCGGTACCGAGGAGATCTGCC

GCCGCGATCGCC

ATGAACCTCTGTCTTTCTGCATTACTCTTTTTCCTGGTGATCTTACTGCCTTCAGGAAAAGGTATGTTTGGGAATGATGGAGTCAAAGTTCGCACCTGCACTAGCCAGAAAGCCGTATGTTTCTTCGGGTGTCCGCCAGGATACAGGTGGATTGCGTTCTGCCACAATATTCTGTCTTTGCTGTAAAAATATGACACGTTTTCAACCCCCG

CAAGCCAAAGATCCATGGGTTCAT

ACGCGTACGCGGCCGCTCGAG - GFP Tag - GTTTAA

Protein Sequence: >RG217972 representing NM\_001033018

Red=Cloning site Green=Tags(s)

MNLCLSALLFFLVILLPSGKGMFGNDGVKVRTCTSQKAVCFFGCPPGYRWIAFCHNILSCCKNMTRFQPP

QAKDPWVH

TRTRPLE - GFP Tag - V

Restriction Sites: Sgfl-Mlul



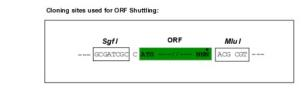
**OriGene Technologies, Inc.** 9620 Medical Center Drive, Ste 200

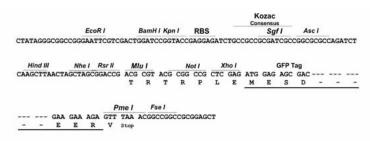
CN: techsupport@origene.cn

Rockville, MD 20850, US Phone: +1-888-267-4436 https://www.origene.com techsupport@origene.com EU: info-de@origene.com

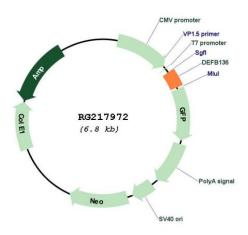


#### **Cloning Scheme:**





#### Plasmid Map:



ACCN: NM\_001033018

ORF Size: 234 bp

**OTI Disclaimer:** The molecular sequence of this clone aligns with the gene accession number as a point of

reference only. However, individual transcript sequences of the same gene can differ through naturally occurring variations (e.g. polymorphisms), each with its own valid existence. This clone is substantially in agreement with the reference, but a complete review of all prevailing

variants is recommended prior to use. More info



### DEFB136 (NM\_001033018) Human Tagged ORF Clone - RG217972

**OTI Annotation:** This clone was engineered to express the complete ORF with an expression tag. Expression

varies depending on the nature of the gene.

**Components:** The ORF clone is ion-exchange column purified and shipped in a 2D barcoded Matrix tube

containing 10ug of transfection-ready, dried plasmid DNA (reconstitute with 100 ul of water).

**Reconstitution Method:** 1. Centrifuge at 5,000xg for 5min.

2. Carefully open the tube and add 100ul of sterile water to dissolve the DNA.

3. Close the tube and incubate for 10 minutes at room temperature.

4. Briefly vortex the tube and then do a quick spin (less than 5000xg) to concentrate the liquid

at the bottom.

5. Store the suspended plasmid at -20°C. The DNA is stable for at least one year from date of

shipping when stored at -20°C.

RefSeq: <u>NM 001033018.2</u>, <u>NP 001028190.2</u>

RefSeq Size: 237 bp
RefSeq ORF: 237 bp
Locus ID: 613210
UniProt ID: Q30KP8
Cytogenetics: 8p23.1

**Gene Summary:** Defensins are cysteine-rich cationic polypeptides that are important in the immunologic

response to invading microorganisms. The antimicrobial protein encoded by this gene is secreted and is a member of the beta defensin protein family. Beta defensin genes are found in several clusters throughout the genome, with this gene mapping to a cluster at 8p23.

[provided by RefSeq, Nov 2014]