

Product datasheet for RG217509

HFE (NM_139004) Human Tagged ORF Clone

Product data:

Product Type: Expression Plasmids

Product Name: HFE (NM_139004) Human Tagged ORF Clone

Tag: TurboGFP

Symbol: HFE

Synonyms: HFE1; HH; HLA-H; MVCD7; TFQTL2

Mammalian Cell Neomycin

Selection:

Vector: pCMV6-AC-GFP (PS100010)

E. coli Selection: Ampicillin (100 ug/mL)

ORF Nucleotide >RG217509 representing NM_139004

Sequence: Red=Cloning site Blue=ORF Green=Tags(s)

TTTTGTAATACGACTCACTATAGGGCGGCCGGGAATTCGTCGACTGGATCCGGTACCGAGGAGATCTGCC

GCCGCGATCGCC

ATGGGCCCGCGAGCCAGGCCGGCGCTTCTCCTCCTGATGCTTTTGCAGACCGCGGTCCTGCAGGGGCGCTTGCTGCTTCACCGCGGTCCAGGGGCGCCTTGCTGCACTACCTCTCATGATGCTCTAGAGCAGGACCTTGGTCTTTCCTTGTTTGAAGCTTTTGGGCTACGTGGATGACCAGGTGTCCTTCATGATCATGAGAGTCGCCGTGTGGAGCCCCGAACTCCATGGGTTTCCAGTAGAATTTCAAGCCAGATGTGGCTGCAGCTGAGTCAGAGTCTGAAAGGGTGGGATCACATGTTCACTGTTGACTTCTGGACTATTATGGAAAATCACAACCACAGCAAGGTGCCTCCTTTGGTGAAGGTGACCACTCTACAGTGACCACTCTACGGTGTCGGGCCTTGAACTACTACCCCCAGAACATCACCATGAAGTGGCTGAAGGATAAGCAGCCAATGGATGCCAAGGAGTTCGAACCTAAAGACGTATTGCCCAATGGGGATGGGACCTACCAGGGCTGGATCAGCCTCTTTGTGATCTGGGAAGCCCCTCACCGTCTGGCACCCTCATTGTGATCTTGGAGCCCCTCACCGTCTTGCCCCTAGTCATTTGTACTTGAACTTTTGTTCATTAGGAATTTTTGTTCATAAATATTTAAGGAAGAGGCAGGGTTCAAGAGGAGCCCATGGGGCACCTAACCTGAACTTAGCTGAACTTAACGTGAACTTAACGTGAACTTCAGAGGAGCCCTCAACGTCATCTAGCTGAACGTGAG

ACGCGTACGCGGCCGCTCGAG - GFP Tag - GTTTAA



OriGene Technologies, Inc. 9620 Medical Center Drive, Ste 200

CN: techsupport@origene.cn

Rockville, MD 20850, US Phone: +1-888-267-4436 https://www.origene.com techsupport@origene.com EU: info-de@origene.com



Protein Sequence:

>RG217509 representing NM_139004 Red=Cloning site Green=Tags(s)


MGPRARPALLLLMLLQTAVLQGRLLRSHSLHYLFMGASEQDLGLSLFEALGYVDDQLFVFYDHESRRVEP RTPWVSSRISSQMWLQLSQSLKGWDHMFTVDFWTIMENHNHSKVPPLVKVTHHVTSSVTTLRCRALNYYP QNITMKWLKDKQPMDAKEFEPKDVLPNGDGTYQGWITLAVPPGEEQRYTCQVEHPGLDQPLIVIWEPSPS GTLVIGVISGIAVFVVILFIGILFIILRKRQGSRGAMGHYVLAERE

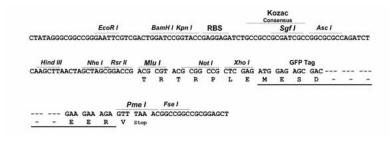
TRTRPLE - GFP Tag - V

Restriction Sites:

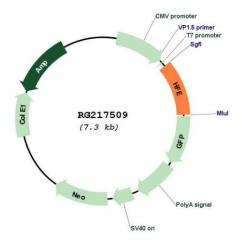
Sgfl-Mlul

Cloning Scheme:





Plasmid Map:



ACCN: NM_139004

ORF Size: 768 bp

HFE (NM_139004) Human Tagged ORF Clone - RG217509

OTI Disclaimer: The molecular sequence of this clone aligns with the gene accession number as a point of

reference only. However, individual transcript sequences of the same gene can differ through naturally occurring variations (e.g. polymorphisms), each with its own valid existence. This clone is substantially in agreement with the reference, but a complete review of all prevailing

variants is recommended prior to use. More info

OTI Annotation: This clone was engineered to express the complete ORF with an expression tag. Expression

varies depending on the nature of the gene.

Components: The ORF clone is ion-exchange column purified and shipped in a 2D barcoded Matrix tube

containing 10ug of transfection-ready, dried plasmid DNA (reconstitute with 100 ul of water).

Reconstitution Method: 1. Centrifuge at 5,000xg for 5min.

2. Carefully open the tube and add 100ul of sterile water to dissolve the DNA.

3. Close the tube and incubate for 10 minutes at room temperature.

4. Briefly vortex the tube and then do a quick spin (less than 5000xg) to concentrate the liquid

at the bottom.

5. Store the suspended plasmid at -20°C. The DNA is stable for at least one year from date of

shipping when stored at -20°C.

RefSeq: <u>NM 139004.3</u>

 RefSeq Size:
 1946 bp

 RefSeq ORF:
 771 bp

 Locus ID:
 3077

 UniProt ID:
 Q30201

Cytogenetics: 6p22.2

Protein Families: Druggable Genome, Transmembrane

Gene Summary: The protein encoded by this gene is a membrane protein that is similar to MHC class I-type

proteins and associates with beta2-microglobulin (beta2M). It is thought that this protein functions to regulate iron absorption by regulating the interaction of the transferrin receptor with transferrin. The iron storage disorder, hereditary haemochromatosis, is a recessive genetic disorder that results from defects in this gene. At least nine alternatively spliced variants have been described for this gene. Additional variants have been found but their full-

length nature has not been determined. [provided by RefSeq, Jul 2008]