

## **Product datasheet for RG217125**

# BOLA3 (NM 001035505) Human Tagged ORF Clone

**Product data:** 

**Product Type:** Expression Plasmids

**Product Name:** BOLA3 (NM 001035505) Human Tagged ORF Clone

Tag: TurboGFP

Symbol: BOLA3

Synonyms: MMDS2

Mammalian Cell Neomycin

Selection:

Vector: pCMV6-AC-GFP (PS100010)

E. coli Selection: Ampicillin (100 ug/mL)

ORF Nucleotide >RG217125 representing NM\_001035505 Sequence: Red=Cloning site Blue=ORF Green=Tags(s)

TTTTGTAATACGACTCACTATAGGGCGGCCGGGAATTCGTCGACTGGATCCGGTACCGAGGAGATCTGCC

GCCGCGATCGCC

ATGGCTGCATGGAGCCCGGCCGCGGCAGCGCCTCTCCTCCGCGGGATCCGCGGGCTTCCACTTCACCATC
GGATGTTTGCCACTCAGACTGAGGGGGAGCTCAGAGTGACCCAAATTCTCAAAGAAAAGTTTCCACGAGC
TACAGCTATAAAAGTCACTGACATTTCAGGCACTAAAAGAAGAAATCAAAGAGATGCATGGATTGCGGAT
ATTTACCTCTGTCCCCAAACGCTGACCACGCCCTGGCTGCATAGATGCTGCTTCATAAGACCTTGGATGA

ACTTCACTGACATCATTCTTCCC

ACGCGTACGCGGCCGCTCGAG - GFP Tag - GTTTAA

Protein Sequence: >RG217125 representing NM\_001035505

Red=Cloning site Green=Tags(s)

MAAWSPAAAAPLLRGIRGLPLHHRMFATQTEGELRVTQILKEKFPRATAIKVTDISGTKRRNQRDAWIAD

IYLCPQTLTTPWLHRCCCLRPWMNFTDIILP

TRTRPLE - GFP Tag - V

**Restriction Sites:** Sgfl-Mlul




**OriGene Technologies, Inc.** 9620 Medical Center Drive, Ste 200

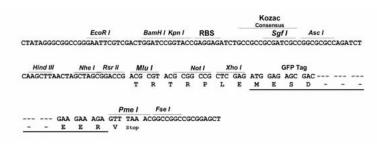
CN: techsupport@origene.cn

Rockville, MD 20850, US Phone: +1-888-267-4436 https://www.origene.com techsupport@origene.com EU: info-de@origene.com

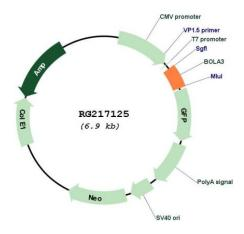


#### **Cloning Scheme:**





#### Plasmid Map:



**ACCN:** NM\_001035505

ORF Size: 303 bp

**OTI Disclaimer:** The molecular sequence of this clone aligns with the gene accession number as a point of

reference only. However, individual transcript sequences of the same gene can differ through naturally occurring variations (e.g. polymorphisms), each with its own valid existence. This clone is substantially in agreement with the reference, but a complete review of all prevailing

variants is recommended prior to use. More info



### **BOLA3 (NM\_001035505) Human Tagged ORF Clone - RG217125**

OTI Annotation: This clone was engineered to express the complete ORF with an expression tag. Expression

varies depending on the nature of the gene.

**Components:** The ORF clone is ion-exchange column purified and shipped in a 2D barcoded Matrix tube

containing 10ug of transfection-ready, dried plasmid DNA (reconstitute with 100 ul of water).

**Reconstitution Method:** 1. Centrifuge at 5,000xg for 5min.

2. Carefully open the tube and add 100ul of sterile water to dissolve the DNA.

3. Close the tube and incubate for 10 minutes at room temperature.

4. Briefly vortex the tube and then do a quick spin (less than 5000xg) to concentrate the liquid

at the bottom.

5. Store the suspended plasmid at -20°C. The DNA is stable for at least one year from date of

shipping when stored at -20°C.

**RefSeq:** <u>NM 001035505.2</u>

 RefSeq Size:
 465 bp

 RefSeq ORF:
 306 bp

 Locus ID:
 388962

 UniProt ID:
 Q53S33

 Cytogenetics:
 2p13.1

**Protein Families:** Transcription Factors

**Gene Summary:** This gene encodes a protein that plays an essential role in the production of iron-sulfur (Fe-S)

clusters for the normal maturation of lipoate-containing 2-oxoacid dehydrogenases, and for the assembly of the mitochondrial respiratory chain complexes. Mutation in this gene has been associated with multiple mitochondrial dysfunctions syndrome-2. Two alternatively spliced transcript variants encoding different isoforms with distinct subcellular localization

have been reported for this gene (PMID:21944046). [provided by RefSeq, Dec 2011]