

Product datasheet for RG216197

ATP5MC1 (NM 001002027) Human Tagged ORF Clone

Product data:

Product Type: Expression Plasmids

Product Name: ATP5MC1 (NM_001002027) Human Tagged ORF Clone

Tag: TurboGFP Symbol: ATP5MC1

Synonyms: ATP5A; ATP5G; ATP5G1

Mammalian Cell Neomycin

Selection:

Vector: pCMV6-AC-GFP (PS100010)

E. coli Selection: Ampicillin (100 ug/mL)

ORF Nucleotide >RG216197 representing NM_001002027
Sequence: Red=Cloning site Blue=ORF Green=Tags(s)

TTTTGTAATACGACTCACTATAGGGCGGCCGGGAATTCGTCGACTGGATCCGGTACCGAGGAGATCTGCC

GCCGCGATCGCC

ATGCAGACCGCCGGGGCATTATTCATTTCTCCAGCTCTGATCCGCTGTTGTACCAGGGGTCTAATCAGGC CTGTGTCTGCCTCCTTCTTGAATAGCCCAGTGAATTCATCTAAACAGCCTTCCTACAGCAACTTCCCACT CCAGGTGGCCAGACGGGAGTTCCAGACCAGTTGTCTCCCGGGACATTGACACAGCAGCCAAGTTTATT GGTGCTGGGGCAGCCACAGTTGGTGTGGCTGGTTCAGGGGCTGGCATTGGAACCGTGTTTGGCAGCTTGA TCATTGGCTATGCCAGGAACCCTTCTCCAAGCAGCAGCTCTTCTCCTATGCCATTCTTGGCTTTGCCCT

GTCTGAGGCCATGGGGCTTTTCTGTTTGATGGTCGCCTTCCTCATCCTCTTCGCCATG

ACGCGTACGCGGCCGCTCGAG - GFP Tag - GTTTAA

Protein Sequence: >RG216197 representing NM_001002027

Red=Cloning site Green=Tags(s)

MQTAGALFISPALIRCCTRGLIRPVSASFLNSPVNSSKQPSYSNFPLQVARREFQTSVVSRDIDTAAKFI GAGAATVGVAGSGAGIGTVFGSLIIGYARNPSLKQQLFSYAILGFALSEAMGLFCLMVAFLILFAM

TRTRPLE - GFP Tag - V

Restriction Sites: Sgfl-Mlul



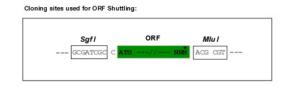
OriGene Technologies, Inc. 9620 Medical Center Drive, Ste 200

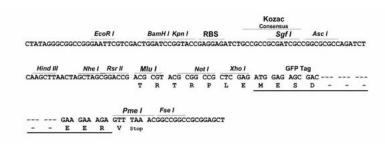
CN: techsupport@origene.cn

Rockville, MD 20850, US Phone: +1-888-267-4436 https://www.origene.com techsupport@origene.com EU: info-de@origene.com



Cloning Scheme:





ACCN: NM_001002027

ORF Size: 408 bp

OTI Disclaimer: The molecular sequence of this clone aligns with the gene accession number as a point of

reference only. However, individual transcript sequences of the same gene can differ through naturally occurring variations (e.g. polymorphisms), each with its own valid existence. This clone is substantially in agreement with the reference, but a complete review of all prevailing

variants is recommended prior to use. More info

OTI Annotation: This clone was engineered to express the complete ORF with an expression tag. Expression

varies depending on the nature of the gene.

Components: The ORF clone is ion-exchange column purified and shipped in a 2D barcoded Matrix tube

containing 10ug of transfection-ready, dried plasmid DNA (reconstitute with 100 ul of water).

Reconstitution Method: 1. Centrifuge at 5,000xg for 5min.

2. Carefully open the tube and add 100ul of sterile water to dissolve the DNA.

3. Close the tube and incubate for 10 minutes at room temperature.

4. Briefly vortex the tube and then do a quick spin (less than 5000xg) to concentrate the liquid

at the bottom.

5. Store the suspended plasmid at -20°C. The DNA is stable for at least one year from date of

shipping when stored at -20°C.

RefSeq: <u>NM 001002027.1</u>, <u>NP 001002027.1</u>

RefSeq Size: 593 bp RefSeq ORF: 411 bp



Locus ID: 516

 UniProt ID:
 P05496

 Cytogenetics:
 17q21.32

Protein Families: Transmembrane

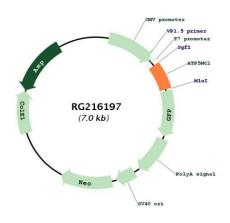
Protein Pathways: Alzheimer's disease, Huntington's disease, Metabolic pathways, Oxidative phosphorylation,

Parkinson's disease

Gene Summary: This gene encodes a subunit of mitochondrial ATP synthase. Mitochondrial ATP synthase

catalyzes ATP synthesis, utilizing an electrochemical gradient of protons across the inner membrane during oxidative phosphorylation. ATP synthase is composed of two linked multisubunit complexes: the soluble catalytic core, F1, and the membrane-spanning component, Fo, comprising the proton channel. The catalytic portion of mitochondrial ATP synthase consists of 5 different subunits (alpha, beta, gamma, delta, and epsilon) assembled with a stoichiometry of 3 alpha, 3 beta, and a single representative of the other 3. The proton channel seems to have nine subunits (a, b, c, d, e, f, g, F6 and 8). This gene is one of three genes that encode subunit c of the proton channel. Each of the three genes have distinct mitochondrial import sequences but encode the identical mature protein. Alternatively spliced transcript variants encoding the same protein have been identified. [provided by RefSeq, Jul 2008]

Product images:



Circular map for RG216197