

### **Product datasheet for RG216177**

#### techsupport@origene.com EU: info-de@origene.com CN: techsupport@origene.cn

**OriGene Technologies, Inc.** 9620 Medical Center Drive, Ste 200

Rockville, MD 20850, US Phone: +1-888-267-4436 https://www.origene.com

## Profilin 2 (PFN2) (NM\_002628) Human Tagged ORF Clone

**Product data:** 

**Product Type:** Expression Plasmids

**Product Name:** Profilin 2 (PFN2) (NM\_002628) Human Tagged ORF Clone

Tag: TurboGFP Symbol: Profilin 2

Synonyms: D3S1319E; PFL

Mammalian Cell Neomycin

Selection:

**Vector:** pCMV6-AC-GFP (PS100010)

E. coli Selection: Ampicillin (100 ug/mL)

ORF Nucleotide >RG216177 representing NM\_002628

Sequence: Red=Cloning site Blue=ORF Green=Tags(s)

TTTTGTAATACGACTCACTATAGGGCCGGCCGGGAATTCGTCGACTGGATCCGGTACCGAGGAGATCTGCC

GCCGCGATCGCC

ATGGCCGGTTGGCAGAGCTACGTGGATAACCTGATGTGCGATGGCTGCTGCCAGGAGGCCGCCATTGTCG
GCTACTGCGACGCCAAATACGTCTGGGCAGCCACGGCCGGGGGCGTCTTTCAGAGCATTACGCCAATAGA
AATAGATATGATTGTAGGAAAAGACCGGGAAGGTTTCTTTACCAACGGTTTGACTCTTGGCGCGAAGAAA
TGCTCAGTGATCAGAGATAGTCTATACGTCGATGGTGACTGCACAATGGACATCCGGACAAAGAGTCAAG
GTGGGGAGCCAACATACAATGTGGCTGTCGGCAGAGCTGGTAGAGCATTGGTTATAGTCATGGGAAAGGA
AGGTGTCCACGGAGGCACACTTAACAAGAAAGCATATGAACTCGCTTTATACCTGAGGAGGTCTGATGTG

ACGCGTACGCGGCCGCTCGAG - GFP Tag - GTTTAA

**Protein Sequence:** >RG216177 representing NM\_002628

Red=Cloning site Green=Tags(s)

MAGWQSYVDNLMCDGCCQEAAIVGYCDAKYVWAATAGGVFQSITPIEIDMIVGKDREGFFTNGLTLGAKK CSVIRDSLYVDGDCTMDIRTKSQGGEPTYNVAVGRAGRALVIVMGKEGVHGGTLNKKAYELALYLRRSDV

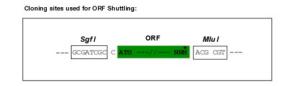
TRTRPLE - GFP Tag - V

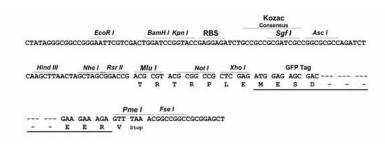
**Restriction Sites:** Sgfl-Mlul





#### **Cloning Scheme:**





**ACCN:** NM\_002628

ORF Size: 420 bp

**OTI Disclaimer:** The molecular sequence of this clone aligns with the gene accession number as a point of

reference only. However, individual transcript sequences of the same gene can differ through naturally occurring variations (e.g. polymorphisms), each with its own valid existence. This clone is substantially in agreement with the reference, but a complete review of all prevailing

variants is recommended prior to use. More info

**OTI Annotation:** This clone was engineered to express the complete ORF with an expression tag. Expression

varies depending on the nature of the gene.

**Components:** The ORF clone is ion-exchange column purified and shipped in a 2D barcoded Matrix tube

containing 10ug of transfection-ready, dried plasmid DNA (reconstitute with 100 ul of water).

**Reconstitution Method:** 1. Centrifuge at 5,000xg for 5min.

2. Carefully open the tube and add 100ul of sterile water to dissolve the DNA.

3. Close the tube and incubate for 10 minutes at room temperature.

4. Briefly vortex the tube and then do a quick spin (less than 5000xg) to concentrate the liquid

at the bottom.

5. Store the suspended plasmid at -20°C. The DNA is stable for at least one year from date of

shipping when stored at -20°C.

RefSeq: <u>NM 002628.5</u>

RefSeq Size: 1950 bp RefSeq ORF: 423 bp



 Locus ID:
 5217

 UniProt ID:
 P35080

 Cytogenetics:
 3q25.1

 Domains:
 PROF

**Protein Families:** Druggable Genome

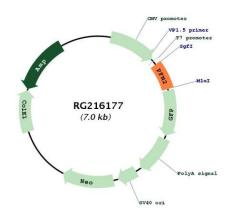
**Protein Pathways:** Regulation of actin cytoskeleton

**Gene Summary:** The protein encoded by this gene is a ubiquitous actin monomer-binding protein belonging

to the profilin family. It is thought to regulate actin polymerization in response to extracellular signals. There are two alternatively spliced transcript variants encoding different isoforms

described for this gene. [provided by RefSeq, Jul 2008]

# **Product images:**



Circular map for RG216177