

Product datasheet for RG215858

BIRC5 (NM 001012271) Human Tagged ORF Clone

Product data:

Product Type: Expression Plasmids

Product Name: BIRC5 (NM_001012271) Human Tagged ORF Clone

Tag: TurboGFP

Symbol: BIRC5

Synonyms: API4; EPR-1

Mammalian Cell Neomycin

Selection:

Vector: pCMV6-AC-GFP (PS100010)

E. coli Selection: Ampicillin (100 ug/mL)

ORF Nucleotide >RG215858 representing NM_001012271
Sequence: Red=Cloning site Blue=ORF Green=Tags(s)

TTTTGTAATACGACTCACTATAGGGCGGCCGGGAATTCGTCGACTGGATCCGGTACCGAGGAGATCTGCC

GCCGCGATCGCC

TGGAT

ACGCGTACGCGGCCGCTCGAG - GFP Tag - GTTTAA

Protein Sequence: >RG215858 representing NM_001012271

Red=Cloning site Green=Tags(s)

MGAPTLPPAWQPFLKDHRISTFKNWPFLEGCACTPERMAEAGFIHCPTENEPDLAQCFFCFKELEGWEPD DDPIGPGTVAYACNTSTLGGRGGRITREEHKKHSSGCAFLSVKKQFEELTLGEFLKLDRERAKNKIAKET

NNKKKEFEETAEKVRRAIEQLAAMD

TRTRPLE - GFP Tag - V

Restriction Sites: Sgfl-Mlul



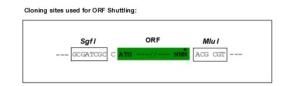
OriGene Technologies, Inc. 9620 Medical Center Drive, Ste 200

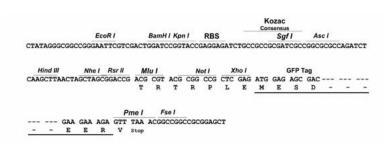
CN: techsupport@origene.cn

Rockville, MD 20850, US Phone: +1-888-267-4436 https://www.origene.com techsupport@origene.com EU: info-de@origene.com



Cloning Scheme:





NM_001012271 ACCN:

ORF Size: 495 bp

OTI Disclaimer: The molecular sequence of this clone aligns with the gene accession number as a point of

> reference only. However, individual transcript sequences of the same gene can differ through naturally occurring variations (e.g. polymorphisms), each with its own valid existence. This clone is substantially in agreement with the reference, but a complete review of all prevailing

variants is recommended prior to use. More info

This clone was engineered to express the complete ORF with an expression tag. Expression **OTI Annotation:**

varies depending on the nature of the gene.

Components: The ORF clone is ion-exchange column purified and shipped in a 2D barcoded Matrix tube

containing 10ug of transfection-ready, dried plasmid DNA (reconstitute with 100 ul of water).

Reconstitution Method: 1. Centrifuge at 5,000xg for 5min.

2. Carefully open the tube and add 100ul of sterile water to dissolve the DNA.

3. Close the tube and incubate for 10 minutes at room temperature.

4. Briefly vortex the tube and then do a quick spin (less than 5000xg) to concentrate the liquid

at the bottom.

5. Store the suspended plasmid at -20°C. The DNA is stable for at least one year from date of

shipping when stored at -20°C.

RefSeq: NM 001012271.2

RefSeq Size: 2724 bp RefSeq ORF: 498 bp Locus ID: 332

UniProt ID:

BIRC5 (NM_001012271) Human Tagged ORF Clone - RG215858

Cytogenetics: 17q25.3

Protein Families: Druggable Genome, Stem cell - Pluripotency

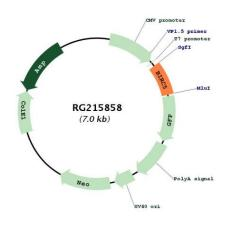
Protein Pathways: Colorectal cancer, Pathways in cancer

Gene Summary: This gene is a member of the inhibitor of apoptosis (IAP) gene family, which encode negative

regulatory proteins that prevent apoptotic cell death. IAP family members usually contain multiple baculovirus IAP repeat (BIR) domains, but this gene encodes proteins with only a single BIR domain. The encoded proteins also lack a C-terminus RING finger domain. Gene expression is high during fetal development and in most tumors, yet low in adult tissues. Alternatively spliced transcript variants encoding distinct isoforms have been found for this

gene. [provided by RefSeq, Jun 2011]

Product images:



Circular map for RG215858