

Product datasheet for RG215737

9620 Medical Center Drive, Ste 200 Rockville, MD 20850, US Phone: +1-888-267-4436 https://www.origene.com techsupport@origene.com EU: info-de@origene.com

CN: techsupport@origene.cn

OriGene Technologies, Inc.

BD4 (DEFB104A) (NM_080389) Human Tagged ORF Clone

Product data:

Product Type: Expression Plasmids

Product Name: BD4 (DEFB104A) (NM 080389) Human Tagged ORF Clone

Tag: TurboGFP

Symbol: BD4

Synonyms: BD-4; DEFB-4; DEFB104; hBD-4

Mammalian Cell Neomycin

Selection:

Vector: pCMV6-AC-GFP (PS100010)

E. coli Selection: Ampicillin (100 ug/mL)

ORF Nucleotide >RG215737 representing NM_080389

Sequence: Red=Cloning site Blue=ORF Green=Tags(s)

TTTTGTAATACGACTCACTATAGGGCGGCCGGGAATTCGTCGACTGGATCCGGTACCGAGGAGATCTGCC

GCCGCGATCGCC

ATGCAGAGACTTGTGCTGCTATTAGCCATTTCTCTTCTACTCTATCAAGATCTTCCAGTGAGAAGCGAAT TTGAATTGGACAGAATATGTGGTTATGGGACTGCCCGTTGCCGGAAGAAATGTCGCAGCCAAGAATACAG AATTGGAAGATGTCCCAACACCTATGCATGCTGTTTGAGAAAATGGGATGAGAGCTTACTGAATCGTACA

AAACCC

ACGCGTACGCGGCCGCTCGAG - GFP Tag - GTTTAA

Protein Sequence: >RG215737 representing NM_080389

Red=Cloning site Green=Tags(s)

 ${\tt MQRLVLLLAISLLLYQDLPVRSEFELDRICGYGTARCRKKCRSQEYRIGRCPNTYACCLRKWDESLLNRT}$

ΚP

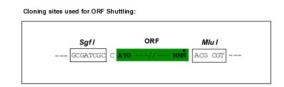
TRTRPLE - GFP Tag - V

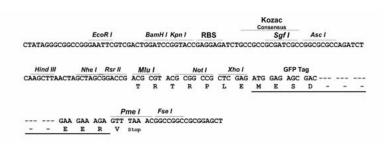
Restriction Sites: Sgfl-Mlul





Cloning Scheme:





ACCN: NM_080389

ORF Size: 216 bp

OTI Disclaimer: The molecular sequence of this clone aligns with the gene accession number as a point of

reference only. However, individual transcript sequences of the same gene can differ through naturally occurring variations (e.g. polymorphisms), each with its own valid existence. This clone is substantially in agreement with the reference, but a complete review of all prevailing

variants is recommended prior to use. More info

OTI Annotation: This clone was engineered to express the complete ORF with an expression tag. Expression

varies depending on the nature of the gene.

Components: The ORF clone is ion-exchange column purified and shipped in a 2D barcoded Matrix tube

containing 10ug of transfection-ready, dried plasmid DNA (reconstitute with 100 ul of water).

Reconstitution Method: 1. Centrifuge at 5,000xg for 5min.

2. Carefully open the tube and add 100ul of sterile water to dissolve the DNA.

3. Close the tube and incubate for 10 minutes at room temperature.

4. Briefly vortex the tube and then do a quick spin (less than 5000xg) to concentrate the liquid

at the bottom.

5. Store the suspended plasmid at -20°C. The DNA is stable for at least one year from date of

shipping when stored at -20°C.

RefSeq: NM 080389.3

RefSeq Size: 285 bp



 RefSeq ORF:
 219 bp

 Locus ID:
 140596

 UniProt ID:
 Q8WTQ1

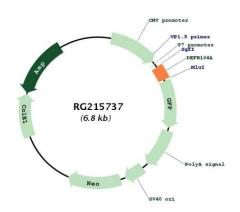
 Cytogenetics:
 8p23.1

Protein Families: Secreted Protein

Gene Summary: Defensins form a family of antimicrobial and cytotoxic peptides made by neutrophils.

Defensins are short, processed peptide molecules that are classified by structure into three groups: alpha-defensins, beta-defensins and theta-defensins. All beta-defensin genes are densely clustered in four to five syntenic chromosomal regions. Chromosome 8p23 contains at least two copies of the duplicated beta-defensin cluster. This duplication results in two identical copies of defensin, beta 104, DEFB104A and DEFB104B, in head-to-head orientation. This gene, DEFB104A, represents the more centromeric copy. [provided by RefSeq, Oct 2014]

Product images:



Circular map for RG215737