

Product datasheet for RG214475

TSPAN4 (NM 001025235) Human Tagged ORF Clone

Product data:

Product Type: Expression Plasmids

Product Name: TSPAN4 (NM_001025235) Human Tagged ORF Clone

Tag: TurboGFP Symbol: TSPAN4

Synonyms: NAG-2; NAG2; TETRASPAN; TM4SF7; TSPAN-4

Mammalian Cell

Selection:

Neomycin

Vector: pCMV6-AC-GFP (PS100010)

E. coli Selection: Ampicillin (100 ug/mL)

ORF Nucleotide >RG214475 representing NM_001025235 Sequence: Red=Cloning site Blue=ORF Green=Tags(s)

 ${\tt TTTTGTAATACGACTCACTATAGGGCGGCCGGGAATTCGTCGACTGGATCCGGTACCGAGGAGATCTGCC}$

GCCGCGATCGCC

ACACCTACTGCGCG

ACGCGTACGCGGCCGCTCGAG - GFP Tag - GTTTAA



OriGene Technologies, Inc. 9620 Medical Center Drive, Ste 200

CN: techsupport@origene.cn

Rockville, MD 20850, US Phone: +1-888-267-4436 https://www.origene.com techsupport@origene.com EU: info-de@origene.com

TSPAN4 (NM_001025235) Human Tagged ORF Clone - RG214475

Protein Sequence: >RG214475 representing NM_001025235

Red=Cloning site Green=Tags(s)

MARACLQAVKYLMFAFNLLFWLGGCGVLGVGIWLAATQGSFATLSSSFPSLSAANLLIITGAFVMAIGFV GCLGAIKENKCLLLTFFLLLLLVFLLEATIAILFFAYTDKIDRYAQQDLKKGLHLYGTQGNVGLTNAWSI IQTDFRCCGVSNYTDWFEVYNATRVPDSCCLEFSESCGLHAPGTWWKAPCYETVKVWLQENLLAVGIFGL

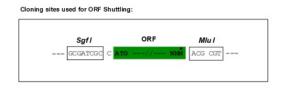
CTALVQILGLTFAMTMYCQVVKADTYCA

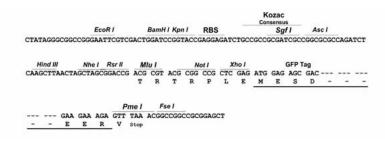
TRTRPLE - GFP Tag - V

Restriction Sites:

Sgfl-Mlul

Cloning Scheme:





ACCN: NM_001025235

ORF Size: 714 bp

OTI Disclaimer: The molecular sequence of this clone aligns with the gene accession number as a point of

reference only. However, individual transcript sequences of the same gene can differ through naturally occurring variations (e.g. polymorphisms), each with its own valid existence. This clone is substantially in agreement with the reference, but a complete review of all prevailing

variants is recommended prior to use. More info

OTI Annotation: This clone was engineered to express the complete ORF with an expression tag. Expression

varies depending on the nature of the gene.

Components: The ORF clone is ion-exchange column purified and shipped in a 2D barcoded Matrix tube

containing 10ug of transfection-ready, dried plasmid DNA (reconstitute with 100 ul of water).



Reconstitution Method:

- 1. Centrifuge at 5,000xg for 5min.
- 2. Carefully open the tube and add 100ul of sterile water to dissolve the DNA.
- 3. Close the tube and incubate for 10 minutes at room temperature.
- 4. Briefly vortex the tube and then do a quick spin (less than 5000xg) to concentrate the liquid at the bottom.

5. Store the suspended plasmid at -20°C. The DNA is stable for at least one year from date of shipping when stored at -20°C.

RefSeq: <u>NM 001025235.1</u>, <u>NP 001020406.1</u>

RefSeq Size: 1442 bp
RefSeq ORF: 717 bp
Locus ID: 7106
UniProt ID: 014817

Cytogenetics: 11p15.5

Protein Families: Transmembrane

Gene Summary: The protein encoded by this gene is a member of the transmembrane 4 superfamily, also

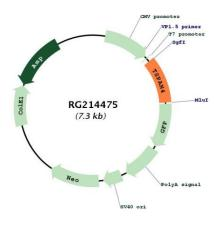
known as the tetraspanin family. Most of these members are cell-surface proteins that are characterized by the presence of four hydrophobic domains. The proteins mediate signal transduction events that play a role in the regulation of cell development, activation, growth and motility. This encoded protein is a cell surface glycoprotein and is similar in sequence to

its family member CD53 antigen. It is known to complex with integrins and other

transmembrane 4 superfamily proteins. Alternatively spliced transcript variants encoding

different isoforms have been identified. [provided by RefSeq, Jul 2008]

Product images:



Circular map for RG214475