

## **Product datasheet for RG214267**

## RS1 (NM\_000330) Human Tagged ORF Clone

## **Product data:**

**Product Type:** Expression Plasmids

**Product Name:** RS1 (NM\_000330) Human Tagged ORF Clone

Tag: TurboGFP

Symbol: RS1

Synonyms: RS; XLRS1

Mammalian Cell Neomycin

Selection:

**Vector:** pCMV6-AC-GFP (PS100010)

E. coli Selection: Ampicillin (100 ug/mL)

ORF Nucleotide >RG214267 representing NM\_000330

Sequence: Red=Cloning site Blue=ORF Green=Tags(s)

TTTTGTAATACGACTCACTATAGGGCGGCCGGGAATTCGTCGACTGGATCCGGTACCGAGGAGATCTGCC

GCCGCGATCGCC

ATGTCACGCAAGATAGAAGGCTTTTTGTTATTACTTCTCTTTGGCTATGAAGCCACATTGGGATTATCGT
CTACCGAGGATGAAGGCGAGGACCCCTGGTACCAAAAAGCATGCAAGTGCGATTGCCAAGGAGGACCCAA
TGCTCTGTGGTCTGCAGGTGCCACCTCCTTGGACTGTATACCAGAATGCCCATATCACAAGCCTCTGGGT
TTCGAGTCAGGGGAGGTCACACCGGACCAGATCACCTGCTCTAACCCGGAGCAGTATGTGGGCTGGTATT
CTTCGTGGACTGCAAACAAGGCCCGGCTCAACAGTCAAGGCTTTGGGTGTGCCTGGCTCTCCAAGTTCCA
GGACAGTAGCCAGTGGTTACAGATAGATCTGAAGGAGATCAAAGTGATTTCAGGGATCCTCACCCAGGGG
CGCTGTGACATCGATGAGTGGATGACCAAGTACAGCGTGCAGTACAGGACCGATGAGCGCCTGAACTGGA
TTTACTACAAGGACCAGACTGGAAACAACCGGGTCTTCTATGGCAACTCGGACCGCACCTCCACGGTTCA
GAACCTGCTGCGGCCCCCCATCATCTCCCGCTTCATCCCGCTGGGCTGGCACGTCCGCATT

GCCATCCGGATGGAGCTGCTGGAGTGCGTCAGCAAGTGTGCC

ACGCGTACGCGGCCGCTCGAG - GFP Tag - GTTTAA



**OriGene Technologies, Inc.** 9620 Medical Center Drive, Ste 200

CN: techsupport@origene.cn

Rockville, MD 20850, US Phone: +1-888-267-4436 https://www.origene.com techsupport@origene.com EU: info-de@origene.com



Protein Sequence: >RG21

>RG214267 representing NM\_000330
Red=Cloning site Green=Tags(s)

MSRKIEGFLLLLLFGYEATLGLSSTEDEGEDPWYQKACKCDCQGGPNALWSAGATSLDCIPECPYHKPLG FESGEVTPDQITCSNPEQYVGWYSSWTANKARLNSQGFGCAWLSKFQDSSQWLQIDLKEIKVISGILTQG RCDIDEWMTKYSVQYRTDERLNWIYYKDQTGNNRVFYGNSDRTSTVQNLLRPPIISRFIRLIPLGWHVRI AIRMELLECVSKCA

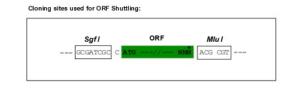
AINHELLECVSNCA

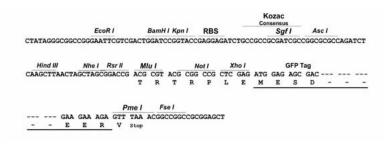
TRTRPLE - GFP Tag - V

**Restriction Sites:** 

Sgfl-Mlul

**Cloning Scheme:** 





**ACCN:** NM\_000330

ORF Size: 672 bp

**OTI Disclaimer:** Due to the inherent nature of this plasmid, standard methods to replicate additional amounts

of DNA in E. coli are highly likely to result in mutations and/or rearrangements. Therefore, OriGene does not guarantee the capability to replicate this plasmid DNA. Additional amounts of DNA can be purchased from OriGene with batch-specific, full-sequence verification at a reduced cost. Please contact our customer care team at <a href="mailto:customercom">customercom</a> or by

calling 301.340.3188 option 3 for pricing and delivery.

The molecular sequence of this clone aligns with the gene accession number as a point of reference only. However, individual transcript sequences of the same gene can differ through naturally occurring variations (e.g. polymorphisms), each with its own valid existence. This clone is substantially in agreement with the reference, but a complete review of all prevailing

variants is recommended prior to use. More info

OTI Annotation: This clone was engineered to express the complete ORF with an expression tag. Expression

varies depending on the nature of the gene.



**Components:** The ORF clone is ion-exchange column purified and shipped in a 2D barcoded Matrix tube

containing 10ug of transfection-ready, dried plasmid DNA (reconstitute with 100 ul of water).

**Reconstitution Method:** 1. Centrifuge at 5,000xg for 5min.

2. Carefully open the tube and add 100ul of sterile water to dissolve the DNA.

3. Close the tube and incubate for 10 minutes at room temperature.

4. Briefly vortex the tube and then do a quick spin (less than 5000xg) to concentrate the liquid

at the bottom.

5. Store the suspended plasmid at -20°C. The DNA is stable for at least one year from date of

shipping when stored at -20°C.

**RefSeq:** <u>NM 000330.4</u>

 RefSeq Size:
 3046 bp

 RefSeq ORF:
 675 bp

 Locus ID:
 6247

 UniProt ID:
 015537

**Cytogenetics:** Xp22.13

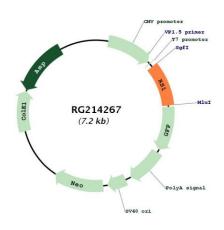
**Protein Families:** Secreted Protein

**Gene Summary:** This gene encodes an extracellular protein that plays a crucial role in the cellular organization

of the retina. The encoded protein is assembled and secreted from photoreceptors and bipolar cells as a homo-oligomeric protein complex. Mutations in this gene are responsible for X-linked retinoschisis, a common, early-onset macular degeneration in males that results in a splitting of the inner layers of the retina and severe loss in vision. [provided by RefSeq,

Oct 2008]

## **Product images:**



Circular map for RG214267