

Product datasheet for RG214243

PRAME (NM_006115) Human Tagged ORF Clone

Product data:

Product Type: Expression Plasmids

Product Name: PRAME (NM_006115) Human Tagged ORF Clone

Tag: TurboGFP

Symbol: PRAME

Synonyms: CT130; MAPE; OIP-4; OIP4

Mammalian Cell Neomycin

Selection:

Vector:


pCMV6-AC-GFP (PS100010)

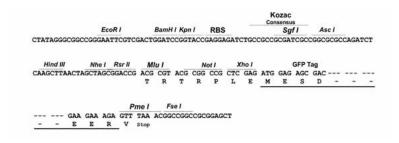
E. coli Selection: Ampicillin (100 ug/mL)

Restriction Sites: Sgfl-Mlul

Cloning Scheme:

Cloning sites used for ORF Shuttling:





ACCN: NM_006115

ORF Size: 1527 bp



OriGene Technologies, Inc. 9620 Medical Center Drive, Ste 200

CN: techsupport@origene.cn

Rockville, MD 20850, US Phone: +1-888-267-4436 https://www.origene.com techsupport@origene.com EU: info-de@origene.com

PRAME (NM_006115) Human Tagged ORF Clone - RG214243

OTI Disclaimer: The molecular sequence of this clone aligns with the gene accession number as a point of

reference only. However, individual transcript sequences of the same gene can differ through naturally occurring variations (e.g. polymorphisms), each with its own valid existence. This clone is substantially in agreement with the reference, but a complete review of all prevailing

variants is recommended prior to use. More info

OTI Annotation: This clone was engineered to express the complete ORF with an expression tag. Expression

varies depending on the nature of the gene.

Components: The ORF clone is ion-exchange column purified and shipped in a 2D barcoded Matrix tube

containing 10ug of transfection-ready, dried plasmid DNA (reconstitute with 100 ul of water).

Reconstitution Method: 1. Centrifuge at 5,000xg for 5min.

2. Carefully open the tube and add 100ul of sterile water to dissolve the DNA.

3. Close the tube and incubate for 10 minutes at room temperature.

4. Briefly vortex the tube and then do a quick spin (less than 5000xg) to concentrate the liquid

at the bottom.

5. Store the suspended plasmid at -20°C. The DNA is stable for at least one year from date of

shipping when stored at -20°C.

RefSeq: <u>NM 006115.3</u>, <u>NP 006106.1</u>

 RefSeq Size:
 2162 bp

 RefSeq ORF:
 1530 bp

 Locus ID:
 23532

 UniProt ID:
 P78395

Cytogenetics: 22q11.22

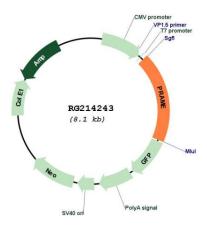
Gene Summary:

This gene encodes an antigen that is preferentially expressed in human melanomas and that is recognized by cytolytic T lymphocytes. It is not expressed in normal tissues, except testis. The encoded protein acts as a repressor of retinoic acid receptor, and likely confers a growth advantage to cancer cells via this function. Alternative splicing results in multiple transcript

variants. [provided by RefSeq, Apr 2014]



Product images:



Circular map for RG214243