

## **Product datasheet for RG213937**

## NDUFB11 (NM 019056) Human Tagged ORF Clone

**Product data:** 

**Product Type:** Expression Plasmids

**Product Name:** NDUFB11 (NM\_019056) Human Tagged ORF Clone

Tag: TurboGFP Symbol: NDUFB11

Synonyms: CI-ESSS; ESSS; MC1DN30; Np15; NP17.3; P17.3

Mammalian Cell

Selection:

Neomycin

**Vector:** pCMV6-AC-GFP (PS100010)

E. coli Selection: Ampicillin (100 ug/mL)

ORF Nucleotide >RG213937 representing NM\_019056

Sequence: Red=Cloning site Blue=ORF Green=Tags(s)

TTTTGTAATACGACTCACTATAGGGCGGCCGGGAATTCGTCGACTGGATCCGGTACCGAGGAGATCTGCC

GCCGCGATCGCC

ATGGCGGCTGGGCTGTTTGGTTTGAGCGCTCGCCGTCTTTTTGGCGGCAGCGCGAGCGCAGGGGCTCCCGGCCGCCCGGCTCCGCTGTGGCAGGGCTCCCGGCCCCCGCTCCGCTGTGGCAGGAAACCGGCCCCCGTCCGCTGTGGCAGGAAACCGGCCCCCAGAACCCGAGACCCAGAACCCGAGACCCAGAACCCGAGACCCCATGGTTATGACAAGGACCCCGTTTTTGGACGTCTGGAACATGCGACTTGTCTTCTTTTTGGCGTCTCCATCATCCTGGTCCTTGGCAGCACCTTTTTGGCCTATCTTGCCTGACTACAGGTGCACAGGGTGTCCCAAGAGCCTGGGATGAAAAGAGTGGTCCCGCCGCGGAAGCTGAGAGGCTTGTGAAATACCGAGAGGCCAATGGCCTTCCCATCATCATGGAATCCAACTGCTTCGACCCCAGCAAGATCCAGCTGCCAGAGGATGAG

ACGCGTACGCGGCCGCTCGAG - GFP Tag - GTTTAA

**Protein Sequence:** >RG213937 representing NM\_019056

Red=Cloning site Green=Tags(s)

MAAGLFGLSARRLLAAAATRGLPAARVRWESSFSRTVVAPSAVAGKRPPEPTTPWQEDPEPEDENLYEKN PDSHGYDKDPVLDVWNMRLVFFFGVSIILVLGSTFVAYLPDYRCTGCPRAWDGMKEWSRREAERLVKYRE

ANGLPIMESNCFDPSKIQLPEDE

TRTRPLE - GFP Tag - V

Restriction Sites: Sgfl-Mlul



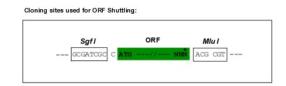
**OriGene Technologies, Inc.** 9620 Medical Center Drive, Ste 200

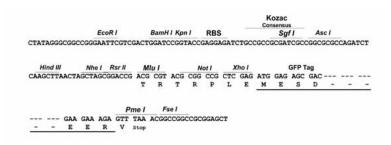
CN: techsupport@origene.cn

Rockville, MD 20850, US Phone: +1-888-267-4436 https://www.origene.com techsupport@origene.com EU: info-de@origene.com



## **Cloning Scheme:**





**ACCN:** NM\_019056

ORF Size: 489 bp

OTI Disclaimer: The molecular sequence of this clone aligns with the gene accession number as a point of

reference only. However, individual transcript sequences of the same gene can differ through naturally occurring variations (e.g. polymorphisms), each with its own valid existence. This clone is substantially in agreement with the reference, but a complete review of all prevailing

variants is recommended prior to use. More info

**OTI Annotation:** This clone was engineered to express the complete ORF with an expression tag. Expression

varies depending on the nature of the gene.

Components: The ORF clone is ion-exchange column purified and shipped in a 2D barcoded Matrix tube

containing 10ug of transfection-ready, dried plasmid DNA (reconstitute with 100 ul of water).

**Reconstitution Method:** 1. Centrifuge at 5,000xg for 5min.

2. Carefully open the tube and add 100ul of sterile water to dissolve the DNA.

3. Close the tube and incubate for 10 minutes at room temperature.

4. Briefly vortex the tube and then do a quick spin (less than 5000xg) to concentrate the liquid

at the bottom.

5. Store the suspended plasmid at -20°C. The DNA is stable for at least one year from date of

shipping when stored at -20°C.

**RefSeq:** <u>NM 019056.6</u>

 RefSeq Size:
 953 bp

 RefSeq ORF:
 492 bp

 Locus ID:
 54539

 UniProt ID:
 Q9NX14



Cytogenetics:

Xp11.3

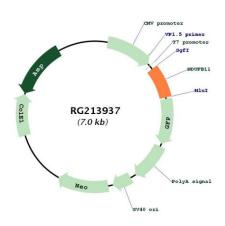
**Protein Families:** 

Transmembrane

**Gene Summary:** 

The protein encoded by this gene is a subunit of the multisubunit NADH:ubiquinone oxidoreductase (complex I). Mammalian complex I is located at the mitochondrial inner membrane. This protein has NADH dehydrogenase activity and oxidoreductase activity. It transfers electrons from NADH to ubiquinone. Mutations in the human gene are associated with linear skin defects with multiple congenital anomalies 3 and mitochondrial complex I deficiency. [provided by RefSeq, Dec 2016]

## **Product images:**



Circular map for RG213937