

# **Product datasheet for RG213753**

**OriGene Technologies, Inc.** 9620 Medical Center Drive, Ste 200

CN: techsupport@origene.cn

Rockville, MD 20850, US Phone: +1-888-267-4436 https://www.origene.com techsupport@origene.com EU: info-de@origene.com

# DEFB110 (NM 001037497) Human Tagged ORF Clone

**Product data:** 

**Product Type:** Expression Plasmids

**Product Name:** DEFB110 (NM 001037497) Human Tagged ORF Clone

Tag: TurboGFP Symbol: DEFB110

Synonyms: DEFB-10; DEFB-11; DEFB111

Mammalian Cell Neomycin

Selection:

**Vector:** pCMV6-AC-GFP (PS100010)

E. coli Selection: Ampicillin (100 ug/mL)

ORF Nucleotide >RG213753 representing NM\_001037497
Sequence: Red=Cloning site Blue=ORF Green=Tags(s)

TTTTGTAATACGACTCACTATAGGGCCGGCCGGGAATTCGTCGACTGGATCCGGTACCGAGGAGATCTGCC

GCCGCGATCGCC

ATGAAGATTCAACTTTTTTTCTTTATTCTGCACTTTTGGGTCACAATTTTACCAGCCAAAAAGAAATATCCTGAGTATGGTAGCTTGGACTTGAGGAGAGAGTGCAGAATAGGTAATGGTCAATGTAAAAAATCAGTGTCA

TGAAAATGAAATTAGGATTGCTTACTGCATAAGACCTGGAACTCATTGCTGCTTGCAGCAG

ACGCGTACGCGGCCGCTCGAG - GFP Tag - GTTTAA

**Protein Sequence:** >RG213753 representing NM\_001037497

Red=Cloning site Green=Tags(s)

MKIQLFFFILHFWVTILPAKKKYPEYGSLDLRRECRIGNGQCKNQCHENEIRIAYCIRPGTHCCLQQ

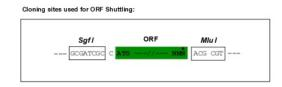
TRTRPLE - GFP Tag - V

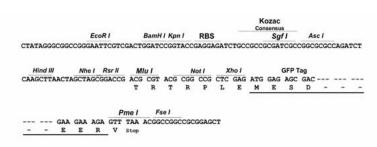
Restriction Sites: Sgfl-Mlul



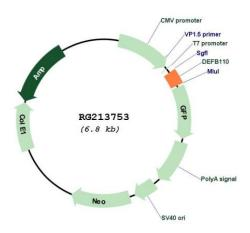


## **Cloning Scheme:**





### Plasmid Map:



**ACCN:** NM\_001037497

ORF Size: 201 bp



#### DEFB110 (NM\_001037497) Human Tagged ORF Clone - RG213753

**OTI Disclaimer:** The molecular sequence of this clone aligns with the gene accession number as a point of

reference only. However, individual transcript sequences of the same gene can differ through naturally occurring variations (e.g. polymorphisms), each with its own valid existence. This clone is substantially in agreement with the reference, but a complete review of all prevailing

variants is recommended prior to use. More info

**OTI Annotation:** This clone was engineered to express the complete ORF with an expression tag. Expression

varies depending on the nature of the gene.

**Components:** The ORF clone is ion-exchange column purified and shipped in a 2D barcoded Matrix tube

containing 10ug of transfection-ready, dried plasmid DNA (reconstitute with 100 ul of water).

**Reconstitution Method:** 1. Centrifuge at 5,000xg for 5min.

2. Carefully open the tube and add 100ul of sterile water to dissolve the DNA.

3. Close the tube and incubate for 10 minutes at room temperature.

4. Briefly vortex the tube and then do a quick spin (less than 5000xg) to concentrate the liquid

at the bottom.

5. Store the suspended plasmid at -20°C. The DNA is stable for at least one year from date of

shipping when stored at -20°C.

**RefSeq:** <u>NM 001037497.2</u>

 RefSeq Size:
 400 bp

 RefSeq ORF:
 204 bp

 Locus ID:
 245913

 UniProt ID:
 Q30KQ9

 Cytogenetics:
 6p12.3

**Protein Families:** Secreted Protein

**Gene Summary:** Defensins form a family of antimicrobial and cytotoxic peptides made by neutrophils.

Defensins are short, processed peptide molecules that are classified by structure into three groups: alpha-defensins, beta-defensins and theta-defensins. All beta-defensin genes are densely clustered in four to five syntenic chromosomal regions. Two transcript variants encoding different isoforms have been found for this gene. [provided by RefSeq, Oct 2014]