

Product datasheet for RG213376

RPL36 (NM 033643) Human Tagged ORF Clone

Product data:

Product Type: Expression Plasmids

Product Name: RPL36 (NM_033643) Human Tagged ORF Clone

Tag: TurboGFP

Symbol: RPL36

Synonyms: L36

Mammalian Cell Neomycin

Selection:

Vector: pCMV6-AC-GFP (PS100010)

E. coli Selection: Ampicillin (100 ug/mL)

ORF Nucleotide >RG213376 representing NM_033643

Sequence: Red=Cloning site Blue=ORF Green=Tags(s)

TTTTGTAATACGACTCACTATAGGGCGGCCGGGAATTCGTCGACTGGATCCGGTACCGAGGAGATCTGCC

GCCGCGATCGCC

ATGGCCCTACGCTACCCTATGGCCGTGGGCCTCAACAAGGGCCACAAAGTGACCAAGAACGTGAGCAAGCCCAGGCACAGCCGCGGGGCGTCTGACCAAACACACCAAGTTCGTGCGGGACATGATTCGGGAGGTGTGTGGCTTTGCCCCGTACGAGCGGCGCCCATGGAGTTACTGAAGGTCTCCAAGGACAAACGGGCCCTCAAATTTATCAAGAAAAGGGTGGGGACGCACATCCGCGCCCAAGAGGAAGCGGGAGGAGCTGAGCAACGTAC

TGGCCGCCATGAGGAAAGCTGCTGCCAAGAAAGAC

ACGCGTACGCGGCCGCTCGAG - GFP Tag - GTTTAA

Protein Sequence: >RG213376 representing NM_033643

Red=Cloning site Green=Tags(s)

MALRYPMAVGLNKGHKVTKNVSKPRHSRRRGRLTKHTKFVRDMIREVCGFAPYERRAMELLKVSKDKRAL

KFIKKRVGTHIRAKRKREELSNVLAAMRKAAAKKD

TRTRPLE - GFP Tag - V

Restriction Sites: Sgfl-Mlul




OriGene Technologies, Inc. 9620 Medical Center Drive, Ste 200

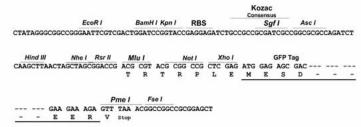
CN: techsupport@origene.cn

Rockville, MD 20850, US Phone: +1-888-267-4436 https://www.origene.com techsupport@origene.com EU: info-de@origene.com

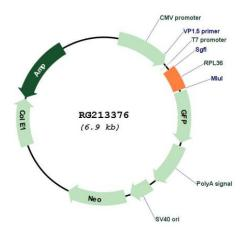


Cloning Scheme:





Plasmid Map:



ACCN: NM_033643

ORF Size: 315 bp

OTI Disclaimer: The molecular sequence of this clone aligns with the gene accession number as a point of

reference only. However, individual transcript sequences of the same gene can differ through naturally occurring variations (e.g. polymorphisms), each with its own valid existence. This clone is substantially in agreement with the reference, but a complete review of all prevailing

variants is recommended prior to use. More info



RPL36 (NM_033643) Human Tagged ORF Clone - RG213376

OTI Annotation: This clone was engineered to express the complete ORF with an expression tag. Expression

varies depending on the nature of the gene.

Components: The ORF clone is ion-exchange column purified and shipped in a 2D barcoded Matrix tube

containing 10ug of transfection-ready, dried plasmid DNA (reconstitute with 100 ul of water).

Reconstitution Method: 1. Centrifuge at 5,000xg for 5min.

2. Carefully open the tube and add 100ul of sterile water to dissolve the DNA.

3. Close the tube and incubate for 10 minutes at room temperature.

4. Briefly vortex the tube and then do a quick spin (less than 5000xg) to concentrate the liquid

at the bottom.

5. Store the suspended plasmid at -20°C. The DNA is stable for at least one year from date of

shipping when stored at -20°C.

RefSeq: <u>NM 033643.3</u>

 RefSeq Size:
 428 bp

 RefSeq ORF:
 318 bp

 Locus ID:
 25873

 UniProt ID:
 Q9Y3U8

 Cytogenetics:
 19p13.3

Domains: Ribosomal_L36e

Protein Families: Druggable Genome

Protein Pathways: Ribosome

Gene Summary: Ribosomes, the organelles that catalyze protein synthesis, consist of a small 40S subunit and

a large 60S subunit. Together these subunits are composed of 4 RNA species and

approximately 80 structurally distinct proteins. This gene encodes a ribosomal protein that is

a component of the 60S subunit. The protein belongs to the L36E family of ribosomal proteins. It is located in the cytoplasm. Transcript variants derived from alternative splicing exist; they encode the same protein. As is typical for genes encoding ribosomal proteins, there are multiple processed pseudogenes of this gene dispersed through the genome.

[provided by RefSeq, Jul 2008]