

Product datasheet for RG213229

PAIP2 (NM 001033112) Human Tagged ORF Clone

Product data:

Product Type: Expression Plasmids

Product Name: PAIP2 (NM_001033112) Human Tagged ORF Clone

Tag: TurboGFP

Symbol: PAIP2

Synonyms: PAIP-2; PAIP2A

Mammalian Cell Neomycin

Selection:

Vector: pCMV6-AC-GFP (PS100010)

E. coli Selection: Ampicillin (100 ug/mL)

ORF Nucleotide >RG213229 representing NM_001033112 Sequence: Red=Cloning site Blue=ORF Green=Tags(s)

TTTTGTAATACGACTCACTATAGGGCGGCCGGGAATTCGTCGACTGGATCCGGTACCGAGGAGATCTGCC

GCCGCGATCGCC

GTTTGTTCCTGGGGTGAAGTACGGAAATATT

ACGCGTACGCGGCCGCTCGAG - GFP Tag - GTTTAA

Protein Sequence: >RG213229 representing NM_001033112

Red=Cloning site Green=Tags(s)

MKDPSRSSTSPSIINEDVIINGHSHEDDNPFAEYMWMENEEEFNRQIEEELWEEEFIERCFQEMLEEEEE

HEWFIPARDLPQTMDQIQDQFNDVVISDGSSLEDLVVKSNLNPNAKEFVPGVKYGNI

TRTRPLE - GFP Tag - V

Restriction Sites: Sgfl-Mlul



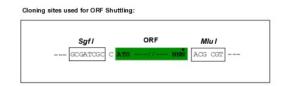
OriGene Technologies, Inc. 9620 Medical Center Drive, Ste 200

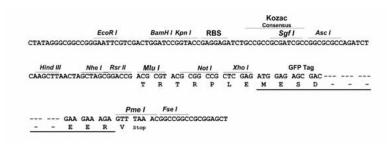
CN: techsupport@origene.cn

Rockville, MD 20850, US Phone: +1-888-267-4436 https://www.origene.com techsupport@origene.com EU: info-de@origene.com



Cloning Scheme:





ACCN: NM_001033112

ORF Size: 381 bp

OTI Disclaimer: The molecular sequence of this clone aligns with the gene accession number as a point of

reference only. However, individual transcript sequences of the same gene can differ through naturally occurring variations (e.g. polymorphisms), each with its own valid existence. This clone is substantially in agreement with the reference, but a complete review of all prevailing

variants is recommended prior to use. More info

OTI Annotation: This clone was engineered to express the complete ORF with an expression tag. Expression

varies depending on the nature of the gene.

Components: The ORF clone is ion-exchange column purified and shipped in a 2D barcoded Matrix tube

containing 10ug of transfection-ready, dried plasmid DNA (reconstitute with 100 ul of water).

Reconstitution Method: 1. Centrifuge at 5,000xg for 5min.

2. Carefully open the tube and add 100ul of sterile water to dissolve the DNA.

3. Close the tube and incubate for 10 minutes at room temperature.

4. Briefly vortex the tube and then do a quick spin (less than 5000xg) to concentrate the liquid

at the bottom.

5. Store the suspended plasmid at -20°C. The DNA is stable for at least one year from date of

shipping when stored at -20°C.

RefSeq: <u>NM 001033112.2</u>, <u>NP 001028284.1</u>

RefSeq Size: 1521 bp RefSeq ORF: 384 bp



 Locus ID:
 51247

 UniProt ID:
 Q9BPZ3

 Cytogenetics:
 5q31.2

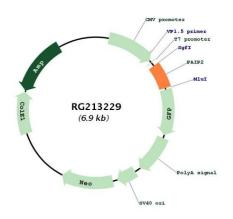
Gene Summary: Acts as a repressor in the regulation of translation initiation of poly(A)-containing mRNAs. Its

inhibitory activity on translation is mediated via its action on PABPC1. Displaces the

interaction of PABPC1 with poly(A) RNA and competes with PAIP1 for binding to PABPC1. Its association with PABPC1 results in disruption of the cytoplasmic poly(A) RNP structure

organization.[UniProtKB/Swiss-Prot Function]

Product images:



Circular map for RG213229