

Product datasheet for RG212743

GH2 (NM_022558) Human Tagged ORF Clone

Product data:

Product Type: Expression Plasmids

Product Name: GH2 (NM_022558) Human Tagged ORF Clone

Tag: TurboGFP

Symbol: GH2

Synonyms: GH-V; GHB2; GHL; GHV; hGH-V

Mammalian Cell

Selection:

Neomycin

Vector: pCMV6-AC-GFP (PS100010)

E. coli Selection: Ampicillin (100 ug/mL)

ORF Nucleotide >RG212743 representing NM_022558

Sequence: Red=Cloning site Blue=ORF Green=Tags(s)

TTTTGTAATACGACTCACTATAGGGCGGCCGGGAATTCGTCGACTGGATCCGGTACCGAGGAGATCTGCC

GCCGCGATCGCC

ACGCGTACGCGGCCGCTCGAG - GFP Tag - GTTTAA



OriGene Technologies, Inc. 9620 Medical Center Drive, Ste 200

CN: techsupport@origene.cn

Rockville, MD 20850, US Phone: +1-888-267-4436 https://www.origene.com techsupport@origene.com EU: info-de@origene.com



Protein Sequence: >RG212743 representing NM_022558

Red=Cloning site Green=Tags(s)

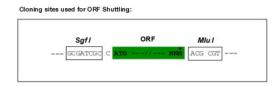
MAAGSRTSLLLAFGLLCLSWLQEGSAFPTIPLSRLFDNAMLRARRLYQLAYDTYQEFEEAYILKEQKYSF LQNPQTSLCFSESIPTPSNRVKTQQKSNLELLRISLLLIQSWLEPVQLLRSVFANSLVYGASDSNVYRHL KDLEEGIQTLIGWKMAAPGLGRSSISPTASLTQNRTTMTHCSRTTGCSTASGRTWTRSRHSCASCSAALW RAAVASSCPGGIPVTPPQCLSWSWKVLLQCPPALS

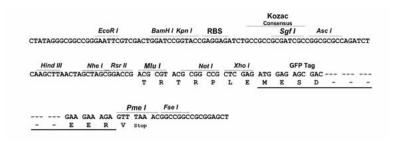
TRTRPLE - GFP Tag - V

Restriction Sites:

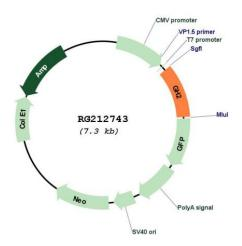
Sgfl-Mlul

Cloning Scheme:





Plasmid Map:



ACCN: NM_022558

ORF Size: 735 bp

GH2 (NM_022558) Human Tagged ORF Clone - RG212743

OTI Disclaimer: The molecular sequence of this clone aligns with the gene accession number as a point of

reference only. However, individual transcript sequences of the same gene can differ through naturally occurring variations (e.g. polymorphisms), each with its own valid existence. This clone is substantially in agreement with the reference, but a complete review of all prevailing

variants is recommended prior to use. More info

OTI Annotation: This clone was engineered to express the complete ORF with an expression tag. Expression

varies depending on the nature of the gene.

Components: The ORF clone is ion-exchange column purified and shipped in a 2D barcoded Matrix tube

containing 10ug of transfection-ready, dried plasmid DNA (reconstitute with 100 ul of water).

Reconstitution Method: 1. Centrifuge at 5,000xg for 5min.

2. Carefully open the tube and add 100ul of sterile water to dissolve the DNA.

3. Close the tube and incubate for 10 minutes at room temperature.

4. Briefly vortex the tube and then do a quick spin (less than 5000xg) to concentrate the liquid

at the bottom.

5. Store the suspended plasmid at -20°C. The DNA is stable for at least one year from date of

shipping when stored at -20°C.

RefSeq: <u>NM 022558.4</u>

RefSeq Size: 917 bp
RefSeq ORF: 738 bp
Locus ID: 2689
UniProt ID: P01242

Cytogenetics: 17q23.3

Protein Families: Druggable Genome, Secreted Protein

Protein Pathways: Cytokine-cytokine receptor interaction, Jak-STAT signaling pathway, Neuroactive ligand-

receptor interaction

Gene Summary: The protein encoded by this gene is a member of the somatotropin/prolactin family of

hormones which play an important role in growth control. The gene, along with four other related genes, is located at the growth hormone locus on chromosome 17 where they are interspersed in the same transcriptional orientation; an arrangement which is thought to have evolved by a series of gene duplications. The five genes share a remarkably high degree of sequence identity. Alternative splicing generates additional isoforms of each of the five growth hormones, leading to further diversity and potential for specialization. As in the case of its pituitary counterpart, growth hormone 1, the predominant isoform of this particular family member shows similar somatogenic activity, with reduced lactogenic activity.

Mutations in this gene lead to placental growth hormone/lactogen deficiency. [provided by

RefSeq, Jul 2008]