

# **Product datasheet for RG212727**

## H2AZ2 (NM 201516) Human Tagged ORF Clone

**Product data:** 

**Product Type:** Expression Plasmids

**Product Name:** H2AZ2 (NM\_201516) Human Tagged ORF Clone

Tag: TurboGFP

Symbol: H2AZ2

Synonyms: H2A.Z-2; H2AFV; H2AV

Mammalian Cell Neomycin

Selection:

**Vector:** pCMV6-AC-GFP (PS100010)

E. coli Selection: Ampicillin (100 ug/mL)

ORF Nucleotide >RG212727 representing NM\_201516

Sequence: Red=Cloning site Blue=ORF Green=Tags(s)

TTTTGTAATACGACTCACTATAGGGCGGCCGGGAATTCGTCGACTGGATCCGGTACCGAGGAGATCTGCC

GCCGCGATCGCC

ATGGCTGGAGGCAAAGCTGGAAAGGACAGTGGGAAGGCCAAGGCTAAGGCAGTATCTCGCTCACAGAGAGCTGGGCTACAGTTTCCTGTGGGCCGCATCCACAGACACTTGAAGACTCGCACCACAAGCCATGGAAGGGT

GGGTGCCACTGCCGTGTACAGTGCTGCGATTCTGGAGTACCTCACTGCAGAGGTG

ACGCGTACGCGGCCGCTCGAG - GFP Tag - GTTTAA

**Protein Sequence:** >RG212727 representing NM\_201516

Red=Cloning site Green=Tags(s)

MAGGKAGKDSGKAKAKAVSRSQRAGLQFPVGRIHRHLKTRTTSHGRVGATAAVYSAAILEYLTAEV

TRTRPLE - GFP Tag - V

Restriction Sites: Sgfl-Mlul



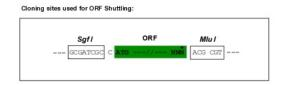
**OriGene Technologies, Inc.** 9620 Medical Center Drive, Ste 200

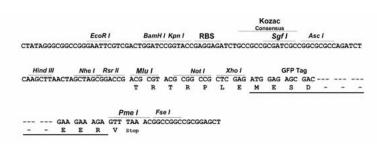
CN: techsupport@origene.cn

Rockville, MD 20850, US Phone: +1-888-267-4436 https://www.origene.com techsupport@origene.com EU: info-de@origene.com

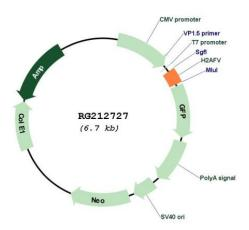


## **Cloning Scheme:**





#### Plasmid Map:



**ACCN:** NM\_201516

ORF Size: 198 bp



### H2AZ2 (NM\_201516) Human Tagged ORF Clone - RG212727

**OTI Disclaimer:** The molecular sequence of this clone aligns with the gene accession number as a point of

reference only. However, individual transcript sequences of the same gene can differ through naturally occurring variations (e.g. polymorphisms), each with its own valid existence. This clone is substantially in agreement with the reference, but a complete review of all prevailing

variants is recommended prior to use. More info

**OTI Annotation:** This clone was engineered to express the complete ORF with an expression tag. Expression

varies depending on the nature of the gene.

**Components:** The ORF clone is ion-exchange column purified and shipped in a 2D barcoded Matrix tube

containing 10ug of transfection-ready, dried plasmid DNA (reconstitute with 100 ul of water).

**Reconstitution Method:** 1. Centrifuge at 5,000xg for 5min.

2. Carefully open the tube and add 100ul of sterile water to dissolve the DNA.

3. Close the tube and incubate for 10 minutes at room temperature.

4. Briefly vortex the tube and then do a quick spin (less than 5000xg) to concentrate the liquid

at the bottom.

5. Store the suspended plasmid at -20°C. The DNA is stable for at least one year from date of

shipping when stored at -20°C.

RefSeq: <u>NM 201516.2</u>, <u>NP 958924.1</u>

 RefSeq Size:
 1299 bp

 RefSeq ORF:
 201 bp

 Locus ID:
 94239

 UniProt ID:
 Q71UI9

Cytogenetics:

**Protein Families:** Druggable Genome

**Protein Pathways:** Systemic lupus erythematosus

7p13

**Gene Summary:** Histones are basic nuclear proteins that are responsible for the nucleosome structure of the

chromosomal fiber in eukaryotes. Nucleosomes consist of approximately 146 bp of DNA wrapped around a histone octamer composed of pairs of each of the four core histones (H2A, H2B, H3, and H4). The chromatin fiber is further compacted through the interaction of a linker histone, H1, with the DNA between the nucleosomes to form higher order chromatin structures. This gene encodes a replication-independent histone that is a member of the histone H2A family. Several transcript variants encoding different isoforms, have been

identified for this gene. [provided by RefSeq, Oct 2015]