

# **Product datasheet for RG212156**

# PTPN20B (PTPN20) (NM 015605) Human Tagged ORF Clone

## **Product data:**

**Product Type:** Expression Plasmids

Product Name: PTPN20B (PTPN20) (NM\_015605) Human Tagged ORF Clone

Tag: TurboGFP Symbol: PTPN20

**Synonyms:** bA42B19.1; bA142I17.1; CT126; PTPN20A; PTPN20B

Mammalian Cell

Selection:

Neomycin

Vector: pCMV6-AC-GFP (PS100010)

E. coli Selection: Ampicillin (100 ug/mL)

ORF Nucleotide >RG212156 representing NM\_015605

Sequence: Red=Cloning site Blue=ORF Green=Tags(s)

TTTTGTAATACGACTCACTATAGGGCGGCCGGGAATTCGTCGACTGGATCCGGTACCGAGGAGATCTGCC

GCCGCGATCGCC

CATGGTTCAAACGAAGGAGCAGTATCACTTTTGTTACGATATTGTGCT

ACGCGTACGCGGCCGCTCGAG - GFP Tag - GTTTAA



**OriGene Technologies, Inc.** 9620 Medical Center Drive, Ste 200

CN: techsupport@origene.cn

Rockville, MD 20850, US Phone: +1-888-267-4436 https://www.origene.com techsupport@origene.com EU: info-de@origene.com



**Protein Sequence:** >RG212156 representing NM\_015605

Red=Cloning site Green=Tags(s)


MSSPRDFRAEPVNDYEGNDSEAEDLNFRETLPSSSQENTPRSKVFENKVNSEKVKLSLRNFPHNDYEDVF EEPSESGSDPSMWTARGPFRRDRWSSEDEEAAGPSQALSPLLSDTRKIVSEGELDQLAQIRPLIFNFHEQ TAIKDCLKILEEKTAAYDIMQEFMALELKNLPGEFNSGNQPSNREKNRYRDILPFQHHGYSGPNERTTFW HGSNEGAVSLLLRYCA

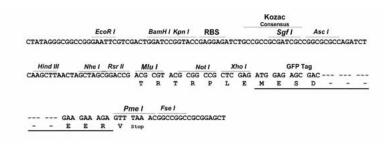
TRTRPLE - GFP Tag - V

**Restriction Sites:** 

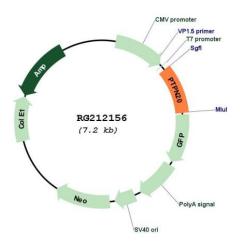
Sgfl-Mlul

**Cloning Scheme:** 





#### Plasmid Map:



**ACCN:** NM\_015605

ORF Size: 678 bp



### PTPN20B (PTPN20) (NM\_015605) Human Tagged ORF Clone - RG212156

**OTI Disclaimer:** The molecular sequence of this clone aligns with the gene accession number as a point of

reference only. However, individual transcript sequences of the same gene can differ through naturally occurring variations (e.g. polymorphisms), each with its own valid existence. This clone is substantially in agreement with the reference, but a complete review of all prevailing

variants is recommended prior to use. More info

**OTI Annotation:** This clone was engineered to express the complete ORF with an expression tag. Expression

varies depending on the nature of the gene.

**Components:** The ORF clone is ion-exchange column purified and shipped in a 2D barcoded Matrix tube

containing 10ug of transfection-ready, dried plasmid DNA (reconstitute with 100 ul of water).

**Reconstitution Method:** 1. Centrifuge at 5,000xg for 5min.

2. Carefully open the tube and add 100ul of sterile water to dissolve the DNA.

3. Close the tube and incubate for 10 minutes at room temperature.

4. Briefly vortex the tube and then do a quick spin (less than 5000xg) to concentrate the liquid

at the bottom.

5. Store the suspended plasmid at -20°C. The DNA is stable for at least one year from date of

shipping when stored at -20°C.

**RefSeq:** <u>NM 015605.6</u>

RefSeq Size:2494 bpRefSeq ORF:681 bpLocus ID:26095

UniProt ID: Q4JDL3

Cytogenetics: 10q11.22

**Protein Families:** Druggable Genome, Phosphatase

**Gene Summary:** The product of this gene belongs to the family of classical tyrosine-specific protein tyrosine

phosphatases. Many protein tyrosine phosphatases have been shown to regulate

fundamental cellular processes. The encoded protein appears to be targeted to sites of actin polymerization. A pseudogene of this gene has been defined on chromosome 10. Alternative

splicing results in multiple transcript variants. [provided by RefSeq, Apr 2014]