

Product datasheet for RG212121

OriGene Technologies, Inc.

9620 Medical Center Drive, Ste 200 Rockville, MD 20850, US Phone: +1-888-267-4436 https://www.origene.com techsupport@origene.com EU: info-de@origene.com CN: techsupport@origene.cn

WBP5 (TCEAL9) (NM_001006612) Human Tagged ORF Clone

Product data:

Product Type: Expression Plasmids

Product Name: WBP5 (TCEAL9) (NM_001006612) Human Tagged ORF Clone

Tag: TurboGFP Symbol: TCEAL9

Synonyms: WBP5; WEX6

Mammalian Cell Neomycin

Selection:

Vector:

pCMV6-AC-GFP (PS100010)

E. coli Selection: Ampicillin (100 ug/mL)

ORF Nucleotide >RG212121 representing NM_001006612 Sequence: Red=Cloning site Blue=ORF Green=Tags(s)

TTTTGTAATACGACTCACTATAGGGCGGCCGGGAATTCGTCGACTGGATCCGGTACCGAGGAGATCTGCC

GCCGCGATCGCC

TTAATCGAAACCATCCTTACCCCTATTTAATG

ACGCGTACGCGGCCGCTCGAG - GFP Tag - GTTTAA

Protein Sequence: >RG212121 representing NM_001006612

Red=Cloning site Green=Tags(s)

MKSCQKMEGKPENESEPKHEEEPKPEEKPEEEEKLEEEAKAKGTFRERLIQSLQEFKEDIHNRHLSNEDM

FREVDEIDEIRRVRNKLIVMRWKVNRNHPYPYLM

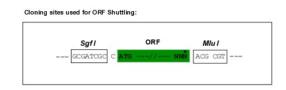
TRTRPLE - GFP Tag - V

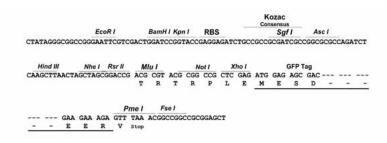
Restriction Sites: Sgfl-Mlul



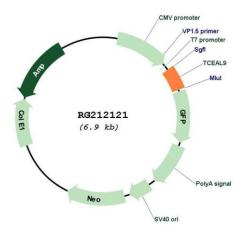


Cloning Scheme:





Plasmid Map:



ACCN: NM_001006612

ORF Size: 312 bp

OTI Disclaimer: The molecular sequence of this clone aligns with the gene accession number as a point of

reference only. However, individual transcript sequences of the same gene can differ through naturally occurring variations (e.g. polymorphisms), each with its own valid existence. This clone is substantially in agreement with the reference, but a complete review of all prevailing

variants is recommended prior to use. More info



WBP5 (TCEAL9) (NM_001006612) Human Tagged ORF Clone - RG212121

OTI Annotation: This clone was engineered to express the complete ORF with an expression tag. Expression

varies depending on the nature of the gene.

Components: The ORF clone is ion-exchange column purified and shipped in a 2D barcoded Matrix tube

containing 10ug of transfection-ready, dried plasmid DNA (reconstitute with 100 ul of water).

Reconstitution Method: 1. Centrifuge at 5,000xg for 5min.

2. Carefully open the tube and add 100ul of sterile water to dissolve the DNA.

3. Close the tube and incubate for 10 minutes at room temperature.

4. Briefly vortex the tube and then do a quick spin (less than 5000xg) to concentrate the liquid

at the bottom.

5. Store the suspended plasmid at -20°C. The DNA is stable for at least one year from date of

shipping when stored at -20°C.

RefSeq: <u>NM 001006612.2</u>

RefSeq Size: 1099 bp
RefSeq ORF: 315 bp
Locus ID: 51186
UniProt ID: Q9UHQ7
Cytogenetics: Xq22.2

Gene Summary: The globular WW domain is composed of 38 to 40 semiconserved amino acids shared by

proteins of diverse functions including structural, regulatory, and signaling proteins. The

domain is involved in mediating protein-protein interactions through the binding of

polyproline ligands. This gene encodes a WW domain binding protein. This gene also encodes a domain with similarity to the transcription elongation factor A, SII-related family. Alternative splicing results in multiple transcript variants encoding a single isoform. [provided by RefSeq,

Jul 2008]